Electrical Solutions Guide

Issue 10 | Your complete guide to electrical and energy management in the home









Contents


04 Match your style

- 08 Saturn™ Horizon10 Saturn™
- 12 Saturn™ Zen
- 14 PDL Iconic[®]
- 16 PDL Iconic[®] Styl
- 18 PDL Iconic[®] Essence
- 20 Metal Plate Series
- 22 Modena 800 Series™
- **24** 600 Series™
- 27 USB Charging



28

Energy efficiency



33 Safety & protection 36

It's home, just smarter



42 Planning for your home



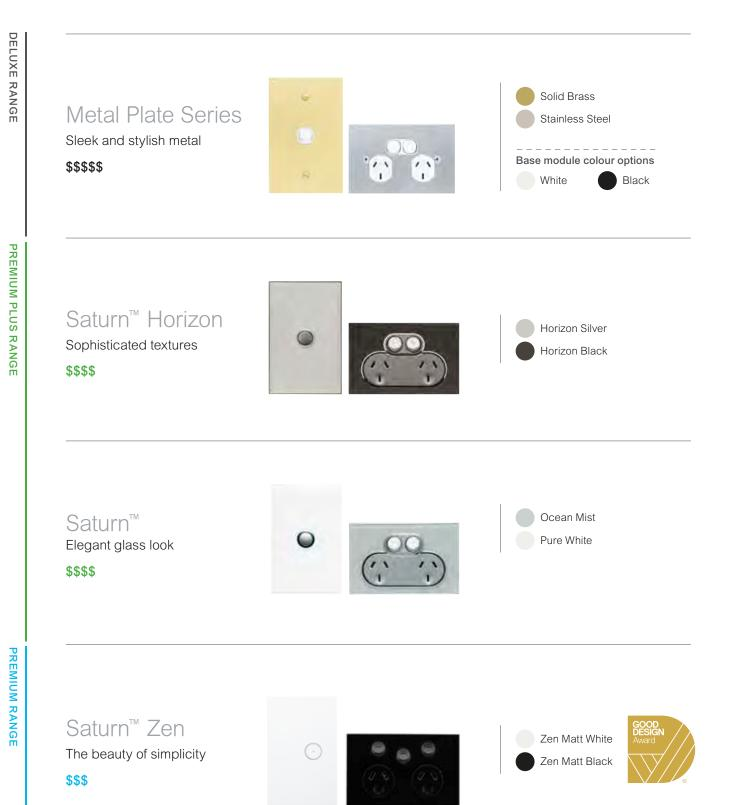


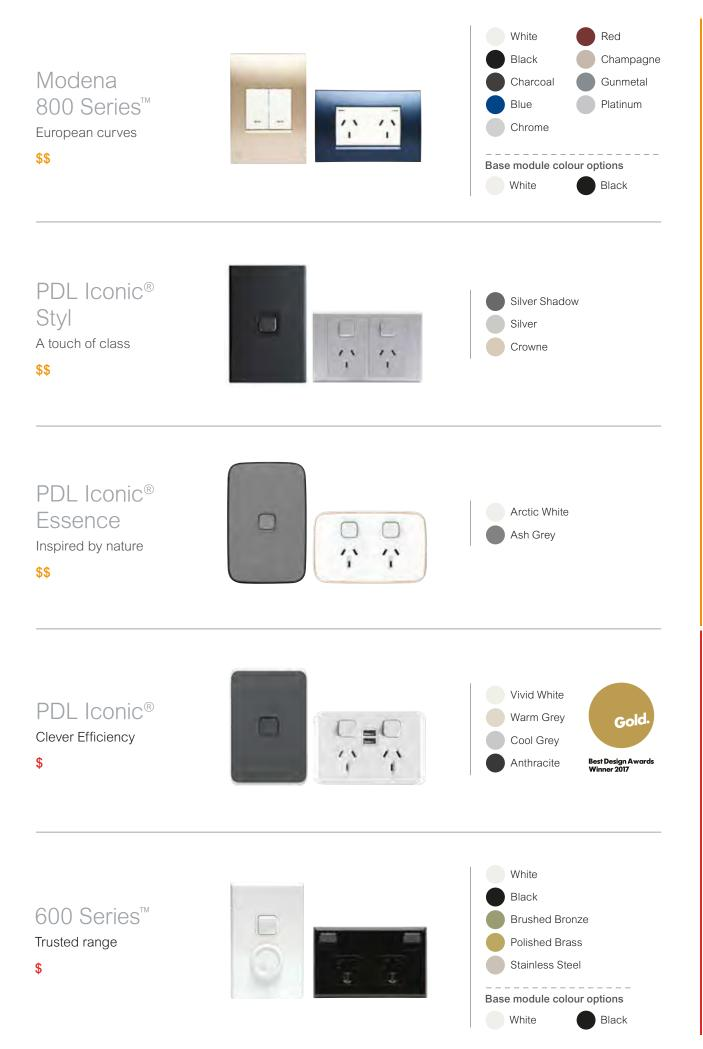
04 Match your style






Electrical product selection







Saturn[™] Horizon Sophisticated Textures



Wall colour: Resene Alcatraz paint*



Product colour: Horizon Silver

Marth

Product colour: Horizon Black



Saturn[™] Horizon

Available in: Horizon Silver (HS) Horizon Black (HB)

Add your selected colour to the catalogue number, e.g. 4062PB-HB.





4061PBL Push button switch 1 gang, LED

4062PBL Push button switch, 2 gang, LED, Horizontal mech orientation



4062PBL

Push button switch, 2 gang, LED



4063PBL Push button switch, 3 gang, LED



Architrave switches

4061AL

Architrave switch plate, 1 gang

4062AL Architrave switch plate, 2 gang



Cooker switch

4061/45 or 4061D32 Single, or double pole push button cooker switch



Blank plate 4060VX Blank plate

Push button switches 4062VH 4061VH Push button switch, Push button switch, 1 gang, less mech 2 gang, less mech



4063VH Push button switch. 3 gang, less mech



4064VH

Push button switch,

4 gang, less mech

4065PBL Push button switch, 5 gang, less mech



4066PBL Push button switch, 6 gang, less mech



4036VH Vertical/horizontal 6 gang grid & plate assembly



4034VH Vertical/horizontal 4 gang grid & plate assembly



4025USB Double switched socket with USB charger



Fan controller 4061VF3CSF Fan speed controller, 3 speed + OFF



Dimmers 4062E450UDN Dimmer, universal, rotary control, separately switched, 2 gang grid switch & dimmer assembly



Communication wall plates

4031VH Vertical/horizontal 1 gang grid & plate assembly





4033VH Vertical/horizontal 3 gang grid & plate assembly



4032VH Vertical/horizontal 2 gang grid & plate assembly



Switched sockets

4015 Power outlet, 1 gang



4025 Power outlet, 2 gang



4061VH &

required

4061E2PUDM-TR

Universal push button

dimmer, integrally switched push button (ISPB). No switch



4025X Power outlet, 2 gang. Extra switch



4025H2 Power outlet (2 x double)

^{Saturn™} Elegant glass look


Optional cool blue LED switch indicators.



Wall colour: Resene Sooth



Product colour: Ocean Mist Product colour: Pure White



Saturn™

Both available in: Ocean Mist (OM) Pure White (PW)

Add your selected colour to the catalogue number, e.g. 4062PB-OM.



LED push button switches

4061PBI Push button switch, 1 gang, LED



4062PBL Push button switch, 2 gang, LED, Horizontal mech

orientation

00



4062PBI

0

0

· 1771

4061VH &

required

4061E2PUDM-TR

Universal push button dimmer, integrally switched push button (ISPB). No switch

4063PBI Push button switch, 2 gang, LED Push button switch, 3 gang, LED

 \odot

0



4061AI



Architrave switches 4062AL Architrave switch Architrave switch plate, 1 gang plate, 2 gang



Cooker switch 4061/45 or 4061D32

Single, or double pole push button cooker switch



4060VX

Blank plate



Push button switches

4061VH Push button switch, 1 gang, less mech

0

0

Dimmers

4062E450UDN

Dimmer, universal. rotary control, separately switched,

2 gang grid switch & dimmer assembly





4063VH Push button switch, 3 gang, less mech

4031VH

Vertical/horizontal

1 gang grid & plate assembly



0

4065PBL Push button switch, 5 gang, less mech



00

0

4033VH Vertical/horizontal 3 gang grid & plate assembly



4066PBL Push button switch, 6 gang, less mech



4034VH Vertical/horizontal 4 gang grid & plate assembly





Fan controller

Fan speed controller,

4061VF3CSF

3 speed + OFF

Switched sockets

4015 Power outlet, 1 gang



4015L Power outlet, round earth, 1 gang, to suit lighting



4025 Power outlet, 2 gang



4032VH

Vertical/horizontal

2 gang grid & plate assembly

Communication wall plates

4025X Power outlet, 2 gang, extra switch



4025XA Power outlet, 2 gang. Removable extra switch



4025USB Double switched socket with USB charger



Saturn \$\$\$\$



Saturn[™] Zen The beauty of simplicity

		Resene Chapta and Verse paint*
ant de la contraction de la co		Product colour: Zen Matt Black
sted Blue p	\odot	Product colour: Zen Matt White
Home tip		
Home tip Acting as both a charger and a shelf, a Saturn Zen smart shelf is perfect by your bed for easy access to your electronic devices, even while they are charging.		

Saturn™ Zen

Available in: Zen Matt White (ZW) Zen Matt Black (ZB)

Add your selected colour to the catalogue number, e.g. 4062PB-ZB.



Push button switches with mech

Push button switches less mech

Z4061PBL Push button switch, 1 gang, LED



Push button switch, 2 gang, LED

Z4062PBL

74025

Power outlet, 2 gang

in

Z4031VH

assembly

Vertical/horizontal

1 gang grid & plate

Grid and cover switch plate (less mech), 2 gang

Z4063PBL Push button switch, 3 gang, LED





Architrave switches

Z4061AL Architrave switch plate 1 gang



Z4062AL Architrave Switch Plate, 2 gang





Z4066PBL Grid and cover switch plate (less mech), 6 gang



Grid and cover switch plate (less mech), 1 gang

Z4061PBL

Switched sockets 74015 Power outlet, 1 gang

Z4025XA Power outlet, 2 gang with removable 10A switch

15

Z4063PBL

Grid and cover switch plate (less mech), 3 gang



Smart shelf

Z4064PBL

Grid and cover switch plate (less mech), 4 gang

(

74025 Z4025HS Double socket with smart shelf



Grid and cover switch plate (less mech), 5 gang

Z4065PBL

USB smart shelf

Z4032VH + Z4032HS + 2 x 30USBCM Horizontal 2 gang smart shelf



Z4025USBC Double socket with USB charger

Wall/switch plates



Z4025H2 Power outlet, 4 gang (2 x double)



Fan controller

Z4061VF3CSF Fan speed controller, 3 speed

Z4033VH

assembly

Vertical/horizontal

3 gang grid & plate



Dimmer









Cooker switch

Single pole, 45A, push button, cooker switch

Z4061/45

Z4033VH Vertical/horizontal 6 gang grid & plate assembly



Z4025HS

Horizontal self

*Background shades shown are indicative of Resene paint colours. For more information see page 26 for Resene colour tips Products on this page are representative of the range, not all products are shown, and are subject to change at any time.

Z4032VH

assembly

Vertical/horizontal

2 gang grid & plate

Match your style | PDL Iconic®



PDL Iconic® Clever Efficiency

Where style meets clever efficiency.

With Bluetooth connectivity and easily changeable skin designs, the lconic range is irresistibly futureproof.

Optional warm white LED indicator for switches.



Product colour: Warm Grey

roduct colour: Anthracite

Make living easy

Add pictogram icons to your PDL Iconic® switches to easily identify what each switch turns on.

Wall colour: Resene Duck Egg Blue paint*

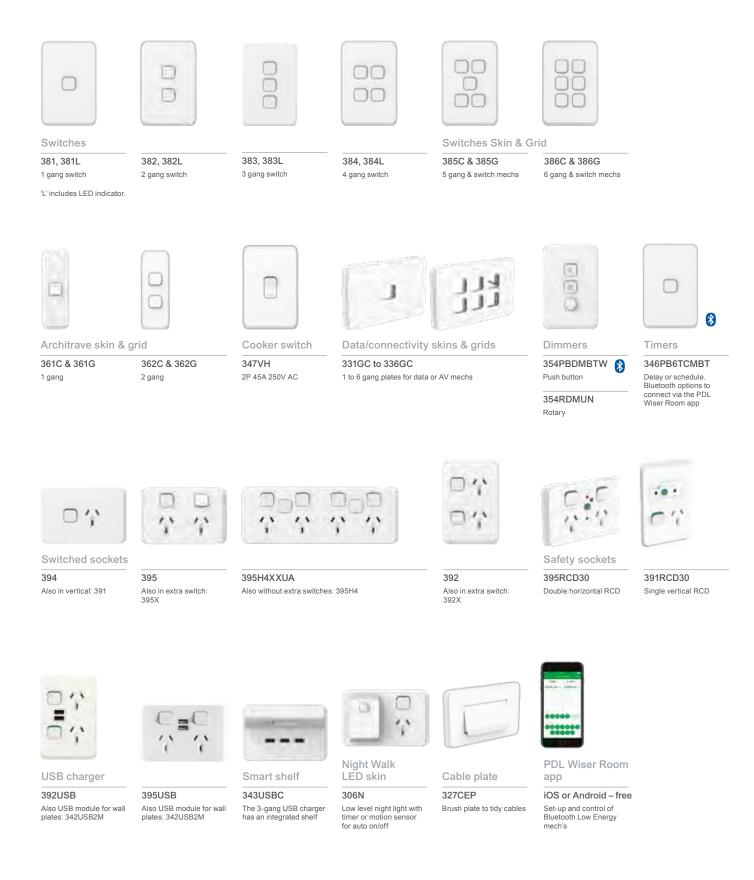
Wall colour: Resene White Pointer paint*

Product colour: Vivid White	Ρ
Product colour: Cool Grey	P



PDL Iconic®


Featuring a range of contemporary coloured skins in: Vivid White (VW) Warm Grey (WG) Cool Grey (CY) Anthracite (AN) to suit many décor's, PDL Iconic is future ready with innovative design features and smart technology. Add your selected colour to the catalogue number, e.g. 381-WG.



\$



Optional white LED indicator for switches.



Product colour: Silver Shadow

000

Product colour: Crowne



Product colour:



PDL Iconic® Styl

The Styl range is for those looking to achieve a modern and stylish interior design. It is available in three metallic shades and has a sharp, sophisticated appearance designed to suit any urban interior.

PDL lconic® Styl also includes a comprehensive range of components: data/connectivity, rotary and push button dimmers, timers, and USB charging outlets. Bluetooth connectivity via the PDL Wiser Room app is also available using the Iconic BLE dimmers, timers, and switches.

(SV)

Available in:	Silver Shadow (SH)	Crowne (CE)	Silver
---------------	--------------------	-------------	--------

Add your selected colour to the catalogue number, e.g. S385C-CE.







Switch skins

S381C Switch skin, 1 gang

Switch skin, 2 gang

S382C



S384C Switch skin, 4 gang







S385C Switch skin, 5 gang

S386C Switch skin, 6 gang





Switched socket skins S394C Single





S395XC Double with extra switch. Ability to replace extra switch with USB charge



S395H4XXC Power outlet, 4 gang (2 x double)



Vall colour: Resene Nevada paint*

PDL Iconic[®] Essence Inspired by nature

The new PDL Iconic[®] Essence range coming in 2019, look out for updates on **pdl.co.nz/iconic** for the range details. This new release forms a new part of the PDL Iconic family.

Irresistibly stylish

Now, you can change the look of your electrical accessories as easily as you can change your wall colour!

The innovative and future-proof lconic platform gives you the ultimate flexibility and peace of mind so you can safely update your switches and sockets as and when you redecorate your home.

PDL Iconic skins are the next generation socket or switch cover.



Fitting over Iconic grids with protective flaps, the skins can be easily and safely changed by the homeowner, anytime you are looking to alter the look, or upgrade your finish. Not just for aesthetics, Iconic skins also come in a shelf module for USB charging, as well as a Night walk sensor light plug-in skin to suit twin socket outlet grid.







Power outlets are available with USB chargers**

Night Walk skin fits a standard PDL Iconic double power outlet grid**

The 3-gang USB charger has an integrated shelf for tablets and mobile phones**



Bluetooth Low Energy (BLE) connectivity

Simple configuration and control for lights, dimmers, or timers via the Wiser Room App on your phone or tablet.

24-hour timers, and 24-hour, 7 day scheduling time clocks program power to turn on at a time during the week and another on weekends e.g. for your heated towel rail in winter.



Switches, dimmers, and timers connect or pair pointto-point. There is no need for a router or hub or any special wiring. Connect with the PDL Wiser Home app on your smart phone or tablet to setup or control these devices, or simply press the button on the switch to activate.

*Background shades shown are indicative of Resene paint colours. For more information see page 26 for Resene colour tips.

**USB chargers are available across PDL Iconic, PDL Iconic Styl, and PDL Iconic Essence. The Night Walk, and Smart Shelf are only available in Iconic.

Match your style | Metal Plate Series

1111111111111

ale that the line of

Product base module: White





Metal Plate Series Sleek & stylish metal

Wall colour: Resene Triple Sisal paint*



Product base module: Black

Metal Plate Series

Available in: Stainless Steel (BSL) Solid Brass (BBSL) Product base module colour: White (WE) Black (BK)

Add your selected colour to the catalogue number, e.g. BSL32VA-BK or BBSL32VA-WE.



'BSL' style stainless steel Wall switches -complete units

BSL31VA 1 gang switch, 1-way/2-way. Complete with one 30M switch



2 gang switch,

Complete with two 30M switches

1-way/2-way.



BSL33VA 3 gang switch, 1-way/2-way. Complete with three 30M switches





B31A

1 gang, 2-way

x D 1.6mm

L 89mm x W 35mm

Architrave switches

Architrave switch plate,



B32A

Architrave switch plate,

L 109mm x W 35mm

2 gang, 2-way

x D 1.6mm



B33A

Architrave switch plate, 3 gang, 2-way L 139mm x W 35mm x D 1.6mm





BBSL34VH

assembly

Vertical/horizontal,

4 gang grid & plate



BBSL35VH

assembly

Vertical/horizontal,

5 gang grid & plate

BBSL36VH

Vertical/horizontal, 6 gang grid & plate assembly



'BBSL' style polished brass Switch plates less mechanism

BBSL31VA Vertical/horizontal, 1 gang grid & plate assembly



BBSL33VA Vertical/horizontal, 3 gang grid & plate assembly





'BSL' style stainless steel Dimmers

BSL32VH - rotary with 32ELEDM dimmer & 30USM switch



Data/connectivity wall plates

BSL32VH - with 30M data & audio outlets



Switched sockets

BSL15A Single switched socket outlet



BSL15XA Single switched socket & extra removable SW



Twin switched socket outlets

BSL25A Twin switched socket outlet Cut out: 77mm L x 57mm W



BSL25XA

Twin switched socket & extra removable. Cut out: 112.5mm L x 73.5mm W



*Background shades shown are indicative of Resene paint colours. For more information see page 26 for Resene colour tips Products on this page are representative of the range, not all products are shown, and are subject to change at any time.



Modena 800 Series™ Contemporary Style

Wall colour: Resene Meridian paint



Modena 800 Series™ product colours:					
Champagne		Chrom	e		
White	Black		Red Blue		
Platinum			Bitt		
Gunmetal			Charcoal		

Modena 800 Series™

The modular design of Modena allows for over 200 configurations of switch and socket modules into a wall plate. Illustrated here are a selection of what can done, with the flexibility to customise to suit functional requirements and décors.

Available in 9 colours/finishes – illustrated below. Product base module colour: 💮 White (WH) 🔹 🔴 Black (BK)





881V

Single switch



Vertical switches: 1 to 4 in a plate



882V

Double switch



825F

Fan controller



Dimmers

Rotary dimmer

854



854PB Push button dimmer







894 Single socket

Socket outlets

895 Double socket





Composite build Quad socket Integrally switched Communication wall plates

6

Composite build Data/connectivity

800PS-CM

Chrome



Plastic surrounds

800PS-PT

Platinum





800PS-CH Champagne

CH

800PS-GM Gunmetal



800PS-RD Red



800PS-WH White

800PS-BK Black



*Background shades shown are indicative of Resene paint colours. For more information see page 26 for Resene colour tips. Products on this page are representative of the range, not all products are shown, and are subject to change at any time.



600 Series™ Trusted range



600 Series[™]

Metal cover plates available in:	Brushed Bronze (MBBZ)	Polished Brass (MPB)	Stainless Steel (MS	SS)
Add your selected colour to the	catalogue number, e.g. 682-BK	. Product base module colo	our: White (WH)	Black (BK)











Switches: 1 to 6 in a plate 681 682

2 gang

683 3 gang

661VH Architrave switch plate, 1 gang

662VH Architrave switch plate, 2 gang

Cooker switch 647

Cooker switch



1 gang



Grid & cover plates for switches, data, TV, audio, & communications modules

650BVH Blank plate 681VH Single



683VH

654PB

692X

Push button

Triple





PCU 651 Permanent connection unit



Weatherproof switches IP56: 1 to 4 in a plate 681VWP



Single



695X

Double horizontal with

removable extra switch

Push button switches: 1 to 6 in a plate

681VH & 681MT16 Push button switch, 1 gang



Fan controller

3 speed fan controller

625C3

Dimmers

654

Rotary

Switched socket outlets 691 692 Double vertical



MBBZ

Metal cover plates MSS Stainless steel



MPB Brushed bronze Polished brass



Double vertical with removable extra switch



694 Single horizontal

692USB

Vertical



695 Double horizontal



USB charging



\$

*Background shades shown are indicative of Resene paint colours. For more information see page 26 for Resene colour tips. Products on this page are representative of the range, not all products are shown, and are subject to change at any time.

Voice control

Let your home know what you want it to do

When you walk in the door, tell your home you have arrived, and have your lights automatically turn on, your blinds open, and even your music turn on; all hands free.

Use voice recognition when you are cooking, through not touching light switches or remotes to turn things on or off, simply tell your voice controller. The technology is here now, and makes your home more comfortable, healthier, and smarter.

PDL by Schneider Electric lighting and home control systems C-Bus, Push, and NERO can all be connected simply and easily with Amazon, Google, or Apple voice controllers.



Resene SmartTouch™

Turn your wall into a light switch with the innovative Resene SmartTouch.

Combining a smart coating with a smart controller you can activate lighting using multi-touch commands. The smart coating is covered by a normal top coat, or even wallpaper.

No more stumbling in the dark, or reaching for that awkwardly positioned light switch, you can simply double tap the closest part of the wall to switch the lighting.





Resene colour tips

Love a particular colour or style of a switch but not sure which paint colours might suit?

Or have a colour palette in mind for your home, and want some advice on what switches might work with it?

Resene have provided advice on complementary wall colours for our switch ranges.

For more information visit our website: pdl.co.nz



Saturn Ocean mist

Complementary

- Resene Eighth Black White
- Resene Double Alabaster
- Resene Seachange
- Resene Explorer
- Resene Soothe
 Resene Eskimo

Touches of colour

- Resene Cut Glass
- Resene Alabaster
- Resene Half Alabaster
- Resene Seachange

Similar to: Resene Cut Glass

i

Nice & neutral

- Resene Saltpan
- Resene Quarter Alabaster
- Resene White
- Resene Carefree

Colour lover

- Resene Eskimo
- Resene Half Black White
- Resene Eighth Black White
 - Resene Quarter Gravel

26

USB charging

Convenience and style



USB charging with double sockets



Innovative smart shelf for phones or tablets



Double USB and socket outlets



 Modular design, to fit many different wall plates

Match your style

- Reduce clutter
- Save space

Our USB mechanisms use standard wiring, so you can easily replace a standard electrical socket with a USB*

Pop-up power outlets

Say goodbye to messy cords and no access to power

Great for kitchen benchtops, our convenient pop-up power outlets flush, compact design, allows powerpoints to be hidden when not in use.

- · Incorporates a twin auto-switched socket outlet
- Safe power around the home and office
- Perfect for kitchens, pantries, offices, and workshops



WHITE



STAINLESS STEEL



BLACK

28 Energy efficiency

103

08 09 10 11

-



Creating an efficient home

Save money, add convenience, and create a healthier home. Here are four key ways to make that happen:

- 1. Plan at the design stage
- 2. Monitor your energy consumption
- 3. Be notified of issues or changes
- 4. Set as much as you can to turn on/off automatically
- Healthy home
 Warmer home
 Savings and convenience

A truly efficient home is one that suits your lifestyle. There are simple devices that perform smart functions for all levels of budget.

Make it happen with these top tips

- 1. LED Lighting cuts energy use compared to standard lighting
- Motion controlled lighting automatically turn lighting on and off
- 3. Shut down devices when not needed
 - **a.** All-off button when you leave**b.** Timers on towel rails & fans
- 4. Heat your water to the right temperature
- 5. Schedule your key needs
 - a. Garden irrigation
 - b. Night-time security lighting

- 6. Dim your lights for ambience
- 7. Monitor your energy consumption



LED lighting

Efficient

Almost all of the energy LED lights use is converted into light, compared to traditional light sources which consume a lot of energy by producing heat. The high efficiency of LED lights can reduce running costs by up to 70%.

Long-life

Another superior feature of LEDs is their extremely long lifespan. PDL's range offers downlights designed to last 30,000 to 50,000 hours – think of the savings in both cost and time from not needing to change blown lamps on a regular basis.

Reliability

LED downlights provide the ideal energy efficient lighting solution for any home, but not all LED lights are created equal.

PDL by Schneider Electric's LED lights come with built-in dimming drivers, and are designed and tested to be compatible with our popular dimmer modules, for smooth dimming performance. Soft glow diffusers reduce glare and maximise output, and for your safety they are also IC-4 rated, which means they can be safely covered or in contact with fixed building and insulation materials. Available in warm white, cool white, white and brushed chrome trims.



Colour changing LED lighting

Efficient LED lighting with cutting edge technology allowing easy installer adjustable colour selection. Cool white, warm white, or daylight options to customise the area you are lighting.



Energy tip:

LED Downlights

Perfect for general illumination. 9W, 950 lumens, warm white or 9W, 700 lumens, cool white colour output.

LED Flood Lights

Stylish & modern, robust, IP65, 10W, 20W, 50W, and 20W sensor option (pictured).

LED Bulkheads

Slim profile, IP54, Wall or Ceiling mount, 20W.

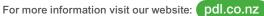




Savings examples

All savings are estimates only and are based on an electricity tariff rate of 22c per kilowatt hour. Actual energy and cost savings will depend on individual usage patterns and local conditions.





to keep their usage under control.

Transform your standard light switch to be auto sensing. Set and forget – put timers on heated towel rails and fans



Timer switches

Using a timer to turn the towel rail on for two hours per day reduces the consumption rate from having it running continuously.

↑ Light dimmers

Using a dimmer for just 50% of the time to reduce illumination to half brightness can save you money.

↑ Indoor sensors

An indoor sensor turns your lights on only when required. Even when triggered throughout the night, you can save by not having them on continuously.

↑ Sunset switches

Sunset switches control lighting at dusk and automatically adjust to daylight saving and gradual seasonal changes.



Potential savings \$106 PER YEAR



Potential savings \$53 PER YEAR



Potential savings \$204 PER YEAR



Potential savings \$48 PER YEAR



A truly smart efficient home is one that can be programmed to suit your lifestyle, but also understands that the environment changes.

Electric vehicle charging

With EVlink you can charge your vehicle fast, more reliably, and with greater safety than with a domestic socket-outlet.

Charge x3 faster with a 7.4kW EVlink

Designed for indoor or outdoor use, they are robust, and are provided with a key-lock for the ability to lock-off for security purposes.

EVlink car chargers come in a range of sizes, 3.7kW, 7.4kW, 11kW, and 22kW. Energy Management with load shedding and deferred charging.

Charge x10 faster with a 22kW EVlink

Smart wall box with cloud connection, RFID reader, and adjustable maximum charging current.

Easy to use one touch stop/start

Time scheduling and control

Have an eco-friendly home that reduces energy use and saves money.

Time scheduling functions let you plan functions, then control systems like C-Bus (Wiser) or Push will take care of the rest. They keep an eye on who is at home, time of day, light level and temperature.

Put the power back in your hands



PDL Iconic BLE

Pair to your dimmer, switch, or timer using Bluetooth Low Energy (BLE).

Auto lighting

The new Iconic BLE dimmer includes a built-in timer. So you can easily dim your lights from your smart phone, and you can set them to turn on or off automatically.



Energy tip

Efficiency can also be convenient. Auto-sensing lights can come on when your hands are full and save energy.

33 Safety & protection

Safety products range

Three unique aspects everyone must consider:

Peace of mind People protection Equipment protection Refer to colours below to see where they can benefit your home and family.



Wet areas





Waterproof switches

Night walk light Fits to a standard PDL Iconic double socket





Outdoor ranges Weather protected



Shuttered sockets Safety barrier for toddlers



Safety sockets RCD - protection against electrocution*



In and outdoor sensors Stairway, hallway, path and driveway safety at night



Switchboards Stylish and safe containment of your distribution and protection devices



Circuit protection

A complete range of distribution and protection devices





Does your home have the best **protection** from fire?

Arc Fault Detection Devices – a new level of defence against electrical fires in the home.

Your home should be a safe haven for you and your loved ones. Technology advances now mean there is a better way to protect your home and family from electrical fire danger, with PDL by Schneider Electric's arc fault detection device.



What is an Arc Fault Detection Device (AFDD)?

What does it do?

Our arc fault detection device monitors and protects circuits to lower the electrical fire risk.

Unlike anti-fire systems (smoke detectors, extinguishers) acting after the fire begins, arc fault detectors are designed to trip (like a circuit breaker) before cables or sockets experiencing arcing ignite, reducing the risk of fires caused by an electrical fault.

PDL by Schneider Electric AFDDs also work as a miniature circuit breaker (MCB) so it offers dual functionality, which means it can be used in place of an MCB in your home's switchboard.

Why do I need them for my home?

No other residential circuit protection device, such as circuit breakers or residual current devices can currently detect arc faults.

Arc fault protection has been mandatory in other countries for over 10 years. Adding a PDL arc fault detection device to your home's circuit protection, will offer the best available defence from electrical fires caused by arc faults.

The devices can be added to protect the circuits which are most at risk, such as living areas and bedrooms. They are an ideal addition for homes with older wiring, and rental properties.

Ask your electrician about installing PDL arc fault detection devices in your home, or visit our website for more information.



Smoke alarms Hard wired and wireless interconnectable



Surge protection can be installed to protect vour valuable electronic equipment. Hard

your valuable electronic equipment. Hard wired smoke alarms can be interconnected for extra protection.

For more information visit our website: pdl.co.nz/safety



Making your home smarter is about making it better suited to your family's needs

36 It's home, just smarter

Air conditioning

Pool & spa

Audio visual equipment

Curtains and blinds

and heating

പ്പ

Security

Energy

monitoring

Irrigation

Access control

JC Multi-room audio

Lighting

Surveillance

Ceiling sweep fans



Shutters

Make your home a Smart Home

Automating your home with smart home technology can be as simple as installing a single motion sensor, dimmer or timer. It could be as advanced as integrating multiple home technologies into an intelligent control system. With control via smart devices, the possibilities are endless.

Choose the level and scale of automation to best suit your lifestyle.

It's easier than you think!

Levels of Smart

Choose what you want to control in your home. Whether it's individual control, or a fully integrated system, there's something to suit your lifestyle and budget.

Save money

Reduce your energy consumption by smart control of lighting and appliances.

Create a healthy home

Automate heating and cooling to react to changes in the environment, or simply put your bathroom fan on a run-on timer to remove moisture then turn off automatically.

Convenience & control

Control remotely via an app, link your security cameras, and set the home up for when you are away.

What is a smart home?

A smart home makes life simpler – even when no one is home.

It can be as simple as integrating a light with a motion sensor, installing dimmers or connecting your towel rail to a timer, or as advanced as integrating multiple home technologies to be controlled by your smart device.

Options to suit your lifestyle

Having a smart home doesn't need to be expensive or extensive. With a range of scalable options, PDL by Schneider Electric makes smart living accessible to everyone.

Retrofit systems bring smart home technology to your renovation project using standard wiring. Our latest innovations with Bluetooth Low Energy devices provide connectivity of switches or timers from your smart phone for in-room or multi-room control. If you are planning a new build, then future-proofing continues to be easier with advancements in home control systems like C-Bus and Push making it more intuitive and fully scalable to suit your needs.

Basic

• Simple devices • Standard wiring



Get smarter • Simple systems • Renovating



- Fully connected Customise

Leave a light on +

Don't invite the uninvited. Set your home up while you are away to make it look like you are home. Set a schedule or scene for when you are out or away.

Living smarter



Simplify your life + - -

Countless remote controls and apps for your appliances and systems? Manage everything with a single app, and make different systems work together.

Stay in touch with your home

Control remotely via an app, link your security cameras, and set the home up for when you are away. Switch between Home, Away, and Vacation modes at the touch of a button.

Think comfort +

Warm up or cool down your house for your arrival home. At the same time, save on heating and cooling while your are away.

Save on your energy bills

Check your real-time power, receive alerts on energy consumption, and make changes based on simple information.

Smart home solutions

PDL Iconic[®] Bluetooth Low Energy

Dip your toes into the water of smart home technology with the PDL Iconic[®] Bluetooth Low Energy (BLE) mechanisms.

If you just want to be able dim your lights from your phone, or schedule your towel rail to go on and off for a few hours a day, then PDL Iconic[®] is for you.

Switches, dimmers, and timers connect or pair pointto-point. There is no need for a router or hub or any special wiring. Connect with the PDL Wiser Home app on your smart phone or tablet to set-up or control these devices, or simply press the button on the switch to activate.

Installation Tip:

For in-room control PDL Iconic with BLE can make things smarter easily and affordably. Plus using the timer functionality you can have your lights or appliances set to operate automatically.



C-Bus home control

Integrate your electrical, multi-media and telecommunications technologies into one single user-friendly solution.

C-Bus Home Control provides seamless control of music, home theatre, lighting, air conditioning, sprinkler systems, curtains and shutters, and security systems.

With home control you can enjoy 24/7 connectivity, comfort and convenience – even when you are away from home.

To discuss a customised home automation solution designed with your needs in mind, contact us or a Schneider Electric C-Bus Approved Installer.

With C-Bus Home Control using the Wiser2 App you can use your smart phone or tablet to monitor that all is well at home. You can even enhance your sense of safety by remote video monitoring of your home via your smart phone or office PC.

Red and

Smart room controller:

The C-Bus eDLT has 16 functions in one wall plate.

Installation Tip:

C-Bus is best for new builds or large scale renovations.



Connect with Voice Control

Push by Schneider Electric

The most intuitive, affordable and scalable control system available on the market today.

Push creates a seamless, connected home. With one simple control, you can operate virtually any device, system or appliance.

Push can:

- Create harmony by streamlining multiple AV devices
- Simplify lighting on one device
- Activate your security system
- Automate blinds, climate control
- Energy management control

Installation Tip:

Push provides flexibility for small renovation projects or large new homes. Push works in-home only, but can be set up for remote operation using Wiser.





Make the smart home easy

Find out what smart home might suit you by taking the quiz on **pdl.co.nz/smarthome** or visit **pdl.co.nz** for more information.



42 Planning for your home

Selection guide

	Saturn™ Horizon	Saturn™	Saturn™ Zen	PDL Iconic®	PDL Iconic [®] Styl	PDL Iconic [®] Essence	Metal Plate Series	Modena 800 Series™	600 Series™
		:	SWITCHES						
One gang switch	\bigcirc	\bigcirc	\bigcirc	\bigcirc	\bigcirc	\bigcirc	\bigcirc	\bigcirc	\bigcirc
Two gang switch	\bigcirc	\bigcirc	\bigcirc	\bigcirc	\bigcirc	\bigcirc	\bigcirc	\bigcirc	\bigcirc
Three gang switch	\bigcirc	\bigcirc	\bigcirc	\bigcirc	\bigcirc	\bigcirc	\bigcirc	\bigcirc	\bigcirc
Four gang switch	\bigcirc	\bigcirc	\bigcirc	\bigcirc	\bigcirc	\bigcirc	\bigcirc	\bigcirc	\bigcirc
Five gang switch	\bigcirc	\bigcirc	\bigcirc	\bigcirc	\bigcirc	\bigcirc	\bigcirc	\bigcirc	\bigcirc
Six gang switch	\bigcirc	\bigcirc	\bigcirc	\bigcirc	\bigcirc	\bigcirc	\bigcirc	\bigcirc	\bigcirc
Two way switches	\bigcirc	\bigcirc	\bigcirc	\bigcirc	\bigcirc	\bigcirc	\bigcirc	\bigcirc	\bigcirc
Rotary dimmer	\bigcirc	\bigcirc	\bigcirc	\bigcirc	\bigcirc	\bigcirc	\bigcirc	\bigcirc	\bigcirc
Push button dimmer	0	\bigcirc	0	\bigcirc	\bigcirc	\bigcirc	\bigcirc	0	0
Fan speed controller	0	\bigcirc	0	\bigcirc	\bigcirc	\bigcirc	\bigcirc	0	0
Architrave single	\bigcirc	0	\bigcirc	\bigcirc			0		\bigcirc
Architrave double	\bigcirc	0	\bigcirc	\bigcirc			0		\bigcirc
Oven switch	\bigcirc	0	\bigcirc	\bigcirc	\bigcirc	\bigcirc	0	\bigcirc	\bigcirc
Rocker (toggle) switch				\bigcirc	\bigcirc	\bigcirc	\bigcirc	0	\bigcirc
Push button switch	0	\bigcirc	0	\bigcirc	\bigcirc	\bigcirc	\bigcirc	0	\bigcirc
			SOCKETS						
Single vertical socket				\bigcirc			\bigcirc	\bigcirc	\bigcirc
Double vertical socket				\bigcirc				\bigcirc	0
Single horizontal socket	\bigcirc	\bigcirc	\bigcirc	\bigcirc	\bigcirc	\bigcirc	\bigcirc	\bigcirc	\bigcirc
Double horizontal socket	\bigcirc	\bigcirc	\bigcirc	\bigcirc	\bigcirc	\bigcirc	\bigcirc	\bigcirc	\bigcirc
Double socket with USB	\bigcirc	\bigcirc	\bigcirc	\bigcirc	\bigcirc	\bigcirc			\bigcirc
Double socket with extra switch	\bigcirc	\bigcirc	\bigcirc	\bigcirc	\bigcirc	\bigcirc	\bigcirc		\bigcirc
Single socket with extra switch				\bigcirc	\bigcirc	\bigcirc	\bigcirc	\bigcirc	\bigcirc
Quad horizontal socket	\bigcirc	\bigcirc	\bigcirc	\bigcirc	\bigcirc	\bigcirc		\bigcirc	\bigcirc
Quad horizontal socket with two extra switches				\bigcirc					
Quad vertical socket									\bigcirc
Quad square socket								\bigcirc	
		CONNEC	TIVITY & CC	NTROL					
USB shelf horizontal			\bigcirc	0					
USB charger (1, 2, or 3 options)	\bigcirc	\bigcirc	\bigcirc	0	\bigcirc	\bigcirc	0	\bigcirc	\bigcirc
TV	\bigcirc	\bigcirc	\bigcirc	0	\bigcirc	\bigcirc	0	\bigcirc	\bigcirc
HDMI	\bigcirc	\bigcirc	\bigcirc	0	\bigcirc	\bigcirc	0	\bigcirc	\bigcirc
Data	\bigcirc	\bigcirc	\bigcirc	0	\bigcirc	\bigcirc	0	\bigcirc	\bigcirc
Audio (speaker)	\bigcirc	0	\bigcirc	\bigcirc	\bigcirc	\bigcirc	0	\bigcirc	\bigcirc
Timer				0	\bigcirc	\bigcirc		\bigcirc	\bigcirc
Plate mounted PIR sensor				0	\bigcirc	\bigcirc		\bigcirc	\bigcirc
Safety socket (RCD)				0				\bigcirc	\bigcirc
Surge protection								\bigcirc	\bigcirc
C-Bus compatible	\bigcirc	\bigcirc	\bigcirc					\bigcirc	
C-Bus eDLT (Dynamic Label Technology)	\bigcirc	0	\bigcirc						

This is a summary reference guide for common household items. Each range contains other product options and functionality. Where some functionality is not showing as available, there are potentially other products that can provide a similar solution. For example motion sensors, timers, and safety switches. Please talk to our team or an electrician for further information.



Our Auckland and Christchurch PDL Vision Studios showcase a wide range of stylish products and home automation solutions in a fully interactive environment.

Unable to come to the studio? Our home consultants offer a mobile service where they come to you for electrical planning advice.

Bookings are essential

0800 568 888

pdl.co.nz/showroom

Auckland

Level 2, Building 6, 64 Highbrook Drive Highbrook, Auckland, 2013

Christchurch Level 2, 4 Hazeldean Road

Addington, Christchurch 8024

Schneider Electric (NZ) Ltd.

Sign up to Envisage - our e-newsletter at pdl.co.nz

PO Box: 259370, Botany, Manukau 2163 Tel: +64 9 829 0490 | Fax: +64 9 829 0491 | Customer Care: 0800 652 999 | Email: sales@nz.schneider-electric.com

schneider-electric.co.nz | pdl.co.nz

PDL by Schneider Electric O PDLbySchneider

Schneider Electric products are available through electrical wholesalers New Zealand wide. © 2018 Schneider Electric. As standards, specifications and designs change from time to time, always ask for confirmation of the information given in this publication.





NVMPDLESG0918