ASCELLA CT

DAVISLIGHTING

Commercial Lighting / Batten

ASCELLA CT-ACW435CT

Features

Switchable colour temperature (3000K-4000K-6500K)
Slim and wide body models
PMMA opalised diffuser
Metal housing with durable power-coating
Knockouts for in-line mounting
Quick and easy installation

Applications

Hotels / Motels Offices Commercial interiors Showrooms, galleries Schools

Options

Microwave sensor (Motion + Daylight + ON/OFF) Emergency

Standards

Manufactured under ISO 9001:2015 to standards IEC/AS/NZS 60598.1 IEC/AS/NZS 60598.2.1 IEC/AS/NZS CISPR 15

Mounting Methods



Surface mounted















ASCELLA CT



Commercial Lighting / Batten

Specifications

Model	ACW435CT
Nominal Power (W)	35
Input Voltage	220 - 240 VAC 50 / 60 Hz
Luminous Flux (lm)	4225
Efficacy (lm/W)	126
CRI	> 80
Power Factor	0.90
CCT (K)	3000/4000/6500
LED Life L70B50 (hr)	30000
Ambient Temp. ta (°C)	35
Weight (kg)	1.80
IK Rating	00

Packaging Details

Model	ACW435CT
Product Carton Qty per box (pc)	1
Product Carton Dimension (mm)	1234 x 131 x 71

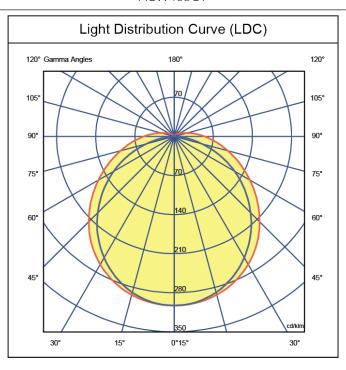




Commercial Lighting / Batten

Lighting Data

ACW435CT



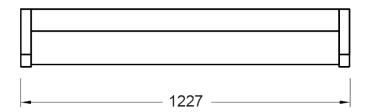
ASCELLA CT

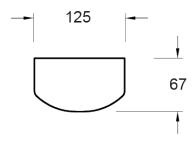


Commercial Lighting / Batten

Dimensions

ACW435CT









All photometric and electrical data published are of $\pm 10\%$ tolerance. Characteristics and specifications may change without notice. All electrical installations / connections should be carried out by a suitably qualified person. Application images are indicative only and may not contain actual Davis product. The information contained in this publication is typical and must not be interpreted as a guarantee of individual product performance.