

# Dialight LED Lighting Catalogue - APAC

for Industrial and Hazardous Areas









# Dialight



Cover and above photo: The crushing plant and benefication plant at Mineral Resources' Wodgina Minesite

# **About Dialight**

With over 40 years of industrial LED lighting experience and the largest installed base in the world, Dialight's extensive network of support staff, distributor and channel partners are ready to help you select among our wide range of products to identify a lighting solution that meets your specific needs.

### Reliant™

- LED lighting for light industrial applications
- 10 year warranty

# Vigilant®

- LED lighting for general industrial applications
- 10 year warranty

### **DuroSite®**

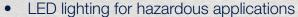
- LED lighting for general industrial applications
- 5 & 10 year warranty

### SafeSite®









5 & 10 year warranty





# **Table of Contents**

Reliant™ LED Lighting for Industrial Applications Reliant™ LED High Bay	12-13
Vigilant® LED Lighting for Industrial Applications  Vigilant® LED High Bay  Vigilant® LED Low Bay  Vigilant® LED High Bay - High Output  Vigilant® LED Single and Dual Floodlight  Vigilant® LED Linear  Vigilant® LED Area Light  Vigilant® LED Conveyor Light  Vigilant® LED Bulkhead	14-19 20-25 26-27 28-31 32-35 36-41 42-43 44-47
DuroSite® LED Lighting for Industrial Applications  DuroSite® LED Floodlight  DuroSite® LED Linear  DuroSite® LED Bulkhead/Shower Light	48-49 50-51 52-55
SafeSite® LED Lighting for Hazardous Applications  SafeSite® LED High Bay - High Efficiency SafeSite® LED Floodlight - IECEx/ATEX SafeSite® LED Floodlight SafeSite® LED Area Light SafeSite® LED GRP Linear SafeSite® LED Linear SafeSite® LED Stainless Steel Linear SafeSite® LED Bulkhead	56-57 58-59 60-61 62-65 66-69 70-71 72-73 74-77
StreetSense® LED Street Lighting StreetSense® LED Street Light StreetSense® LED Street Light - IECEx/ATEX	78-79 80-81
Obstruction LED Lighting Overview	82-83



# **Hazardous Area Ratings**

Fixed and portable fixtures for installation and use in hazardous areas.









### **Zones**

The zone defines the probability of hazardous material being present in an explosive concentration in the atmosphere.

Zone	Hazardous Material in Surrounding Atmosphere
Zone 0, 20	Area in which an explosive gas / dust mixture is continuously present or present for long periods
Zone 1, 21	Area in which an explosive gas / dust mixture is likely to occur for short periods in normal operation
Zone 2, 22	Area in which an explosive gas / dust mixture is present for a very short time due to an abnormal condition

### **Protection Types**

The protection types are used to denote the protection concept utilised in the devices.

Ex	Presence of Hazardous Material	Zones
Ex d	Flameproof (Explosion proof) Enclosure	1, 21, 2, 22
Ex e	Increased Safety	1, 21, 2, 22
Ex m	Encapsulation	1, 21, 2, 22
Ex n or N	Non incendive or/and normally no sparking circuits	2, 22

### **Temperature Ratings**

Certified equipment is tested for maximum temperature rating by approval agencies.

Equipment for Group II receives a temperature code indicating the maximum temperatures of the product.

	Temperature Rating
T1	450°C
T2	300°C
T3	200°C
T4	135°C
T5	100°C
T6	85°C

### **Groups (Gas & Dust)**

Equipment is tested for suitability in specified gas groups and dust groups. Gas groups IIA, IIB, IIC. Dust groups IIIA, IIIB, IIIC

Group	Hazardous Material in Surrounding Atmosphere
Group IIA	Propane group
Group IIB	Ethylene group
Group IIC	Hydrogen group
Group IIIA	Combustible flyings
Group IIIB	Non-conductive dust
Group IIIC	Conductive dust



# **Hazardous Locations Ratings**

Fixed and portable fixtures for installation and use in hazardous (classified) locations Class I, Divisions 1 and 2, Groups A, B, C, and D; Class II, Division 1, Groups E, F, and G; Class II, Division 2, Groups F and G; and Class III, Divisions 1 and 2, in accordance with the National Electrical Code, NFPA 70

### Classes

The classes define the general nature of hazardous material in the surrounding atmosphere.

Class	Hazardous Material in Surrounding Atmosphere
Class I	Hazardous because flammable gases or vapors are present in the air in quantities sufficient to produce explosive or ignitable mixtures
Class II	Hazardous because combustible or conductive dusts are present
Class III	Hazardous because ignitable fibers or flying's are present, but not likely to be in suspension in sufficient quantities to produce ignitable mixtures. Typical wood chips, cotton, flax and nylon. Group classifications are not applied to this class

### **Divisions**

The division defines the probability of hazardous material being present in an ignitable concentration in the surrounding atmosphere.

Division	Presence of Hazardous Material
Division 1	The substance referred to by class is present during normal conditions
Division 2	The substance referred to by class is present only in abnormal conditions, such as a container failure or system breakdown

### **Groups**

The group defines the hazardous material in the surrounding atmosphere.

Group	Hazardous Material in Surrounding Atmosphere
Group A	Acetylene
Group B	Hydrogen, fuel and combustible process gases containing more than 30% hydrogen by volume or gases of equivalent hazard such as butadiene, ethylene, oxide, propylene oxide and acrolein
Group C	Carbon monoxide, ether, hydrogen sulfide, morphline, cyclopropane, ethyl and ethylene or gases of equivalent hazard
Group D	Gasoline, acetone, ammonia, benzene, butane, cyclopropane, ethanol, hexane, methanol, methane, vinyl chloride, natural gas, naphtha, propane or gases of equivalent hazard
Group E	Combustible metal dusts, including aluminum, magnesium and their commercial alloys or other combustible dusts whose particle size, abrasiveness and conductivity present similar hazards in connection with electrical equipment
Group F	Carbonaceous dusts, carbon black, coal black, charcoal, coal or coke dusts that have more than 8% total entrapped volatiles or dusts that have been sesitized by other material so they present an explosion hazard
Group G	Flour dust, grain dust, flour, starch, sugar, wood, plastic and chemicals

#### Reference

 $http://www.engineeringtoolbox.com/hazardous-areas-classification-d\_347.html$ 

# **Reliant™ LED Lighting Fixtures**

for Industrial Applications



### **LED High Bay**

Wattage Range: 71-232W
Lumen Output Range: 11,100-36,000
Lumens per Watt: up to 159
Input Voltage: 100-277 VAC
Mounting: Overhead
Mounting Height: Up to 12m

# **Vigilant® LED Lighting Fixtures**

for Industrial Applications



### **LED High Bay**

Wattage Range: 80-186W
Lumen Output Range: 10,500-26,000
Lumens per Watt: Up to 140

Input Voltage: 100-277 VAC, 120-250 VDC

Mounting: Overhead, Ceiling, Suspended

Mounting Height: Up to 12m



### **LED Low Bay**

Wattage:80WLumen Output:8,750Lumens per Watt:109

Input Voltage: 100-277 VAC, 120-250 VDC

Mounting: Overhead, Ceiling, Suspended, Wall

Mounting Height: Up to 7m



### **LED High Bay - High Output**

Wattage Range: 309-506W
Lumen Output Range: 45,000-72,000
Lumens per Watt: 139-149

Input Voltage: 120-277 VAC, 415 VAC

Mounting:SuspendedMounting Height:Up to 30m



### **LED Floodlight & Dual Floodlight**

Wattage Range: 190-385W Lumen Output Range: 27,000-56,000

Lumens per Watt: 135-147

**Input Voltage:** 100-277 VAC, 120-250 VDC

Mounting: Pole, Structure

Mounting Height: Up to 25m

DISCLAIMER. All product information provided is, to the best of Dialight's knowledge, accurate as of the date of publication. When ordering, refer to <a href="www.dialight.com">www.dialight.com</a> for current versions of: (a) relevant product documentation (including the relevant product data sheets); (b) Dialight terms and conditions of sale; and, (c) the relevant product warranty. To the extent that any contract is deemed formed between Dialight and the purchaser of Dialight products and/or an end-user, versions of documents available at <a href="www.dialight.com">www.dialight.com</a> as at the date of sale shall be the versions incorporated therein. In the event of any discrepancy between this document or information provided at <a href="www.dialight.com">www.dialight.com</a>, the latter shall prevail.

# Vigilant® LED Lighting Fixtures

for Industrial Applications



### LED Area Light

**Wattage Range:** 24-66W **Lumen Output Range:** 3,000-9,000 Lumens per Watt: Up to 143

100-277 VAC, 120-250 VDC **Input Voltage:** 

Mounting: Ceiling, Wall, Pole

**Mounting Height:** Up to 10m



### **LED Linear**

Wattage Range: 37-52W **Lumen Output Range:** 4,450-6,400 **Lumens per Watt:** Up to 123

**Input Voltage:** 100-277 VAC, 120-250 VDC

**Mounting:** Ceiling, Wall, Pole

**Mounting Height:** Up to 9m



### **LED Conveyor Light**

Wattage Range: 64W

**Lumen Output Range:** 6.700-7.500 **Lumens per Watt:** Up to 114

**Input Voltage:** 100-277 VAC, 120-250 VDC

Mounting: 34mm pole mount

**Mounting Height:** Up to 6m



### LED Bulkhead

22-48W Wattage Range: **Lumen Output Range:** 3,100-6,700 **Lumens per Watt:** Up to 149

**Input Voltage:** 100-277 VAC, 120-250 VDC, 230/240 VAC

Mounting: Pole mount **Mounting Height:** Up to 6m

# **DuroSite® LED Lighting Fixtures**

for Industrial Applications



### **LED Floodlight**

Wattage Range: 106-140W **Lumen Output Range:** 11.250-15.000

**Lumens per Watt:** 108-111

**Input Voltage:** 100-277 VAC Mounting: Wall, Pole **Mounting Height:** Up to 15m

DISCLAIMER. All product information provided is, to the best of Dialight's knowledge, accurate as of the date of publication. When ordering, refer to <a href="www.dialight.com">www.dialight.com</a> for current versions of: (a) relevant product documentation (including the relevant product data sheets); (b) Dialight terms and conditions of sale; and, (c) the relevant product warranty. To the extent that any contract is deemed formed between Dialight and the purchaser of Dialight products and/or an end-user, versions of documents available at <a href="www.dialight.com">www.dialight.com</a> as at the date of sale shall be the versions incorporated therein. In the event of any discrepancy between this document or information provided at <a href="www.dialight.com">www.dialight.com</a>, the latter shall prevail.

# **DuroSite® LED Lighting Fixtures**

### for Industrial Applications



### **LED Linear**

Wattage Range: 33-66W **Lumen Output Range:** 3,300-6,700 Lumens per Watt: 100-102 **Input Voltage:** 100-277 VAC Mounting: Overhead, Wall **Mounting Height:** Up to 6m



### **LED Bulkhead & Shower Light**

22-34W **Wattage Range: Lumen Output Range:** 1,150-2,125

**Lumens per Watt:** 55-66 (Standard)

**Input Voltage:** 100-277 VAC, 207-264 VAC or 24-48 VDC

Mounting: Wall, Pole, Stanchion

**Mounting Height:** Up to 6m

# SafeSite® LED Lighting Fixtures

for Hazardous Applications



### **LED High Bay - IECEX/ATEX**

Wattage Range: 88-212W **Lumen Output Range:** 9,650-23,500

**Lumens per Watt:** 110

**Input Voltage:** 100-277 VAC, 110-277 VAC Mounting: Pole, Overhead, Ceiling, Wall

**Mounting Height:** Up to 12m

Zone: Zone 1, 21 and Zone 2, 22



### **LED Floodlight - IECEX/ATEX**

144-212W Wattage Range: **Lumen Output Range:** 16,000-23,000

**Lumens per Watt:** 

Input Voltage: 100-277 VAC, 110-277 VAC Mounting: Pole, Overhead, Ceiling, Wall

**Mounting Height:** Up to 12m

Zone: Zone 1, 21 and Zone 2, 22



















DISCLAIMER. All product information provided is, to the best of Dialight's knowledge, accurate as of the date of publication. When ordering, refer to <a href="www.dialight.com">www.dialight.com</a> for current versions of: (a) relevant product data sheets); (b) Dialight terms and conditions of sale; and, (c) the relevant product warranty. To the extent that any contract is deemed formed between Dialight and the purchaser of Dialight products and/or an end-user, versions of documents available at <a href="www.dialight.com">www.dialight.com</a> as at the date of sale shall be the versions incorporated therein. In the event of any discrepancy between this document or information provided at <a href="www.dialight.com">www.dialight.com</a>, the latter shall prevail.

# SafeSite® LED Lighting Fixtures

### for Hazardous Applications



### **LED Floodlight**

**Wattage Range:** 135W

**Lumen Output Range:** 14,750-15,000

**Lumens per Watt:** 109, 111

**Input Voltage:** 100-277 VAC

Mounting: Pole, Wall

**Mounting Height:** Up to 15m



### **LED Area Light**

**Wattage Range:** 24-66W

**Lumen Output Range:** 3,000-9,000

**Lumens per Watt:** Up to 143 **Input Voltage:** 100-277 VAC, 120-250 VDC

Mounting: Ceiling, Wall, Pole

**Mounting Height:** Up to 10m

Zone 1, 21 and Zone 2, 22 Zone:



### **LED GRP Linear**

25-51W Wattage Range:

**Lumen Output Range:** 2,785-5,750 **Lumens per Watt:** Up to 123

**Input Voltage:** 100-277 VAC/120-250 VDC, 230/240 (Emergency)

Mounting: Ceiling, Wall, Pole



### **LED Linear**

Wattage Range: 33W, 66W **Lumen Output Range:** 3,300-6,700 **Lumens per Watt:** 100,102

**Input Voltage:** 100-277 VAC Mounting: Overhead, Wall

**Mounting Height:** Up to 6m







IEC IECEX EX





DISCLAIMER. All product information provided is, to the best of Dialight's knowledge, accurate as of the date of publication. When ordering, refer to <a href="www.dialight.com">www.dialight.com</a> for current versions of: (a) relevant product documentation (including the relevant product data sheets); (b) Dialight terms and conditions of sale; and, (c) the relevant product warranty. To the extent that any contract is deemed formed between Dialight and the purchaser of Dialight products and/or an end-user, versions of documents available at <a href="www.dialight.com">www.dialight.com</a> as at the date of sale shall be the versions incorporated therein. In the event of any discrepancy between this document or information provided at <a href="www.dialight.com">www.dialight.com</a>, the latter shall prevail. 9

# SafeSite® LED Lighting Fixtures

for Hazardous Applications



### LED Linear & LED Emergency Linear - Stainless Steel

Wattage Range: 34W, 67W Lumen Output Range: 2,600-5,100

Lumens per Watt: 81

Input Voltage: 110-250 VAC

230-240 VAC (Emergency)

Mounting: Overhead, Ceiling, Wall, Pole

Mounting Height: Up to 6m

**Zone:** Zone 1, 21 and Zone 2, 22



### LED Bulkhead & LED Emergency Bulkhead

Wattage Range: 22-34W
Lumen Output Range: 1,150-2,125

**Lumens per Watt:** 55-66 (Standard)

Input Voltage: 100-277 VAC, 24-48 VDC

207-264 VAC (Emergency)

Mounting: Overhead, Ceiling, Wall, Pole

Mounting Height: Up tp 6m

**Zone:** Zone 1, 21 and Zone 2, 22

# StreetSense® LED Street Light

for Industrial and Hazardous Area Applications



### StreetSense LED Street Light

Wattage Range: 65-252W

Lumen Output Range: 5,500-20,250

Lumens per Watt: 80-85

Input Voltage: 100-277 VAC



### StreetSense LED Street Light - IECEX/ATEX IEC IECEX (Ex

Wattage Range: 65-252W

Lumen Output Range: 5,500-20,250

Lumens per Watt: 80-85

Input Voltage: 100-277 VAC

Zone: Zone 2

DISCLAIMER. All product information provided is, to the best of Dialight's knowledge, accurate as of the date of publication. When ordering, refer to <a href="www.dialight.com">www.dialight.com</a> for current versions of: (a) relevant product documentation (including the relevant product data sheets); (b) Dialight terms and conditions of sale; and, (c) the relevant product warranty. To the extent that any contract is deemed formed between Dialight and the purchaser of Dialight products and/or an end-user, versions of documents available at <a href="www.dialight.com">www.dialight.com</a> as at the date of sale shall be the versions incorporated therein. In the event of any discrepancy between this document or information provided at <a href="www.dialight.com">www.dialight.com</a>, the latter shall prevail.

# **Obstruction LED Lighting Solutions**

### **ICAO**



### Vigilant LED Based ICAO Type A

High Intensity (White / Red) Strobe

Effective Intensity: White Day – 200,000 cd

White Twilight- 20,000 cd White or Red Night- 2,000 cd

Wattage: White day - 160W

White twilight - 30W White Night - 23W Red Night - 30W

Input Voltage: 208-277 VAC



### Vigilant LED Based ICAO Type A/Type B

Medium Intensity (White/Red) Strobe - Infrared (IR) available

**Effective Intensity:** White Day- 20,000 cd

White Night- 2,000 cd Red Night- 2,000 cd

Wattage: White Day- 36W (system = 75W)

White Day- 36W (system = 75W) White Night- 4W (system = 10W) Red Night- 12W (system = 25W)

Input Voltage: 120-240 VAC or +/- 48 VDC



### Vigilant LED Based ICAO Type B/Type C

Medium Intensity (Red) Beacon - Infrared (IR) available

Verified to meet CASA requirements under Manual of Standards Part 139 - Aerodromes

**Effective Intensity:** 2,000 cd

Wattage: 3.3W (16.7% duty circle)- standard

7.0W (16.7% dutý circle)- IR model

20 flashes per minute with 0.5 sec. on time

Input Voltage: 120-240 VAC or 24-48 VDC



### Vigilant LED Based ICAO Type B/Type E

Low Intensity (Red) RTO Side Light - Infrared (IR) available

**Effective Intensity:** 32.5 cd

Wattage Range: 1.5-9.0W

**Input Voltage:** 12-48 VDC, 120-240 VAC, 277 VAC



### Vigilant LED Based ICAO Type B/Type E

Low Intensity (Red) Side Light
Effective Intensity: 32.5 cd

Wattage Range: 13-24W

Input Voltage: 12-48 VDC, 120 VAC, 230 VAC

DISCLAIMER. All product information provided is, to the best of Dialight's knowledge, accurate as of the date of publication. When ordering, refer to <a href="www.dialight.com">www.dialight.com</a> for current versions of: (a) relevant product documentation (including the relevant product data sheets); (b) Dialight terms and conditions of sale; and, (c) the relevant product warranty. To the extent that any contract is deemed formed between Dialight and the purchaser of Dialight products and/or an end-user, versions of documents available at <a href="www.dialight.com">www.dialight.com</a> as at the date of sale shall be the versions incorporated therein. In the event of any discrepancy between this document or information provided at <a href="www.dialight.com">www.dialight.com</a>, the latter shall prevail.

www.dialight.com

CE

11

CE

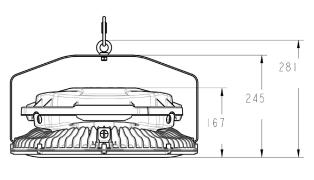
# Reliant™ LED High Bay

### **Technical Specification**



### **Certifications & Ratings**

- 10 year warranty
- CE
- RCM\*
- L70 rated for >100,000 hours @ 55°C
- L90 rated for >100,000 hours @ 25°C





Dimensions in mm

#### **Mechanical Information:**

Fixture weight: 9.3 kg Shipping weight: 12 kg

Box dimensions: 515 x 515 x 350mm

Mountina:

Mounting: 304 stainless steel mounting bracket

#### **Electrical Specifications:**

Operating voltage: 100-277 VAC 50/60Hz Operating temperature: -40°C to +55°C

Total system power

consumption: See ordering table

EMC: FN 55015 EN 55015 IEC 61000-3-3 IEC 61547 IEC 61000-4-2 IEC 61000-4-3 IEC 61000-4-8 IEC 61000-4-11

Transient protection: 6kV/3kA combination wave, as per

IEEE C62.41, line-line and line-ground IEC 61000-4-5

THD: IEC 55015 <20% @ 100-277 VAC

Harmonics: IEC 61000-3-2, Class C Power factor: >0.9 @ 100-277 VAC Flicker: IEC 61000-3-3

Dimming: DALI 1.0 and 2.0 5% 0-10 VDC

continuous dimming to 5% Wireless dimming via Dialight IntelliLED

controls to 5%

Cable entry:

(3) M20 1.8m cable & plug (Australia only)

Terminals: 5 position, 0.5-4 mm<sup>2</sup>

**Materials:** 

Housing: Polycarbonate (upper) Aluminium (lower)

Lens:

Acrylic Polycarbonate & glass options available

Hardware: 304 stainless steel Hook: 304 stainless steel Fixture finish: Superior dual coat finish - sealed polyester topcoat - epoxy primer

Gaskets:

Light engine: Santoprene **EPDM** Wiring box:

#### **Photometric Information:**

CRI:

CCT: 4000K (neutral white)

5000K (cool white)

All values typical unless otherwise stated (tolerance +/- 10%) \*Values based on preliminary data awaiting validation or certification.

WARNING - INSTALLATION & SECONDARY RETENTION. Use of any Dialight products without proper installation (including secondary retention / netting) and periodic inspections could cause severe injury or death. Dialight recommends that all installations should use secondary retention / netting (appropriate to the installation environment) where applicable. It is the exclusive responsibility of the contractor, installer and/or end-user to: (a) determine the suitability of the product for its intended application; and, (b) ensure that the product is safely installed (with secondary retention / netting where appropriate) and in compliance with all applicable laws and regulations. To the extent permissible under applicable laws, Dialight disclaims all liability for personal injury and/or other damage resulting from any dislodgment or other dislocation of its products.

# Reliant™ LED High Bay

# **Ordering Information**

### **Australia**

Part Number	Fixture Lumen	Wattage	lm/W	ССТ	Lens	Beam Distribution	Mounting
				DALI Models			
RRE-2MN2-ADH1-AGN	11,100	71	156	4000K (neutral white)	Acrylic	Medium	Hook, 1.8m cable & plug
RRE-2MN2-BDH1-AGN	14,000	91	154	4000K (neutral white)	Acrylic	Medium	Hook, 1.8m cable & plug
RRE-2MN2-CDH1-AGN	17,600	114	154	4000K (neutral white)	Acrylic	Medium	Hook, 1.8m cable & plug
RRE-2MN2-EDH1-AGN	23,800	159	150	4000K (neutral white)	Acrylic	Medium	Hook, 1.8m cable & plug
RRE-2MN2-GDH1-AGN	29,400	191	154	4000K (neutral white)	Acrylic	Medium	Hook, 1.8m cable & plug
RRE-2MN2-JDH1-AGN	35,300	232	152	4000K (neutral white)	Acrylic	Medium	Hook, 1.8m cable & plug

### **Asia**

Part Number	Fixture Lumen	Wattage	lm/W	CCT	Lens	Beam Distribution	Mounting
				DALI Models			
RRE-2MC2-ADHN-NGN	11,300	71	159	5000K (cool white)	Acrylic	Medium	Hook
RRE-2MC2-BDHN-NGN	14,300	91	157	5000K (cool white)	Acrylic	Medium	Hook
RRE-2MC2-CDHN-NGN	18,000	114	158	5000K (cool white)	Acrylic	Medium	Hook
RRE-2MC2-EDHN-NGN	24,300	159	153	5000K (cool white)	Acrylic	Medium	Hook
RRE-2MC2-GDHN-NGN	30,000	191	157	5000K (cool white)	Acrylic	Medium	Hook
RRE-2MC2-JDHN-NGN	36,000	232	155	5000K (cool white)	Acrylic	Medium	Hook

### **Australia & Asia Accessories**

Part Number	Description
HBXCAB48	1.2m long stainless steel safety rope (for use with safety bracket)
RR-WIRELESS-1	IntelliLED wireless controls - basic
RR-WS-OCC-212	Wattstopper FSP 212 (center mounted) occupancy and daylight harvesting sensor

# **Accessories**



**RR-WIRELESS-1** 



RR-WS-OCC-212

HBXCAB48

DISCLAIMER. All product information provided is, to the best of Dialight's knowledge, accurate as of the date of publication. When ordering, refer to <a href="www.dialight.com">www.dialight.com</a> for current versions of: (a) relevant product data sheets); (b) Dialight terms and conditions of sale; and, (c) the relevant product warranty. To the extent that any contract is deemed formed between Dialight and the purchaser of Dialight products and/or an end-user, versions of documents available at <a href="www.dialight.com">www.dialight.com</a> as at the date of sale shall be the versions incorporated therein. In the event of any discrepancy between this document or information provided at <a href="www.dialight.com">www.dialight.com</a>, the latter shall prevail.

All values typical unless otherwise stated (tolerance +/- 10%).
For additional controls options including occupancy sensor and IntelliLED wireless controls, contact a Dialight sales representative.

All values typical unless otherwise stated (tolerance +/- 10%). For additional controls options including occupancy sensor and IntelliLED wireless controls, contact a Dialight sales representative or see spec sheet.

# Vigilant® LED High Bay - CE

# **Technical Specifications**



Ratings and Certifications
• 10 year warranty
• L70 >150,000 hours @ 25°C ambient
• CE / ENEC / RCM / UL
• IP66
• IK05 (acrylic lens) / IK06 (glass lens) / IK10 (polycarbonate lens)
• D-Marking to EN60598 2-24
• 0-10 V dimming as standard

 $^*\!\text{All}$  features not available on every model. Please refer to product part number pages for model specifics.

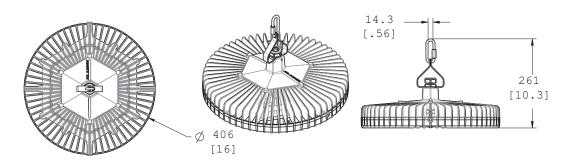
Mechanical Information					
Fixture weight:	10.1 kg (22 lb)				
Shipping weight:	12.6 kg (28 lb)				
Mounting:	Hook (supplied) or swivel bracket (sold separately)				
	Secondary retention option available				
Cabling:	1.8m H07RN-F power cord				

	Specifications		
Voltage options:	100-277 VAC, 120-250 VDC	Housing:	Copper-free aluminum
Operating temp:	-40°C to +65°C	Lens:	Tempered glass Polycarbonate (flat or dome)
Power factor:	>0.9		Acrylic (flat)
THD:	<20%	Finish:	Superior dual coat finish - Sealed polyester topcoat - Chemical-resistant epoxy primer
			80
Surge protection:	Protection devices capable of handling up to 6kV. Tested for 6kV/2 ohm combination wave, as per IEEE C62.41, line-line and line-ground		5000K (cool white)
odige protection.		CCT:	4000K (neutral white)
9,000			2700K (warm white)

	Comparison	
	Warranty	L70
Dialight LED High Bay	10yr	>150,000
Metal Halide	1	15,000
High Pressure Sodium	1	20,000

Lumens	Wattage	lm/W	Mounting Heights
25,250	186	135	12m
			<b>‡</b>
9,950	80	124	5m

### **Dimensions**



Dimension in mm [inches]

WARNING - INSTALLATION & SECONDARY RETENTION. Use of any Dialight products without proper installation (including secondary retention / netting) and periodic inspections could cause severe injury or death. Dialight recommends that all installations should use secondary retention / netting (appropriate to the installation environment) where applicable. It is the exclusive responsibility of the contractor, installer and/or end-user to: (a) determine the suitability of the product for its intended application; and, (b) ensure that the product is safely installed (with secondary retention / netting where appropriate) and in compliance with all applicable laws and regulations. To the extent permissible under applicable laws, Dialight disclaims all liability for personal injury and/or other damage resulting from any dislodgment or other dislocation of its products.

# Vigilant® LED High Bay - CE

### Australia Order Codes

Part Number	Fixture Lumens	Wattage	lm/W	Voltage	Colour Temperature (CCT) Beam Distribution		
CE - Slim Body - Glass Lens - HEE7							
HEE7MN2ANH-VZGN	11,000	81	138	100-277 VAC, 120-250 VDC	4000K (neutral white)	Medium	
HEE7MN2BNH-VZGN	13,750	102	115	100-277 VAC, 120-250 VDC	4000K (neutral white)	Medium	
HEE7MN2CNH-VZGN	18,000	129	154	100-277 VAC, 120-250 VDC	4000K (neutral white)	Medium	
HEE7MN2ENH-VZGN	26,200	186	154	100-277 VAC, 120-250 VDC	4000K (neutral white)	Medium	
HEE7MC2ANH-VZGN	11,000	81	138	100-277 VAC, 120-250 VDC	5000K (cool white)	Medium	
HEE7MC2BNH-VZGN	14,250	102	140	100-277 VAC, 120-250 VDC	5000K (cool white)	Medium	
HEE7MC2CNH-VZGN	19,500	129	151	100-277 VAC, 120-250 VDC	5000K (cool white)	Medium	
HEE7MC2ENH-VZGN	26,250	186	141	100-277 VAC, 120-250 VDC	5000K (cool white)	Medium	
		C	E - Slim B	ody - Acrylic Lens - HEE2			
HEE2MN2ANH-VZGN	10,500	81	131	100-277 VAC, 120-250 VDC	4000K (neutral white)	Medium	
HEE2MN2BNH-VZGN	13,250	102	130	100-277 VAC, 120-250 VDC 4000K (neutral white		Medium	
HEE2MN2CNH-VZGN	18,000	129	140	100-277 VAC, 120-250 VDC	4000K (neutral white)	Medium	
HEE2MN2ENH-VZGN	24,500	186	132	100-277 VAC, 120-250 VDC	4000K (neutral white)	Medium	
HEE2MC2ANH-VZGN	10,750	81	134	100-277 VAC, 120-250 VDC	5000K (cool white)	Medium	
HEE2MC2BNH-VZGN	13,750	102	134	100-277 VAC, 120-250 VDC	5000K (cool white)	Medium	
HEE2MC2CNH-VZGN	18,000	129	145	100-277 VAC, 120-250 VDC	5000K (cool white)	Medium	
HEE2MC2ENH-VZGN	24,500	186	133	100-277 VAC, 120-250 VDC	5000K (cool white)	Medium	
		С	E - Slim B	ody - Acrylic Lens - HEEL			
HEELMN2ANH-VZGN	9,950	81	124	100-277 VAC, 120-250 VDC	4000K (neutral white)	Medium	
HEELMN2BNH-VZGN	12,750	102	125	100-277 VAC, 120-250 VDC	4000K (neutral white)	Medium	
HEELMN2CNH-VZGN	17,500	129	136	100-277 VAC, 120-250 VDC	4000K (neutral white)	Medium	
HEELMN2ENH-VZGN	23,750	186	128	100-277 VAC, 120-250 VDC	4000K (neutral white)	Medium	
HEELMC2ANH-VZGN	10,250	81	128	100-277 VAC, 120-250 VDC	5000K (cool white)	Medium	
HEELMC2BNH-VZGN	13,250	102	130	100-277 VAC, 120-250 VDC	5000K (cool white)	Medium	
HEELMC2CNH-VZGN	18,000	129	140	100-277 VAC, 120-250 VDC	5000K (cool white)	Medium	
HEELMC2ENH-VZGN	24,500	186	132	100-277 VAC, 120-250 VDC	5000K (cool white)	Medium	

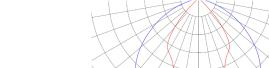
All values typical unless otherwise stated (tolerance +/- 10%).

For additional controls options including IntelliLED wireless controls, contact a Dialight sales representative for spec sheet.

Part numbers listed in **bold** are typically available in stock.

Please see made to order options page 19 for more models available.

# Medium



Oval

DISCLAIMER. All product information provided is, to the best of Dialight's knowledge, accurate as of the date of publication. When ordering, refer to <a href="www.dialight.com">www.dialight.com</a> for current versions of: (a) relevant product data sheets); (b) Dialight terms and conditions of sale; and, (c) the relevant product warranty. To the extent that any contract is deemed formed between Dialight and the purchaser of Dialight products and/or an end-user, versions of documents available at <a href="www.dialight.com">www.dialight.com</a> as at the date of sale shall be the versions incorporated therein. In the event of any discrepancy between this document or information provided at <a href="www.dialight.com">www.dialight.com</a>, the latter shall prevail.

**Beam Distribution** 

# Vigilant® LED High Bay - UL

# **Technical Specifications**



Ratings and Certifications
• 10 year warranty
• L70 >150,000 hours @ 25°C ambient
• UL 1598/A (wet locations)
• IP66/67
• NEMA 4X
• Up to 145 lm/W
0-10 V dimming as standard

 $^*\!\text{All}$  features not available on every model. Please refer to product part number pages for model specifics.

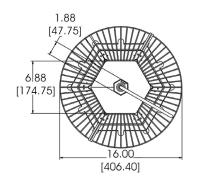
Mechanical Information				
Fixture weight:	20 lb (9.1 kg)			
Shipping weight:	26 lb (11.8 kg)			
	Hook or 3/4" NPT			
Mounting:	Secondary retention option available			
Cabling:	18 AWG STOOW			

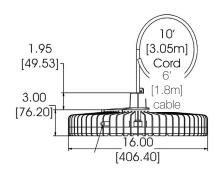
Specifications					
Voltage options:	100-277 VAC, 120-250 VDC	Housing:	Copper-free aluminum		
Operating temp:	-40°C to +65°C		Tempered glass		
Operating temp.	-40 0 10 +03 0	Lens:	Polycarbonate (flat or dome)		
Power factor:	>0.9		Acrylic (flat)		
THD:	<20%	Finish:	Superior dual coat finish - Sealed polyester topcoat - Chemical-resistant epoxy primer		
	Protection devices capable of	CRI:	80		
Surge protection:	handling up to 10kv. Tested for		5000K (cool white)		
		CCT:	4000K (neutral white)		
			2700K (warm white)		

	Comparison	
	Warranty	L70
Dialight LED High Bay	10yr	>150,000
Metal Halide	1	15,000
High Pressure Sodium	1	20,000

Lumens	Wattage	lm/W	Mounting Heights
25,250	186	135	12m
			<b>‡</b>
11,000	80	137	5m

### **Dimensions**





Dimension in inches [mm]

WARNING - INSTALLATION & SECONDARY RETENTION. Use of any Dialight products without proper installation (including secondary retention / netting) and periodic inspections could cause severe injury or death. Dialight recommends that all installations should use secondary retention / netting (appropriate to the installation environment) where applicable. It is the exclusive responsibility of the contractor, installer and/or end-user to: (a) determine the suitability of the product for its intended application; and, (b) ensure that the product is safely installed (with secondary retention / netting where appropriate) and in compliance with all applicable laws and regulations. To the extent permissible under applicable laws, Dialight disclaims all liability for personal injury and/or other damage resulting from any dislodgment or other dislocation of its products.

# Vigilant® LED High Bay - UL

# **Asia Order Codes**

Part Number	Legacy Part Number	Fixture Lumens	Wattage	lm/W	Voltage	Colour Temperature (CCT)	Lens	Beam Distribution
UL - 3/4" NPT Models - Neutral White								
HEU7MN2ANN-WNGN	HEGMN4DN-SNG	11,000	80	138	100 - 277 VAC	Neutral White 4000K	Clear Tempered Glass	Medium
HEU7MN2BNN-WNGN	HEGMN4GN-SNG	13,750	102	135	100 - 277 VAC	Neutral White 4000K	Clear Tempered Glass	Medium
HEU7MN2CNN-WNGN	HEGMN4KN-SNG	18,750	129	145	100 - 277 VAC	Neutral White 4000K	Clear Tempered Glass	Medium
HEU7MN2ENN-WNGN	HEGMN4PN-SNG	25,250	186	136	100 - 277 VAC	Neutral White 4000K	Clear Tempered Glass	Medium
			UL - 3/	4" NPT	Models - Cool Wi	nite		
HEU7MC2ANN-WNGN	HEGMC4DN-SNG	11,250	80	141	100 - 277 VAC	Cool White 5000K	Clear Tempered Glass	Medium
HEU7MC2BNN-WNGN	HEGMC4GN-SNG	14,250	102	140	100 - 277 VAC	Cool White 5000K	Clear Tempered Glass	Medium
HEU7MC2CNN-WNGN	HEGMC4KN-SNG	19,500	129	151	100 - 277 VAC	Cool White 5000K	Clear Tempered Glass	Medium
HEU7MC2ENN-WNGN	HEGMC4PN-SNG	26,250	186	141	100 - 277 VAC	Cool White 5000K	Clear Tempered Glass	Medium
			UL - 3/4	" NPT M	lodels - Neutral V	Vhite		
HEU2MN2ANN-WNGN	HE1MN4DN-SNG	10,500	80	131	100 - 277 VAC	Neutral White 4000K	Clear Acrylic	Medium
HEU2MN2BNN-WNGN	HE1MN4GN-SNG	13,250	102	130	100 - 277 VAC	Neutral White 4000K	Clear Acrylic	Medium
HEU2MN2CNN-WNGN	HE1MN4KN-SNG	18,000	129	140	100 - 277 VAC	Neutral White 4000K	Clear Acrylic	Medium
HEU2MN2ENN-WNGN	HE1MN4PN-SNG	24,500	186	132	100 - 277 VAC	Neutral White 4000K	Clear Acrylic	Medium
			UL - 3/	4" NPT	Models - Cool Wi	nite		
HEU2MC2ANN-WNGN	HE1MC4DN-SNG	10,750	80	134	100 - 277 VAC	Cool White 5000K	Clear Acrylic	Medium
HEU2MC2BNN-WNGN	HE1MC4GN-SNG	13,750	102	135	100 - 277 VAC	Cool White 5000K	Clear Acrylic	Medium
HEU2MC2CNN-WNGN	HE1MC4KN-SNG	18,750	129	145	100 - 277 VAC	Cool White 5000K	Clear Acrylic	Medium
HEU2MC2ENN-WNGN	HE1MC4PN-SNG	25,250	186	145	100 - 277 VAC	Cool White 5000K	Clear Acrylic	Medium

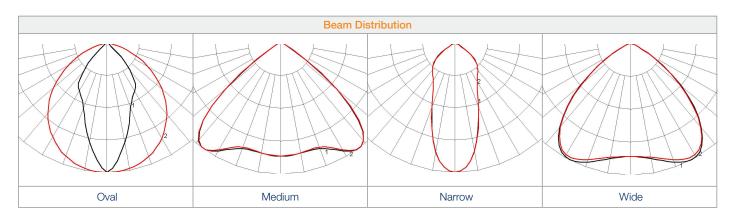
All values typical unless otherwise stated (tolerance +/- 10%).

For additional controls options including IntelliLED wireless controls, contact a Dialight sales representative for spec sheet.

Part numbers listed in **bold** are typically available in stock.

Please see made to order options page 19 for more models available.

Historical part number provided for reference only. For performance characteristics of historical product, please contact your local representative.



DISCLAIMER. All product information provided is, to the best of Dialight's knowledge, accurate as of the date of publication. When ordering, refer to <a href="www.dialight.com">www.dialight.com</a> for current versions of: (a) relevant product data sheets); (b) Dialight terms and conditions of sale; and, (c) the relevant product warranty. To the extent that any contract is deemed formed between Dialight and the purchaser of Dialight products and/or an end-user, versions of documents available at <a href="www.dialight.com">www.dialight.com</a> as at the date of sale shall be the versions incorporated therein. In the event of any discrepancy between this document or information provided at <a href="www.dialight.com">www.dialight.com</a>, the latter shall prevail.

# Vigilant® LED High Bay - CE/UL

### **Accessories**



#### HBXW3

Aluminium swivel bracket

### HBXW3-SS

316 stainless steel swivel bracket



### HBXW3-SSL-316M

 316 stainless steel adjustable locking bracket



### HBXCAB48

 48" long stainless steel safety rope (for use with safety retention tabs)



### **HBXSBK**

· LED High Bay textured flat lens

### **HBXSBL**

 LED High Bay sacrificial flat lens



#### **HBXSBDK**

 LED High Bay textured dome lens

#### **HBXSBDL**

 LED High Bay sacrificial dome lens



#### **HBXGS**

Glare shield- grey (RAL7001) powder coated spun aluminium (interior use only, for use with flat lens options)



### HBXW3-SSL-316FTM

• 316 stainless steel forward throw bracket



### **HBXDC**

21° slope dust cover



### **HBXCG**

· Cable gland



### HBXW2

Swivel bracket and cable gland

### HBXW3

Swivel bracket



### **HBXSB**

316 stainless steel safety retention tabs (4x)



### **HBXDUALBRCKT**

Dual bracket



#### **HBXCU**

· Ceiling / wall mount



### **HBXFLAG-Y HBXFLAG-O**

- Yellow aluminum
- Orange aluminum



#### HBXREF16

- Acrylic reflector
- Field retro-fit kit
- Not applicable for use with a dome lens



### H<sub>6</sub>X-H

 Hook option for 347/480 VAC transformer models



**HBXH** Hook

**HBXL** Loop

DISCLAIMER. All product information provided is, to the best of Dialight's knowledge, accurate as of the date of publication. When ordering, refer to <a href="www.dialight.com">www.dialight.com</a> for current versions of: (a) relevant product data sheets); (b) Dialight terms and conditions of sale; and, (c) the relevant product warranty. To the extent that any contract is deemed formed between Dialight and the purchaser of Dialight products and/or an end-user, versions of documents available at <a href="www.dialight.com">www.dialight.com</a> as at the date of sale shall be the versions incorporated therein. In the event of any discrepancy between this document or information provided at <a href="www.dialight.com">www.dialight.com</a>, the latter shall prevail.

# Vigilant® LED High Bay - CE/UL

### **Ordering Options**

#### **Product Type**

Integrated Pendant Wiring Box

High Bay 3/4" NPT - Standard

Integrated Hexagon Wiring Box

High Bay Hooked - Standard

#### Certification

UL 1598/A, CSA 22.2 No. 250

CE / RCM

### Lens Material

Acrylic - Clear

Polycarbonate - Clear

Polycarbonate - Diffused

Glass - Clear

Polycarbonate Dome - Diffused

Power Wash Glass - Clear

Power Wash Polycarbonate - Clear

\*All lens options flat except L

#### Beam Distribution

Oval

Medium

Narrow

Wide

#### **CCT & CRI**

Cool White 5000K - 80 CRI

Neutral White 4000K - 80 CRI

Warm White 2700K - 80 CRI

### Operating Voltage

100-277 VAC / 120-250 VDC

347-480 VAC Step Down Transformer (passive only)

480 VAC (passive only)

347 VAC (passive only)

#### **Lumen Type**

10,500 Lumens

13,250 Lumens

17,500 Lumens

26,000 Lumens

#### Controls

Non Dimming

Dimming (0-10 VDC)

Occupancy Sensor

### **Mounting Options**

Hook/Loop

Pendant 3/4" NPT

Pendant 3/4" NPT with Safety Retention Tabs

Hook with Safety Retention Tabs

### **Power Cable Length**

No Power Cable (HC & HW only)

6' [1.8 meter] Power Cable

10' [3 meter] Power Cable

#### **Flectrical Accessories**

Plug NEMA Type L5-15 (Non Dimmable)

Plug NEMA Type L5-20 (Non Dimmable)

Plug NEMA Type L6-15 (Non Dimmable)

Plug NEMA Type L6-20 (Non Dimmable)

Plug NEMA Type L7-15 (Non Dimmable)

Plug NEMA Type L7-20 (Non Dimmable)

Connector Reloc OCS12010WH (Non Dimmable)

Connector Reloc OCS20810WH (Non Dimmable)

Connector Reloc OCS27710WH (Non Dimmable)

UL Standard No Plug

CE Standard 3-Pin AU plug

#### Coatings

Gray (RAL 7040)

Orange

White

DISCLAIMER. All product information provided is, to the best of Dialight's knowledge, accurate as of the date of publication. When ordering, refer to <a href="www.dialight.com">www.dialight.com</a> for current versions of: (a) relevant product data sheets); (b) Dialight terms and conditions of sale; and, (c) the relevant product warranty. To the extent that any contract is deemed formed between Dialight and the purchaser of Dialight products and/or an end-user, versions of documents available at <a href="www.dialight.com">www.dialight.com</a> as at the date of sale shall be the versions incorporated therein. In the event of any discrepancy between this document or information provided at <a href="www.dialight.com">www.dialight.com</a>, the latter shall prevail.

# Vigilant® LED Low Bay - CE

# **Technical Specifications**





Ratings and Certifications
• 10 year warranty
• L70 >150,000 hours @ 25°C ambient
• CE / ENEC / RCM
• IP66
• IK05 (acrylic lens) / IK06 (glass lens) / IK10 (polycarbonate lens)
• D-Marking to EN60598 2-24
0-10 V dimming as standard

\*All features not available on every model. Please refer to product part number pages for model specifics.

Mechanical Information					
Fixture weight:	8.2 kg (18 lb)				
Shipping weight:	10.9 kg (24 lb)				
Mounting:	Hook or swivel bracket				
	Secondary retention option available				
Cabling:	1.8m H07RN-F power cord or 3x M25 junction box with controls terminals				

Specifications							
Voltage options:	100-277 VAC, 120-250 VDC	Housing:	Copper-free aluminum				
Operating temp:	-40°C to +65°C	Longi	Dalvaarhanata dama				
Power factor:	>0.9	Lens:	Polycarbonate dome				
THD:	<20%	Finish:	Superior dual coat finish - Sealed polyester topcoat - Chemical-resistant epoxy primer				
	Dustanting devices accepted of languages	CRI:	80				
Surge protection:	Protection devices capable of handling up to 6kV. Tested for 6kV/2 ohm		5000K (cool white)				
	combination wave, as per IEEE C62.41, line-line and line-ground	CCT:	4000K (neutral white)				
	iirie-iirie aria iirie-ground		2700K (warm white)				

Comparison							
Warranty L70							
Dialight LED Low Bay	10yr	>150,000					
Metal Halide	1	15,000					
High Pressure Sodium	1	20,000					

[.56]

Lumens	Wattage	lm/W	<b>Mounting Heights</b>
8,750	80	109	Up to 7m

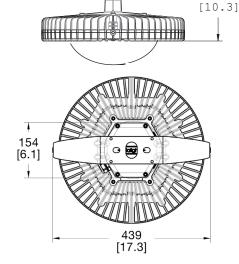
406,4

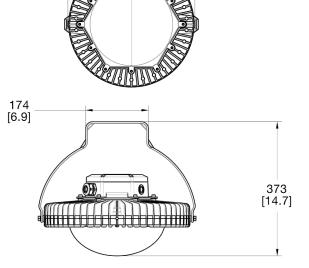
[16.00]

[16.25]

### Dimensions

261





Dimension in mm [inches]

WARNING - INSTALLATION & SECONDARY RETENTION. Use of any Dialight products without proper installation (including secondary retention / netting) and periodic inspections could cause severe injury or death. Dialight recommends that all installations should use secondary retention / netting (appropriate to the installation environment) where applicable. It is the exclusive responsibility of the contractor, installer and/or end-user to: (a) determine the suitability of the product for its intended application; and, (b) ensure that the product is safely installed (with secondary retention / netting where appropriate) and in compliance with all applicable laws and regulations. To the extent permissible under applicable laws, Dialight disclaims all liability for personal injury and/or other damage resulting from any dislodgment or other dislocation of its products.

# Vigilant® LED Low Bay - CE

### **Australia Order Codes**

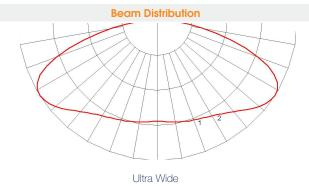
Current Part Number	Historic Part Number	Fixture Lumens	Wattage	lm/W	Voltage	Colour Temperature (CCT)	Lens	Beam Distribution	
	CE - Standard Model with Hook								
LEELUN29NH-VZGN	LBW1C1DAUH	8,750	80	109	100-277 VAC, 120-250 VDC	4000K (neutral white)	Polycarbonate	Wide	
	CE - Integrated Wiring Box Model with Bracket								
LWELUN29D.	A-NNGN	8,750	80	109	100-277 VAC, 120-250 VDC	4000K (neutral white)	Polycarbonate	Wide	

### All values typical unless otherwise stated (tolerance +/- 10%).

Part numbers listed in **bold** are typically available in stock.

Please see made to order options page 25 for more models available.

Historical part number provided for reference only. For performance characteristics of historical product, please contact your local representative.



DISCLAIMER. All product information provided is, to the best of Dialight's knowledge, accurate as of the date of publication. When ordering, refer to <a href="www.dialight.com">www.dialight.com</a> for current versions of: (a) relevant product data sheets); (b) Dialight terms and conditions of sale; and, (c) the relevant product warranty. To the extent that any contract is deemed formed between Dialight and the purchaser of Dialight products and/or an end-user, versions of documents available at <a href="www.dialight.com">www.dialight.com</a> as at the date of sale shall be the versions incorporated therein. In the event of any discrepancy between this document or information provided at <a href="www.dialight.com">www.dialight.com</a>, the latter shall prevail.

# Vigilant® LED Low Bay - UL

# **Technical Specifications**





Ratings and Certifications
• 10 year warranty
• L70 >150,000 hours @ 25°C ambient
• UL 1598/A (wet locations)
• IP66/67
• NEMA 4X
• Up to 109 lm/W
0-10 V dimming as standard

\*All features not available on every model. Please refer to product part number pages for model specifics.

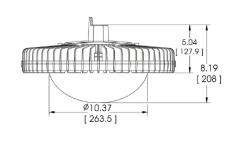
Mechanica	Mechanical Information						
Fixture weight:	20 lb (9.1 kg)						
Shipping weight:	26 lb (11.8 kg)						
Mounting	Hook or 3/4" NPT or swivel bracket						
Mounting:	Secondary retention option available						
Cabling:	3m power cable or 3 x 3/4" NPT junction box with controls terminals						

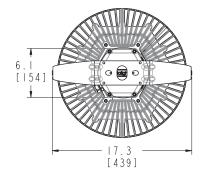
Specifications							
Voltage options:	100-277 VAC, 120-250 VDC	Housing:	Copper-free aluminum				
Operating temp:	ing temp: -40°C to +65°C		Tempered glass				
operating temp.	40 0 10 100 0	Lens:	Polycarbonate (flat or dome)				
Power factor:	>0.9		Acrylic (flat)				
THD:	<20%	Finish:	Superior dual coat finish - Sealed polyester topcoat - Chemical-resistant epoxy primer				
	Protection devices capable of	CRI:	80				
Surge protection:	handling up to 10kv. Tested for		5000K (cool white)				
	as per IEEE C62.41, line-line and	CCT:	4000K (neutral white)				
	line-ground		2700K (warm white)				

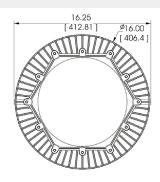
	Comparison	
	Warranty	L70
Dialight LED High Bay	10yr	>150,000
Metal Halide	1	15,000
High Pressure Sodium	1	20,000

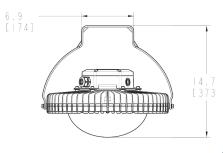
Lumens	Wattage	lm/W	<b>Mounting Heights</b>
8,750	80	109	10m - 5m

#### **Dimensions**









Dimension in inches [mm]

WARNING - INSTALLATION & SECONDARY RETENTION. Use of any Dialight products without proper installation (including secondary retention / netting) and periodic inspections could cause severe injury or death. Dialight recommends that all installations should use secondary retention / netting (appropriate to the installation environment) where applicable. It is the exclusive responsibility of the contractor, installer and/or end-user to: (a) determine the suitability of the product for its intended application; and, (b) ensure that the product is safely installed (with secondary retention / netting where appropriate) and in compliance with all applicable laws and regulations. To the extent permissible under applicable laws, Dialight disclaims all liability for personal injury and/or other damage resulting from any dislodgment or other dislocation of its products.

# Vigilant® LED Low Bay - UL

### **Asia Order Codes**

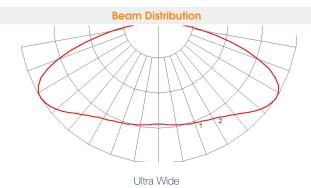
Current Part Number	Historic Part Number	Fixture Lumens	Wattage	lm/W	Voltage	Colour Temperature (CCT)	Lens	Beam Distribution		
UL - Standard Model										
LEULUN29NN-WNGN	HBWN4L	8,750	80	109	100-277 VAC, 120-250 VDC	4000K (neutral white)	Polycarbonate	Wide		
	UL - Integrated Wiring Box Model with Bracket									
LWULUN29DA-	NNGN	8,750	80	109	100-277 VAC, 120-250 VDC	4000K (neutral white)	Polycarbonate	Wide		

### All values typical unless otherwise stated (tolerance +/- 10%).

Part numbers listed in **bold** are typically available in stock.

Please see made to order options page 25 for more models available.

Historical part number provided for reference only. For performance characteristics of historical product, please contact your local representative.



DISCLAIMER. All product information provided is, to the best of Dialight's knowledge, accurate as of the date of publication. When ordering, refer to <a href="www.dialight.com">www.dialight.com</a> for current versions of: (a) relevant product data sheets); (b) Dialight terms and conditions of sale; and, (c) the relevant product warranty. To the extent that any contract is deemed formed between Dialight and the purchaser of Dialight products and/or an end-user, versions of documents available at <a href="www.dialight.com">www.dialight.com</a> as at the date of sale shall be the versions incorporated therein. In the event of any discrepancy between this document or information provided at <a href="www.dialight.com">www.dialight.com</a>, the latter shall prevail.

# Vigilant® LED Low Bay - CE/UL

### **Accessories**



### HBXW3

 Aluminium swivel bracket

### HBXW3-SS

• 316 stainless steel swivel bracket



### HBXW3-SSL-316M

• 316 stainless steel bracket



#### HBXCAB48

 48" long stainless steel safety rope (for use with safety retention tabs)



### **HBXSBK**

Sand blast kit (flat lens)

### **HBXSBL**

· Sacrificial flat lens



### **HBXSBDK**

• Textured dome lens

### **HBXSBDL**

Sacrificial dome lens



### **HBXGS**

 Glare shield (interior use only, for use with flat lens options)



### **HBXCU**

Ceiling / wall mount



### **HBXSB**

• 316 stainless steel safety retention tabs (4x)



### **HBXDUALBRCKT**

Dual bracket



DISCLAIMER. All product information provided is, to the best of Dialight's knowledge, accurate as of the date of publication. When ordering, refer to <a href="www.dialight.com">www.dialight.com</a> for current versions of: (a) relevant product data sheets); (b) Dialight terms and conditions of sale; and, (c) the relevant product warranty. To the extent that any contract is deemed formed between Dialight and the purchaser of Dialight products and/or an end-user, versions of documents available at <a href="www.dialight.com">www.dialight.com</a> as at the date of sale shall be the versions incorporated therein. In the event of any discrepancy between this document or information provided at <a href="www.dialight.com">www.dialight.com</a>, the latter shall prevail.

# Vigilant® LED Low Bay - CE/UL

### **Ordering Options**

#### **Product Type**

Integrated Pendant Wiring Box

Low Bay - Standard

Integrated Hexagon Wiring Box

#### **CCT & CRI**

Cool White 5000K - 80 CRI

Neutral White 4000K - 80 CRI

Warm White 2700K - 80 CRI

#### Controls

Non Dimming

Dimming (0-10 VDC)

Occupancy Sensor

# Mounting Options

Hook/Loop

Pendant 3/4" NPT

Pendant 3/4" NPT with

Safety Retention Tabs

Hook with Safety Retention Tabs

### Certification

UL 1598/A

CE / RCM

### Lens Material

Acrylic - Clear

Polycarbonate - Clear

Polycarbonate - Diffused

Polycarbonate Dome - Diffused

Glass - Clear

#### **Lumen Type**

4.000 Lumens

**Operating Voltage** 

347-480 VAC Step Down

Transformer (Low Bay only)

100-277 VAC / 120-250 VDC

6,000 Lumens

9,000 Lumens

14,000 Lumens

18,000 Lumens

### **Power Cable Length**

No Power Cable (HC & HW only)

6' [1.8 meter] Power Cable

10' [3 meter] Power Cable

#### **Electrical Accessories**

Plug NEMA Type L5-15 (Non Dimmable)

Plug NEMA Type L5-20 (Non Dimmable)

Plug NEMA Type L6-15 (Non Dimmable)

Plug NEMA Type L6-20 (Non Dimmable)

Plug NEMA Type L7-15 (Non Dimmable)

Plug NEMA Type L7-20 (Non Dimmable)

Connector Reloc OCS12010WH (Non Dimmable)

Connector Reloc OCS20810WH (Non Dimmable)

Connector Reloc OCS27710WH (Non Dimmable)

UL Standard No Plug

CE Standard 3-Pin AU plug

#### Coatings

Gray (RAL 7040)

Orange

White

Ultra Wide

**Beam Distribution** 

DISCLAIMER. All product information provided is, to the best of Dialight's knowledge, accurate as of the date of publication. When ordering, refer to <a href="www.dialight.com">www.dialight.com</a> for current versions of: (a) relevant product data sheets); (b) Dialight terms and conditions of sale; and, (c) the relevant product warranty. To the extent that any contract is deemed formed between Dialight and the purchaser of Dialight products and/or an end-user, versions of documents available at <a href="www.dialight.com">www.dialight.com</a> as at the date of sale shall be the versions incorporated therein. In the event of any discrepancy between this document or information provided at <a href="www.dialight.com">www.dialight.com</a>, the latter shall prevail.

# Vigilant® LED High Bay - High Output

### **Standard Models**

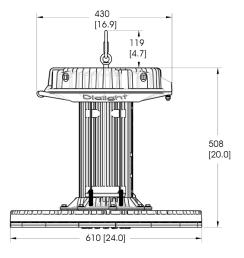


#### **Certifications & Ratings**

CE

EN 55015:2013 EN 60598:2008 EN 61547:2009 EN 62471:2008

- ENEC
- RCM
- UL 1598/A
- IK06 to EN50102
- IP66/67



#### **Mechanical Information:**

120-277 VAC model complete fixture weight: Wiring box:

28.6 kg (63.1 lbs) 3.2 kg (7.1 lbs) [mount first] 25.4 kg (56.0 lbs) [mount last] Light engine (base):

37.5 kg (82.6 lbs) Shipping weight:

415 VAC model complete fixture weight: Wiring box: 35.8 kg (79 lbs) 10.4 kg (23 lbs) [mount first] 25.4 kg (56.0 lbs) [mount last] Light engine (base):

Shipping weight: 44.7 kg (98.6 lbs)

Length - 64, Width - 56.5, Height - 72.7 Box dimensions (cm):

Mounting: Hook mount

Secondary retention standard

Cable entry: (4) M25 - sides Terminals: 5 position, 0.5-4 mm<sup>2</sup>

**Materials:** 

Housing: Die cast aluminium alloy A360

18-8 stainless steel Hardware: Hook: 304 stainless steel Safety shackle: 304 stainless steel

Optional 316 stainless steel safety rope, 304 stainless steel crimp Safety rope:

Gaskets:

Light engine: Santoprene Wiring box: Silicone Power supply (ends): **FPDM** 

Tempered glass, acrylic or UV stabalized polycarbonate Lens:

Fixture finish: Superior dual coat finish Sealed polyester topcoat Chemical-resistant epoxy primer

**Electrical Specifications:** 

120-277 VAC, 50/60 Hz 415 VAC Operating voltage:

-40°C to +65°C (-40°F to +149°F) Operating temperature:

Total system power consumption:

See table

EN 62493: 2015, EN 61547: 2009, EN 61000-3-2: 2015, EN 61000-3-3: 2013 EMC:

6kV/3kA combination wave, as per IEEE C62.41, line-line and line-ground Transient protection:

THD: EN55015:2013 < 20% Harmonics: IEC 61000-3-2, Class C

Power factor: > 0.9

Variable Dimming:

Variable dimming control: 0-10 VDC

Dimming range: 10 VDC = 100% light output 0 VDC = 5% light output

**Photometric Information:** 

CRI:

5000K (cool white) 4000K (neutral white) CCT:

All values typical unless otherwise stated (tolerance +/- 10%)

Dimensions in mm [inches]

WARNING - INSTALLATION & SECONDARY RETENTION. Use of any Dialight products without proper installation (including secondary retention / netting) and periodic inspections could cause severe injury or death. Dialight recommends that all installations should use secondary retention / netting (appropriate to the installation environment) where applicable. It is the exclusive responsibility of the contractor, installer and/or end-user to: (a) determine the suitability of the product for its intended application; and, (b) ensure that the product is safely installed (with secondary retention / netting where appropriate) and in compliance with all applicable laws and regulations. To the extent permissible under applicable laws, Dialight disclaims all liability for personal injury and/or other damage resulting from any dislodgment or other dislocation of its products.

# **Ordering Information**

### Vigilant® LED High Bay - High Output - Standard Models

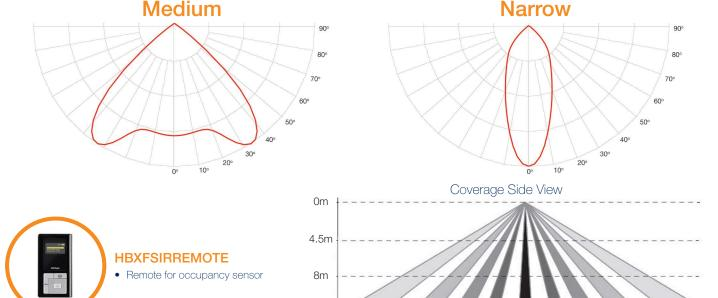


Part Number	Fixture Lumen	Watt	lm/W	IP Rating	Voltage	ССТ	Lens	Beam Distribution
			CE	E Standard M	lodels - 120-277 VA	C		
H6E-7NN2-KDHN-NGN	45,000	309	146	IP66/67	120-277 VAC	4000K (neutral white)	Glass	Narrow
H6E-7MN2-KDHN-NGN	45,000	309	146	IP66/67	120-277 VAC	4000K (neutral white)	Glass	Medium
H6E-7NN2-NDHN-NGN	60,000	414	145	IP66/67	120-277 VAC	4000K (neutral white)	Glass	Narrow
H6E-7MN2-NDHN-NGN	60,000	414	145	IP66/67	120-277 VAC	4000K (neutral white)	Glass	Medium
H6E-7NN2-RDHN-NGN	72,000	484	149	IP66/67	120-277 VAC	4000K (neutral white)	Glass	Narrow
			CE	Standard Mo	dels - 415 VAC Mod	lels		
H6E-7NNC-KDHN-NGN	45,000	324	139	IP66/67	415 VAC	4000K (neutral white)	Glass	Narrow
H6E-7MNC-KDHN-NGN	45,000	324	139	IP66/67	415 VAC	4000K (neutral white)	Glass	Medium
H6E-7NNC-NDHN-NGN	60,000	431	139	IP66/67	415 VAC	4000K (neutral white)	Glass	Narrow
H6E-7MNC-NDHN-NGN	60,000	431	139	IP66/67	415 VAC	4000K (neutral white)	Glass	Medium
H6E-7NNC-RDHN-NGN	72,000	506	142	IP66/67	415 VAC	4000K (neutral white)	Glass	Narrow
			Ul	_ Standard M	odels - 100-277 VA	C		
H6U-7NN2-KDHN-NGN	45,000	309	146	IP66/67	120-277 VAC	4000K (neutral white)	Glass	Narrow
H6U-7MN2-KDHN-NGN	45,000	309	146	IP66/67	120-277 VAC	4000K (neutral white)	Glass	Medium
H6U-7NN2-NDHN-NGN	60,000	414	145	IP66/67	120-277 VAC	4000K (neutral white)	Glass	Narrow
H6U-7MN2-NDHN-NGN	60,000	414	145	IP66/67	120-277 VAC	4000K (neutral white)	Glass	Medium
H6U-7NN2-RDHN-NGN	72,000	484	149	IP66/67	120-277 VAC	4000K (neutral white)	Glass	Narrow

All values typical unless otherwise stated (tolerance +/- 10%).

All models shown in table are 4000K (neutral white) CCT. For 5000K (cool white) CCT replace the 6th character with a  $\underline{\mathbf{C}}$ . Example: H6E-7N $\underline{\mathbf{N}}$ 2-RDHN-NGN becomes H6E-7N $\underline{\mathbf{C}}$ 2-RDHN-NGN.

45,000 lumen output fixture available with factory installed occupancy sensor for mounting heights of up to 12m. Consult factory for more information.



DISCLAIMER. All product information provided is, to the best of Dialight's knowledge, accurate as of the date of publication. When ordering, refer to <a href="www.dialight.com">www.dialight.com</a> for current versions of: (a) relevant product data sheets); (b) Dialight terms and conditions of sale; and, (c) the relevant product warranty. To the extent that any contract is deemed formed between Dialight and the purchaser of Dialight products and/or an end-user, versions of documents available at <a href="www.dialight.com">www.dialight.com</a> as at the date of sale shall be the versions incorporated therein. In the event of any discrepancy between this document or information provided at <a href="www.dialight.com">www.dialight.com</a>, the latter shall prevail.

12m

www.dialight.com 27

15m

12m

6m

3m

0m

9m

6m

3m

9m

12m

15m

# Vigilant® LED Single and Dual Floodlight - CE

# **Technical Specifications**





Ratings and Certifications				
• 10 year warranty				
• CE / ENEC / RCM				
• IP66				
• NEMA 4X				
<ul> <li>L70 &gt;150,000 hours @ 25°C ambient</li> </ul>				

<sup>\*</sup>All features not available on every model. Please refer to product part number pages for model specifics.

Mechanical Information				
Fixture weight:				
Single:	13.6 kg (30 lb)			
Dual:	25.4 kg (56 lb)			
Shipping weight	:			
Single:	15.9 kg (35 lb)			
Dual:	27.2 kg (60 lb)			
Mounting:	304 stainless steel forward throw or trunnion mounting bracket included			
	Secondary retention standard			
Cable Entries:	(2) M20 or M25 (single model) cable entries			
Terminals:	0.5-4mm <sup>2</sup> via integrated junction box			

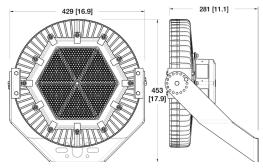
Specifications						
Voltage options:	100-277 VAC, 50/60Hz 120-250 VDC	Housing:	Copper-free aluminium			
Operating temp:	-40°C to +65°C	Len:	Tempered glass			
Power factor:	>0.9	Finish:	Superior dual coat finish - Sealed polyester topcoat - Chemical-resistant epoxy primer			
THD:	<20%	CCT:	5000K (cool white) 4000K (neutral white) 2700K (warm white)			
Surge protection: 6kW/2 ohm combination wave, as per IEEE C62.41, line-to-line & line-to-ground						

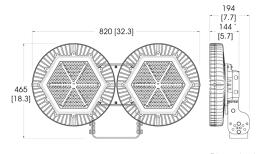
Comparison							
Warranty L70							
Dialight LED Floodlight	10yr	>150,000					
Metal Halide	1	15,000					
High Pressure Sodium	1	20,000					

Lumens	Wattage	lm/W	Mounting Heights
56,000	385	145	Un to 25m
54,000	385	140	Up to 25m
28,000	190	145	15m

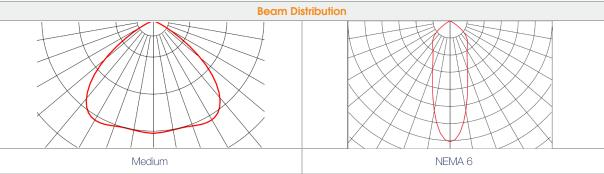
### **Single Model Dimensions**







Dimension in mm [inches]



WARNING - INSTALLATION & SECONDARY RETENTION. Use of any Dialight products without proper installation (including secondary retention / netting) and periodic inspections could cause severe injury or death. Dialight recommends that all installations should use secondary retention / netting (appropriate to the installation environment) where applicable. It is the exclusive responsibility of the contractor, installer and/or end-user to: (a) determine the suitability of the product for its intended application; and, (b) ensure that the product is safely installed (with secondary retention / netting where appropriate) and in compliance with all applicable laws and regulations. To the extent permissible under applicable laws, Dialight disclaims all liability for personal injury and/or other damage resulting from any dislodgment or other dislocation of its products.

# Vigilant® LED Single and Dual Floodlight - CE

### **Australia Order Codes**

Platform Part Number	Part Number	Fixture Lumens	Wattage	lm/W	Voltage	Colour Temperature (CCT)	Lens	Beam Distribution
CE - Single Floodlight Models								
FSE76C2EDDNNGN	FLE666HC2NG	28,000	190	147	100-277 VAC, 120-250 VDC	5000K (cool white)	Tempered Glass	NEMA 6
FSE76N2EDDNNGN	FLE666HN2NG	26,750	190	140	100-277 VAC, 120-250 VDC	4000K (neutral white)	Tempered Glass	NEMA 6
				CE - Dua	al Floodlight Models			
FDE7MC2MDSNNGN	FLEBMOMC2NG	54,000	385	140	100-277 VAC, 120-250 VDC	5000K (cool white)	Tempered Glass	Medium
FDE7MN2MDSNNGN	FLEBMOMN2NG	51,500	385	134	100-277 VAC, 120-250 VDC	4000K (neutral white)	Tempered Glass	Medium
FDE76C2MDSNNGN	FLEB66MC2NG	56,000	385	145	100-277 VAC, 120-250 VDC	5000K (cool white)	Tempered Glass	NEMA 6
FDE76N2MDSNNGN	FLEB66MN2NG	53,500	385	139	100-277 VAC, 120-250 VDC	4000K (neutral white)	Tempered Glass	NEMA 6

All values typical unless otherwise stated (tolerance +/- 10%).

Part numbers listed in **bold** are typically available in stock.

Part numbers listed in the table above are neutral white. For cool white models, replace the 6th character with a **C** 

\*Amber models are not covered under the CE certification.

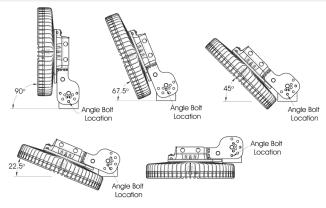
Historical part number provided for reference only. For performance characteristics of historical product, please contact your local representative.



### **HZXCBL2**

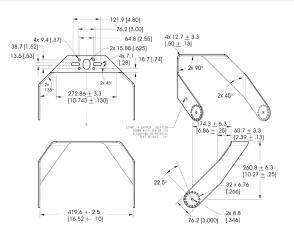
· Stainless steel safety cable kit

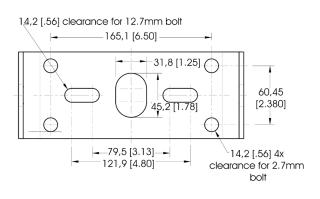
### **Dual Floodlight Mounting Options**



### **Single Bracket Dimensions**

### **Dual Bracket Dimensions**





Dimension in mm [inches]

DISCLAIMER. All product information provided is, to the best of Dialight's knowledge, accurate as of the date of publication. When ordering, refer to <a href="www.dialight.com">www.dialight.com</a> for current versions of: (a) relevant product data sheets); (b) Dialight terms and conditions of sale; and, (c) the relevant product warranty. To the extent that any contract is deemed formed between Dialight and the purchaser of Dialight products and/or an end-user, versions of documents available at <a href="www.dialight.com">www.dialight.com</a> as at the date of sale shall be the versions incorporated therein. In the event of any discrepancy between this document or information provided at <a href="www.dialight.com">www.dialight.com</a>, the latter shall prevall.

# Vigilant® LED Single and Dual Floodlight - UL

# **Technical Specifications**





Ratings and Certifications
• 10 year warranty
• L70 rated for >150,000 hours
• CSA C22.2 No. 250
• UL 1598/A
• IP66
• IK07

\*All features not available on every model. Please refer to product part number pages for model specifics.

Mechanical Information				
Fixture weight:				
Single: 13.6 kg (30 lb)				
Dual:	25.4 kg (56 lb)			
Shipping weight	t:			
Single:	15.9 kg (35 lb)			
Dual:	27.2 kg (60 lb)			
Mounting:	304 stainless steel forward throw or trunnion mounting bracket included			
	Secondary retention available			
Cable Entries:	(2) 3/4" NPT cable entries			
Terminals:	0.5-4mm <sup>2</sup> via integrated junction box			

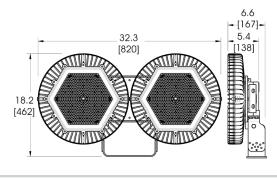
Specifications							
Weller and and Park	100 077 \/\\\\\\\\\\\\\\\\\\\\\\\\\\\\\\\	Housing:	Copper-free aluminum				
Voltage options:		Lens:	Tempered glass				
Operating temp:	-40°C to +65°C	CRI:	75				
Power factor:	>0.9		5000K (cool white)				
THD:	<20%	CCT:	4000K (neutral white)				
THD.	<20/0		2700K (warm white)				
Surge protection: Protection devices capable of handling up to 10kv. Tested for 6kv/2 ohm combination wave, as per IEEE C62.41, line-line and line-ground							

Comparison						
Warranty L70						
Dialight LED Floodlight	10yr	>150,000				
Metal Halide	1	6,000				
High Pressure Sodium	1	20,000				

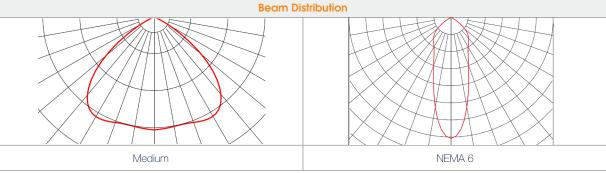
Lumens	Wattage	lm/W	Mounting Heights
56,000	385	145	15m +
54,000	385	140	
28,000	190	145	₩

### **Dimensions**

### 100-277 VAC models



Dimensions in inches [mm]



WARNING - INSTALLATION & SECONDARY RETENTION. Use of any Dialight products without proper installation (including secondary retention / netting) and periodic inspections could cause severe injury or death. Dialight recommends that all installations should use secondary retention / netting (appropriate to the installation environment) where applicable. It is the exclusive responsibility of the contractor, installer and/or end-user to: (a) determine the suitability of the product for its intended application; and, (b) ensure that the product is safely installed (with secondary retention / netting where appropriate) and in compliance with all applicable laws and regulations. To the extent permissible under applicable laws, Dialight disclaims all liability for personal injury and/or other damage resulting from any dislodgment or other dislocation of its products.

# Vigilant® LED Single and Dual Floodlight - UL

### **Asia Order Codes**

Platform Part Number	Part Number	Fixture Lumens	Wattage	lm/W	Voltage	Colour Temperature (CCT)	Lens	Beam Distribution
				Single	Floodlight Models			
FSU76C2EDDNNGN	FLW666HC2NG	28,000	190	147	100-277 VAC, 120-250 VDC	5000K (cool white)	Tempered Glass	NEMA 6
FSU76N2EDDNNGN	FLW666HN2NG	26,750	190	140	100-277 VAC, 120-250 VDC	4000K (neutral white)	Tempered Glass	NEMA 6
				Dual F	Floodlight Models			
FDU7MC2MDSNNGN	FLWBM0MC2NG	54,000	385	140	100-277 VAC, 120-250 VDC	5000K (cool white)	Tempered Glass	Medium
FDU7MN2MDSNNGN	FLWBM0MN2NG	51,500	385	134	100-277 VAC, 120-250 VDC	4000K (neutral white)	Tempered Glass	Medium
FDU76C2MDSNNGN	FLWB66MC2NG	56,000	385	145	100-277 VAC, 120-250 VDC	5000K (cool white)	Tempered Glass	NEMA 6
FDU76N2MDSNNGN	FLWB66MN2NG	53,500	385	139	100-277 VAC, 120-250 VDC	4000K (neutral white)	Tempered Glass	NEMA 6

### All values typical unless otherwise stated (tolerance +/- 10%).

Part numbers listed in **bold** are typically available in stock.

Part numbers listed in the table above are neutral white. For cool white models, replace the 6th character with a  $\underline{\mathbf{c}}$ .

Historical part number provided for reference only. For performance characteristics of historical product, please contact your local representative.



#### **HZXCBL2**

• Stainless steel safety cable kit



### FLX-1TPT-20DB

• Tenon pole topper, 2-3/8" mount

\*Bracket and adapters below require tenon adapter (FLX-1TPT-20DB) to mount floodlight. Tenon adapter is sold separately.



### FLX-3RPA-20DB

• Reducer for 3" OD round pole top to 2-3/8" light mount

### FLX-4RPA-20DB

 Reducer for 4" OD round pole top to 2-3/8" light mount



### FLX-4SPA-20DB

 Internal tenon adapter for 4" square pole top to 2-3/8" light mount

### FLX-5SPA-20DB

 Internal tenon adapter for 5" square pole top to 2-3/8" light mount

### FLX-6SPA-20DB

 Internal tenon adapter for 6" square pole top to 2-3/8" light mount

31

DISCLAIMER. All product information provided is, to the best of Dialight's knowledge, accurate as of the date of publication. When ordering, refer to <a href="www.dialight.com">www.dialight.com</a> for current versions of: (a) relevant product data sheets); (b) Dialight terms and conditions of sale; and, (c) the relevant product warranty. To the extent that any contract is deemed formed between Dialight the purchaser of Dialight products and/or an end-user, versions of documents available at <a href="www.dialight.com">www.dialight.com</a> as at the date of sale shall be the versions incorporated therein. In the event of any discrepancy between this document or information provided at <a href="www.dialight.com">www.dialight.com</a>, the latter shall prevail.

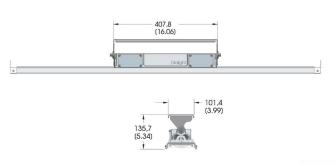
# Vigilant® LED Linear - CE

### **Technical Specifications**



#### **Certifications & Ratings**

- CE
  - EN 60598-1
  - EN 60598-2-1
  - EN 62471
- ENEC
- RCM
- IP66/67 to EN 60529
- IK10 to EN 50102



Dimensions in mm [inches]

### **Mechanical Information:**

**Fixture weight:** 1.2m (4') - 5.9 kg (13 lb)

0.6m (2') - 4.5 kg (10 lb)

**Shipping weight:** 1.2m (4') - 10 kg (18 lb)

0.6m (2') - 6.8 kg (15 lb)

Mounting: Factory-installed 316 stainless steel

swivel bracket - LPXW4

Cable entries: 4 x M25 (2 either end)

### Variable Dimming:

Variable dimming control: 0-10 VDC

**Dimming range:** 10 VDC = 100% light output 0 VDC= 5% light output

### **Electrical specifications:**

Operating voltage: 100-277 VAC, 50/60Hz

120-250 VDC

Total system power

consumption: See table

**Operating temp:**  $-40^{\circ}\text{C to } +65^{\circ}\text{C } (-40^{\circ}\text{F to } +149^{\circ}\text{F})$ 

**EMC:** EN 55015, EN 61547, EN 61000-3-2

Class C, EN 61000-3-3

**Transient protection:** EN 61000-4-5

6 kV line-to-line 6 kV line-to-ground

**THD:** < 20% **Power Factor:** > 0.9

### **Construction:**

Housing: Copper-free aluminum

Finish: Superior dual coat finish

Sealed polyester topcoatChemical resistant epoxy primer

Lens: Hard-coated polycarbonate

### **Photometric Information:**

CRI: 80 minimum

CCT: 4000K (neutral white)

All values typical unless otherwise stated (tolerance +/- 10%)

WARNING - INSTALLATION & SECONDARY RETENTION. Use of any Dialight products without proper installation (including secondary retention / netting) and periodic inspections could cause severe injury or death. Dialight recommends that all installations should use secondary retention / netting (appropriate to the installation environment) where applicable. It is the exclusive responsibility of the contractor, installer and/or end-user to: (a) determine the suitability of the product for its intended application; and, (b) ensure that the product is safely installed (with secondary retention / netting where appropriate) and in compliance with all applicable laws and regulations. To the extent permissible under applicable laws, Dialight disclaims all liability for personal injury and/or other damage resulting from any dislodgment or other dislocation of its products.

# Vigilant® LED Linear - CE

### **Ordering Information & Mounting Accessories**

Part Number	Length	Fixture Lumens	Wattage	lm/W	IP Rating	Voltage	Colour Temperature (CCT)	Lens	Beam Distribution
LJE5MN25DANNGN	0.6m (2')	4,250	37	115	IP66/67	100-277 VAC / 120-250 VDC	4000K (neutral white)	Diffused	Medium
LKE5MN27DANNGN	1.2m (4')	6,100	52	117	IP66/67	100-277 VAC / 120-250 VDC	4000K (neutral white)	Diffused	Medium
LKE5MN29DANNGN	1.2m (4')	8,500	70	121	IP66/67	100-277 VAC / 120-250 VDC	4000K (neutral white)	Diffused	Medium

All values typical unless otherwise stated (tolerance +/- 10%).



#### **LTXSAFEKIT**

Safety cable kit for secondary retention



### LPXW4


- 316 Stainless steel mounting bracket
- Can be angled at 0°, 30°, 45°, 60° & 90°

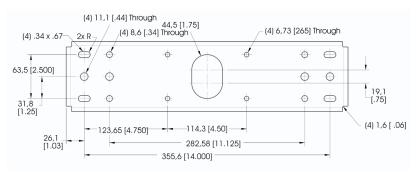
### **Mounting Bracket - LPXW4**

### Side Mount

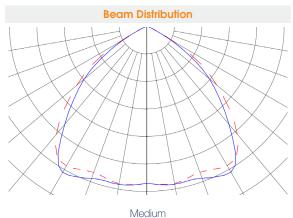


Top Mount





Dimensions in mm [inches]



DISCLAIMER. All product information provided is, to the best of Dialight's knowledge, accurate as of the date of publication. When ordering, refer to <a href="www.dialight.com">www.dialight.com</a> for current versions of: (a) relevant product data sheets); (b) Dialight terms and conditions of sale; and, (c) the relevant product warranty. To the extent that any contract is deemed formed between Dialight and the purchaser of Dialight products and/or an end-user, versions of documents available at <a href="www.dialight.com">www.dialight.com</a> as at the date of sale shall be the versions incorporated therein. In the event of any discrepancy between this document or information provided at <a href="www.dialight.com">www.dialight.com</a>, the latter shall prevail.

# Vigilant® LED Linear - UL

### **Technical Specifications**

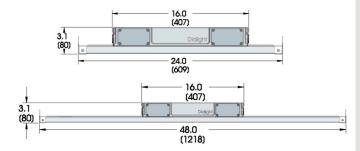


### **Certifications & Ratings**

- UL 1598/A<sup>1</sup>
- CSA C22.2 No. 250<sup>1</sup>
- IP66/67

<sup>1</sup>ETL listed <sup>2</sup>Internally tested

- NEMA 4X
- 2000 PSI hose-down rating<sup>2</sup>
- DLC Premium & Standard



Dimensions in inches [mm]

### **Mechanical Information:**

**Fixture weight:** 4' - 11 lb (5.0 kg)

2' - 8 lb (3.6 kg)

**Shipping weight:** 4' - 12 lb (5.4 kg)

2' - 9 lb (4.1 kg)

Mounting: (4) 3/4" NPT openings

Optional swivel bracket - LPXW4
Optional low profile bracket - LPXW4LP

### **Variable Dimming:**

Variable dimming control: 0-10 VDC

**Dimming range:** 10 VDC = 100% light output

0 VDC= 5% light output

### **Electrical Specifications:**

Operating voltage: 100-277 VAC, 50/60Hz

120-250 VDC

**Power consumption:** See ordering information

Operating temp:  $-40^{\circ}\text{F to } +149^{\circ}\text{F } (-40^{\circ}\text{C to } +65^{\circ}\text{C})$ 

**EMC:** FCC Title 47, Subpart B, Section 15, Class A device. RF Immunity; 10V/m,

80MHz-1GHz

Surge protection: EN 61000-4-5

6 kV line-to-line 6 kV line-to-ground

Harmonics: IEC 61000-3-2 Class C

ATHD<20%

Power factor: > 0.9

Construction:

Finish: Superior dual coat finish

- Sealed polyester topcoat

Lens: Polycarbonate

### **Photometric Information:**

**CRI:** 80

CCT: 4000K (neutral white)

**IES files:** Available at www.dialight.com

All values typical unless otherwise stated (tolerance +/- 10%)

WARNING - INSTALLATION & SECONDARY RETENTION. Use of any Dialight products without proper installation (including secondary retention / netting) and periodic inspections could cause severe injury or death. Dialight recommends that all installations should use secondary retention / netting (appropriate to the installation environment) where applicable. It is the exclusive responsibility of the contractor, installer and/or end-user to: (a) determine the suitability of the product for its intended application; and, (b) ensure that the product is safely installed (with secondary retention / netting where appropriate) and in compliance with all applicable laws and regulations. To the extent permissible under applicable laws, Dialight disclaims all liability for personal injury and/or other damage resulting from any dislodgment or other dislocation of its products.

# Vigilant® LED Linear - UL

# **Ordering Information & Mounting Accessories**

Part Number	Length	Fixture Lumens	Wattage	lm/W	IP Rating	Voltage	Colour Temperature (CCT)	Lens	Beam Distribution
LJU5MC25DANNGN	0.6m (2')	4,450	37	120	IP66/67	100-277 VAC / 120-250 VDC	5000K (cool white)	Diffused	Medium
LKU5MC27DANNGN	1.2m (4')	6,550	52	126	IP66/67	100-277 VAC / 120-250 VDC	5000K (cool white)	Diffused	Medium
LKU5MC29DANNGN	1.2m (4')	8,800	70	125	IP66/67	100-277 VAC / 120-250 VDC	5000K (cool white)	Diffused	Medium

All values typical unless otherwise stated (tolerance +/- 10%) For additional ordering options, please consult factory.



### **LTXSAFEKIT**

Safety cable kit for secondary retention




### LPXW4

- 316 Stainless steel mounting bracket
- Can be angled at 0°, 30°, 45°, 60°
   8 90°

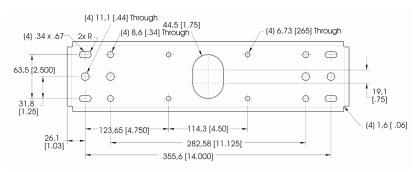
### **Mounting Bracket - LPXW4**

### Side Mount

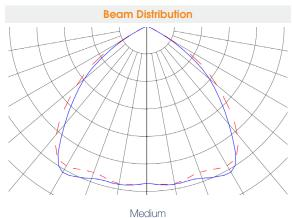


Top Mount





Dimensions in mm [inches]



DISCLAIMER. All product information provided is, to the best of Dialight's knowledge, accurate as of the date of publication. When ordering, refer to <a href="www.dialight.com">www.dialight.com</a> for current versions of: (a) relevant product data sheets); (b) Dialight terms and conditions of sale; and, (c) the relevant product warranty. To the extent that any contract is deemed formed between Dialight and the purchaser of Dialight products and/or an end-user, versions of documents available at <a href="www.dialight.com">www.dialight.com</a> as at the date of sale shall be the versions incorporated therein. In the event of any discrepancy between this document or information provided at <a href="www.dialight.com">www.dialight.com</a>, the latter shall prevail.

# Vigilant® LED Area Light - CE

# **Technical Specifications**



Ratings and Certifications
• 10 year warranty
• L70 >300,000 hours @ 65°C ambient
• RCM / CE / ENEC
• IP66 / 67
• IK07 (glass lens) / IK10 (polycarbonate lens)
0-10 V dimming as standard

\*All features not available on every model. Please refer to product part number pages for model specifics.

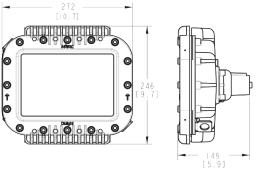
Mechanical Information					
Fixture weight:					
Glass:	5.4 kg (12 lb)				
Polycarbonate:	4.5 kg (10 lb)				
Shipping weight	:				
Glass:	6.3 kg (14 lb)				
Polycarbonate:	5.4 kg (12 lb)				
Mounting:	Stainless steel, wall and pole mounting bracket options Secondary retention standard				
Cable Entries:	Wall: (4) M25				
Terminals:	Stanchion, Wall: 0.5-4mm <sup>2</sup> x 5				

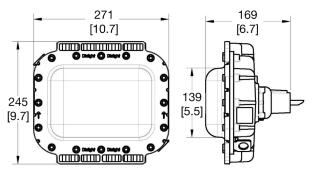
Specifications Specification Specif						
		Housing:	Copper-free aluminium			
Voltage options:	100-277 VAC 50/60Hz, 120-250 VDC	Lens:	Hard-coated polycarbonate			
		LONG.	Tempered glass			
Operating temp:	-40°C to +65°C	Finish:	Superior dual coat finish - Sealed polyester topcoat			
Power factor:	>0.9	CRI:	80			
THD:	<20%		5000K (cool white)			
			4000K (neutral white)			
Surge protection:	6kV / 3kA combination wave, as per IEEE C62.41, line-line and line-ground	CCT:	2700K (neutral white)			
			Amber			

	Comparison	
	Warranty	L70
Dialight LED Area Light	10yr	>300,000
Metal Halide	1	15,000
High Pressure Sodium	1	20,000

Lumens	Wattage	lm/W	Mounting Heights
9,000	66	136	10m
5,700	40	143	<b>‡</b>
4,200	30	140	3m

# Dimensions — 272 — →





Dimension in mm [inches]

WARNING - INSTALLATION & SECONDARY RETENTION. Use of any Dialight products without proper installation (including secondary retention / netting) and periodic inspections could cause severe injury or death. Dialight recommends that all installations should use secondary retention / netting (appropriate to the installation environment) where applicable. It is the exclusive responsibility of the contractor, installer and/or end-user to: (a) determine the suitability of the product for its intended application; and, (b) ensure that the product is safely installed (with secondary retention / netting where appropriate) and in compliance with all applicable laws and regulations. To the extent permissible under applicable laws, Dialight disclaims all liability for personal injury and/or other damage resulting from any dislodgment or other dislocation of its products.

# Vigilant® LED Area Light - CE

## **Australia Order Codes**

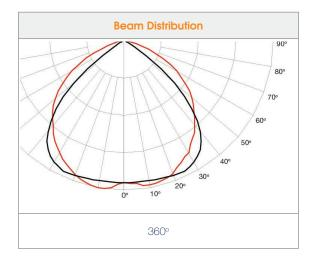
Current Part Number	Historic Part Number	Fixture Lumens	Wattage	lm/W	Voltage	Colour Temperature (CCT)	Lens	Beam Distribution	Mounting Options
	CE - 4000K Models								
ALE5BN27DBWMGN	STW9C2NEU	6,500	52	125	100-277 VAC, 120-250 VDC	4000K (neutral white)	Polycarbonate	360°	316 stainless steel adjustable bracket
ALE5BN27DWNUGN	STW9C2NW45EU	6,500	52	125	100-277 VAC, 120-250 VDC	4000K (neutral white)	Polycarbonate	360°	45° wall mount
ALE5BN27DSNUGN	STW9C2NS45EU	6,500	52	125	100-277 VAC, 120-250 VDC	4000K (neutral white)	Polycarbonate	360°	45° stanchion mount
ALE5BN29E	DBWMGN	8,100	66	123	100-277 VAC, 120-250 VDC	4000K (neutral white)	Polycarbonate	360°	316 stainless steel adjustable bracket
ALE7BN29E	DBWMGN	8,800	66	123	100-277 VAC, 120-250 VDC	4000K (neutral white)	Glass	360°	316 stainless steel adjustable bracket
	CE - 2700K Models								
ALE5BW27DWNUGN	STW9C2NEU	6,100	52	117	100-277 VAC, 120-250 VDC	2700K (neutral white)	Polycarbonate	360°	316 stainless steel adjustable bracket
ALE5BW27DWNUGN	STW9C2NW45EU	6,100	52	117	100-277 VAC, 120-250 VDC	2700K (neutral white)	Polycarbonate	360°	45° wall mount
ALE5BW27DSNUGN	STW9C2NS45EU	6,100	52	117	100-277 VAC, 120-250 VDC	2700K (neutral white)	Polycarbonate	360°	45° stanchion mount
				CE	- Amber Mode	ls			
ALEABN29E	DBWMGN	4,050	66	61	100-277 VAC, 120-250 VDC	Amber	Polycarbonate	360°	316 stainless steel adjustable bracket
ALEABN270	DBWMGN	3,250	52	63	100-277 VAC, 120-250 VDC	Amber	Polycarbonate	360°	316 stainless steel adjustable bracket
ALEABN27[	DSNUGN	3,250	52	63	100-277 VAC, 120-250 VDC	Amber	Polycarbonate	360°	45° stanchion mount
ALEABN270	DWNUGN	3,250	52	63	100-277 VAC, 120-250 VDC	Amber	Polycarbonate	360°	45° wall mount
ALEABN270	OWNUGN	3,250	52	63	100-277 VAC, 120-250 VDC	Amber	Polycarbonate	360°	45° wall mount

#### All values typical unless otherwise stated (tolerance +/- 10%).

Part numbers listed in **bold** are typically available in stock.

Please see made to order options page 39 for more models available.

Historical part number provided for reference only. For performance characteristics of historical product, please contact your local representative.



DISCLAIMER. All product information provided is, to the best of Dialight's knowledge, accurate as of the date of publication. When ordering, refer to <a href="www.dialight.com">www.dialight.com</a> for current versions of: (a) relevant product documentation (including the relevant product data sheets); (b) Dialight terms and conditions of sale; and, (c) the relevant product warranty. To the extent that any contract is deemed formed between Dialight and the purchaser of Dialight products and/or an end-user, versions of documents available at <a href="www.dialight.com">www.dialight.com</a> as at the date of sale shall be the versions incorporated therein. In the event of any discrepancy between this document or information provided at <a href="www.dialight.com">www.dialight.com</a>, the latter shall prevail.

# Vigilant® LED Area Light - UL

## **Technical Specifications**



Ratings and Certifications
• 10 year warranty
• L70 >300,000 hours @ 65°C ambient
• UL
• IP66 / 67 / 69
<ul> <li>IK07 (glass lens) / IK10 (polycarbonate lens)</li> </ul>
0-10 V dimming as standard

\*All features not available on every model. Please refer to product part number pages for model specifics.

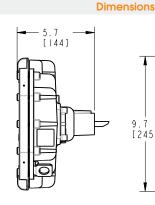
Mechanical Information						
Fixture weight:						
Glass:	5.4 kg (12 lb)					
Polycarbonate:	4.5 kg (10 lb)					
Shipping weight:						
Glass:	6.3 kg (14 lb)					
Polycarbonate:	5.4 kg (12 lb)					
Mounting:	Stainless steel, wall and pole mounting bracket options					
	Secondary retention standard					

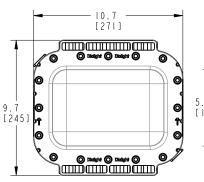
<b>Specifications</b>						
		Housing:	Copper-free aluminium			
Voltage options:	100-277 VAC 50/60Hz, 120-250 VDC	Lens:	Hard-coated polycarbonate			
			Tempered glass			
Operating temp:	-40°C to +65°C	Finish:	Superior dual coat finish - Sealed polyester topcoat			
Power factor:	>0.9	CRI:	80			
THD:	<20%		5000K (cool white)			
Surge protection:	6kV, 2 Ohm line-line and line-ground	CCT:	4000K (neutral white)			
	okv, z Orim iine-iine and iine-ground		2700K (warm white)			

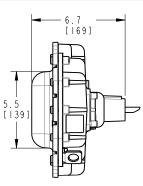
Comparison						
	Warranty	L70				
Dialight LED Area Light	10yr	>300,000				
Metal Halide	1	15,000				
High Pressure Sodium	1	20,000				

Lumens	Wattage	lm/W	Mounting Heights
9,000	66	136	10m
5,700	40	143	<b>‡</b>
4,200	30	140	3m

# 9.7 [246]







Dimension in inches [mm]

WARNING - INSTALLATION & SECONDARY RETENTION. Use of any Dialight products without proper installation (including secondary retention / netting) and periodic inspections could cause severe injury or death. Dialight recommends that all installations should use secondary retention / netting (appropriate to the installation environment) where applicable. It is the exclusive responsibility of the contractor, installer and/or end-user to: (a) determine the suitability of the product for its intended application; and, (b) ensure that the product is safely installed (with secondary retention / netting where appropriate) and in compliance with all applicable laws and regulations. To the extent permissible under applicable laws, Dialight disclaims all liability for personal injury and/or other damage resulting from any dislodgment or other dislocation of its products.

# Vigilant® LED Area Light - UL

## **Asia Order Codes**

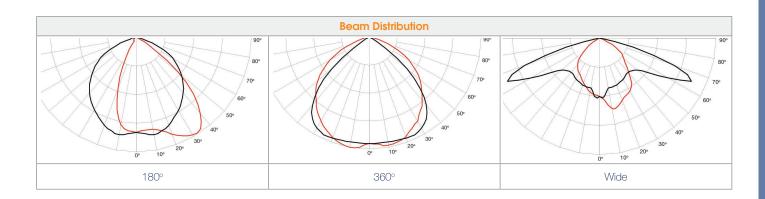
Current Part Number	Historic Part Number	Fixture Lumens	Wattage	lm/W	Voltage	Colour Temperature (CCT)	Lens	Beam Distribution	Mounting Options
UL - 4000K Models									
ALU5BN23DBWNGN	STW3C2N	2,700	24	112.5	100-277 VAC, 120-250 VDC	4000K (neutral white)	Polycarbonate	360°	Stainless steel adjustable bracket
ALU5BN27DBWNGN	STW9C2N	6,500	52	125	100-277 VAC, 120-250 VDC	4000K (neutral white)	Polycarbonate	360°	Stainless steel adjustable bracket
ALU7BN29DBWNGN	STW3C2N	8,800	66	133	100-277 VAC, 120-250 VDC	4000K (neutral white)	Glass	360°	Stainless steel adjustable bracket
ALU5AN27DVNNGN	STW4C2NW01	6,400	52	123	100-277 VAC, 120-250 VDC	4000K (neutral white)	Polycarbonate	180°	Wall mount
ALU5BN27DVNNGN	STW5C2NW01	6,500	52	125	100-277 VAC, 120-250 VDC	4000K (neutral white)	Polycarbonate	360°	Wall mount
ALU5WN27DVNNGN	STW5C2NW01	6,500	52	125	100-277 VAC, 120-250 VDC	4000K (neutral white)	Polycarbonate	Wide	Wall mount
ALU5BN27DWNUGN	STW9C2NW45	6,500	52	125	100-277 VAC, 120-250 VDC	4000K (neutral white)	Polycarbonate	360°	Wall mount 45°
ALU5BN29DV	VNUGN	8,100	66	123	100-277 VAC, 120-250 VDC	4000K (neutral white)	Polycarbonate	360°	Wall mount 45°
ALU5BN27D	SNUGN	8,100	66	123	100-277 VAC, 120-250 VDC	4000K (neutral white)	Polycarbonate	360°	Stanchion mount 45°
				UL	2700K Model	s			
ALU5BW23DBWNGN	STW3C2N	2,500	24	104	100-277 VAC, 120-250 VDC	2700K (neutral white)	Polycarbonate	360°	Stainless steel adjustable bracket
ALU5BW27DBWNGN	STW9C2N	6,100	52	117	100-277 VAC, 120-250 VDC	2700K (neutral white)	Polycarbonate	360°	Stainless steel adjustable bracket
ALU5BW27DWNUGN	STW9C2NW45	6,100	52	117	100-277 VAC, 120-250 VDC	2700K (neutral white)	Polycarbonate	360°	Wall mount 45°
ALU5BW27DSNUGN	STW9C2NS45	6,100	52	117	100-277 VAC, 120-250 VDC	2700K (neutral white)	Polycarbonate	360°	Stanchion mount 45°

#### All values typical unless otherwise stated (tolerance +/- 10%).

Part numbers listed in **bold** are typically available in stock.

Please see made to order options page 39 for more models available.

Historical part number provided for reference only. For performance characteristics of historical product, please contact your local representative.



DISCLAIMER. All product information provided is, to the best of Dialight's knowledge, accurate as of the date of publication. When ordering, refer to <a href="www.dialight.com">www.dialight.com</a> for current versions of: (a) relevant product data sheets); (b) Dialight terms and conditions of sale; and, (c) the relevant product warranty. To the extent that any contract is deemed formed between Dialight and the purchaser of Dialight products and/or an end-user, versions of documents available at <a href="www.dialight.com">www.dialight.com</a> as at the date of sale shall be the versions incorporated therein. In the event of any discrepancy between this document or information provided at <a href="www.dialight.com">www.dialight.com</a>, the latter shall prevail.

# Vigilant® LED Area Light - CE/UL

## **Accessories**



#### ALxxxx2xDNNxGN

 Adjustable mounting bracket



#### ALxxxx2xDVNxGN

• 0° wall mount



#### ALxxxx2xDSNxGN

45° stanchion mount



#### ALxxxx2xDYNxGN

• 35mm slip-fit pole mount



#### ALxxxx2xDWNxGN

• 45° wall mount



#### Certified to: UL 50E • CSA C22.2 No. 94.2-07

#### **HZXSTAN100S**

• 1.00" (1.315" Pole OD) slip-fit stanchion mount

#### **HZXSTAN125S**

• 1.25" (1.660" Pole OD) slip-fit stanchion mount

#### HZXSTAN052S

• 52mm slip-fit stanchion mount

#### **HZXSTAN200S**

• 2.00" (2.375" Pole OD) slip-fit stanchion mount

#### **HZXSTAN100T**

• 1.00" (1.315" Pole OD) NPT-threaded stanchion mount

#### **HZXSTAN125T**

• 1.25" (1.660" Pole OD) NPT-threaded stanchion mount

#### HZXSTAN150T

• 1.50" (1.900" Pole OD) NPT-threaded stanchion mount

#### **HZXSTAN200T**

• 2.00" (2.375" Pole OD) NPT-threaded stanchion mount



#### HZXW3

• 316 stainless steel bracket

#### HZXW7

Aluminum bracket



#### **HZXSAFECBLS**

• Safety cable kit



#### HZXW4

• 316 stainless steel bracket with 1.5" pipe clamp

#### HZXW8

• Aluminum bracket with 1.5" pipe clamp

DISCLAIMER. All product information provided is, to the best of Dialight's knowledge, accurate as of the date of publication. When ordering, refer to <a href="www.dialight.com">www.dialight.com</a> for current versions of: (a) relevant product data sheets); (b) Dialight terms and conditions of sale; and, (c) the relevant product warranty. To the extent that any contract is deemed formed between Dialight and the purchaser of Dialight products and/or an end-user, versions of documents available at <a href="www.dialight.com">www.dialight.com</a> as at the date of sale shall be the versions incorporated therein. In the event of any discrepancy between this document or information provided at <a href="www.dialight.com">www.dialight.com</a>, the latter shall prevail.

# Vigilant® LED Area Light - CE/UL

## **Ordering Options**

#### **Product Type**

Area Light

#### CCT & CRI

Cool White 5000K - 80 CRI

Neutral White 4000K - 80 CRI

Warm White 2700K - 80 CRI

Amber

#### Certification

UL 1598/A, CSA 22.2 No. 250

CE / RCM

Lens Material

Glass - Clear

Polycarbonate - Diffused

#### **Operating Voltage**

100-277 VAC, 120-250 VDC

#### **Lumen Type**

3,001 - 4,000 Lumens

4,001 - 5,000 Lumens

5,001 - 6,000 Lumens

6,001 - 7,000 Lumens

8,001 - 9,000 Lumens

#### **Mounting Options**

Retro-fit Adapter

Universal Mounting Adapter (UMA)

#### Appleton Mercmaster III

Swivel Bracket, Locking 0°-90° 316 Stainless Steel

Crouse-Hinds - Champ

GE Filtr-Gard

Thomas & Betts Hazlux

Killark Certilite & Certilite V

Appleton Mercmaster II

3/4" NPT

45° Stanchion Mount

UMA - Mounting Hub

0° Wall Mount

45° Wall Mount

34mm Conveyor Mount

\*Retro-fit adapters are for use with UL certified products.

#### Hardware Accessorie

Junction Box with 4mm Push Type Terminals

10 ft (3 meter) Power Cable for Mounting Options

#### Coatings

Gray (RAL 7040)

#### **Beam Distribution**

180°

360°

Wide

#### Controls

Dimming (0-10 VDC)

DISCLAIMER. All product information provided is, to the best of Dialight's knowledge, accurate as of the date of publication. When ordering, refer to <a href="www.dialight.com">www.dialight.com</a> for current versions of: (a) relevant product data sheets); (b) Dialight terms and conditions of sale; and, (c) the relevant product warranty. To the extent that any contract is deemed formed between Dialight and the purchaser of Dialight products and/or an end-user, versions of documents available at <a href="www.dialight.com">www.dialight.com</a> as at the date of sale shall be the versions incorporated therein. In the event of any discrepancy between this document or information provided at <a href="www.dialight.com">www.dialight.com</a>, the latter shall prevail.

# Vigilant® LED Conveyor Light - CE/UL

## **Technical Specifications**



Mechani	Mechanical Information					
Eistura waighti	Polycarb - 6.8 kg (15 lb)					
Fixture weight:	Glass - 8.2kg (18 lb)					
Chinning waight	Polycarb - 7.7 kg (17 lb)					
Shipping weight:	Glass - 9.1 kg (20 lb)					
	34mm slip-fit stanchion mount					
Mounting:	Secondary retention standard					
Cable Entries:	M25 x 4					
Terminals:	0.50 - 4.0mm <sup>2</sup> x 5					

Ratings and Certifications	
• 10 year warranty	
• L70 >300,000 hours @ 65°C ambient	
• RCM / CE / ENEC	
• IP66 / 67	
• IK07 (glass lens) / IK10 (polycarbonate lens)	

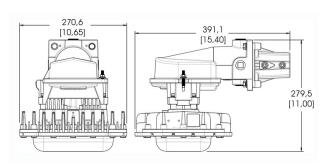
\*All features not available on every model. Please refer to product part number pages for model specifics.

<b>Specifications</b>							
	100-277 VAC 50/60Hz,	Housing:	Copper-free aluminium				
Voltage options:	120-250 VDC	Lens:	Hard-coated polycarbonate				
		Lens.	Tempered glass				
Operating temp:	-40°C to +65°C	Finish:	Superior dual coat finish - Sealed polyester topcoat - Chemical-resistant epoxy primer				
Power factor: >0.9		CRI:	80				
THD:	<20%		5000K (cool white)				
	6kV / 3kA combination wave, as	CCT:	4000K (neutral white)				
Surge protection:	per IEEE C62.41, line-line and line-ground	CCT:	2700K (warm white)				
			Amber				

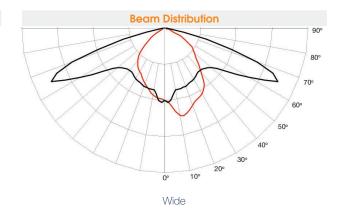
Comparison						
	Warranty	L70				
Dialight LED Conveyor Light	10yr	>300,000				
High Pressure Sodium	1	24,000				
Metal Halide	1	15,000				

Lumens	Wattage	lm/W	Mounting Heights
6,700	64	105	Up to 6m

#### **Dimensions**



Dimension in mm [inches]





34mm Slip-Fit Stanchion Mount Junction Box

WARNING - INSTALLATION & SECONDARY RETENTION. Use of any Dialight products without proper installation (including secondary retention / netting) and periodic inspections could cause severe injury or death. Dialight recommends that all installations should use secondary retention / netting (appropriate to the installation environment) where applicable. It is the exclusive responsibility of the contractor, installer and/or end-user to: (a) determine the suitability of the product for its intended application; and, (b) ensure that the product is safely installed (with secondary retention / netting where appropriate) and in compliance with all applicable laws and regulations. To the extent permissible under applicable laws, Dialight disclaims all liability for personal injury and/or other damage resulting from any dislodgment or other dislocation of its products.

# Vigilant® LED Conveyor Light - CE/UL

## **Australia & Asia Order Codes**

Current Part Number	Historic Part Number	Fixture Lumens	Wattage	lm/W	Voltage	Colour Temperature (CCT)	Lens	Beam Distribution	
	Australia Models								
ALE5WN27DYNVGN	STWYC2N-CV34	6,500	64	103	100-277 VAC, 120-250 VDC	4000K (neutral white)	Polycarbonate	Wide	
ALE5WW27DYNVGN	STWYC2N-CV34	6,000	64	95	100-277 VAC, 120-250 VDC	2700K (warm white)	Polycarbonate	Wide	
ALEAWN27	DYNVGN	3,250	64	51	100-277 VAC, 120-250 VDC	Amber	Polycarbonate	Wide	

Current Part Number	Historic Part Number	Fixture Lumens	Wattage	lm/W	Voltage	Colour Temperature (CCT)	Lens	Beam Distribution		
	Asia Models									
ALU5WN27DYNVGN	STWYC2N-CV34	6,500	64	103	100-277 VAC, 120-250 VDC	4000K (neutral white)	Polycarbonate	Wide		
ALU5WW27DYNVGN	STWYC2N-CV34	6,000	64	95	100-277 VAC, 120-250 VDC	2700K (warm white)	Polycarbonate	Wide		

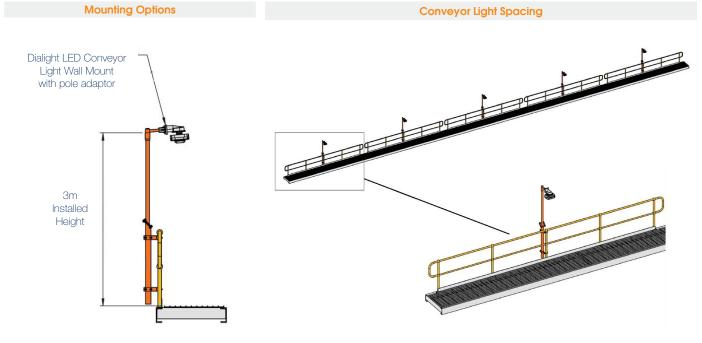
#### All values typical unless otherwise stated (tolerance +/- 10%).

Part numbers listed in **bold** are typically available in stock.

Part numbers listed in the table above are neutral white. For cool white models, replace the 6th character with a  $\underline{\mathbf{C}}$ .

Historical part number provided for reference only. For performance characteristics of historical product, please contact your local representative.





DISCLAIMER. All product information provided is, to the best of Dialight's knowledge, accurate as of the date of publication. When ordering, refer to <a href="www.dialight.com">www.dialight.com</a> for current versions of: (a) relevant product data sheets); (b) Dialight terms and conditions of sale; and, (c) the relevant product warranty. To the extent that any contract is deemed formed between Dialight and the purchaser of Dialight products and/or an end-user, versions of documents available at <a href="www.dialight.com">www.dialight.com</a> as at the date of sale shall be the versions incorporated therein. In the event of any discrepancy between this document or information provided at <a href="www.dialight.com">www.dialight.com</a>, the latter shall prevail.

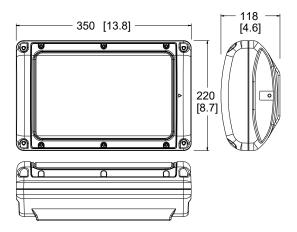
# Vigilant® LED Bulkhead - CE/RCM

## **Technical Specifications**



#### **Certifications & Ratings**

- 10 year warranty
- CE/RCM
- IP66/67
- IK10
- L70 > 150,00 hours @ 65°C (149°F) ambient



Dimensions in mm (inches)

#### **Mechanical Information:**

Fixture weights:

Standard models: 6.3 kg (13.8 lb)

Battery backup models: 7.7 kg (17 lb)

Shipping weights:

Standard models: 7 kg (15.4 lb)

Battery backup models: 8.4 kg (18.5 lb)

Cable entry: (2) M20 - optional (4) M20

**Materials:** 

Housing: A360 Die-cast aluminium

Finish: Superior dual coat finish

- Sealed polyester topcoat

- Epoxy primer

Lens: Polycarbonate clear

Polycarbonate diffused (optional)

Hardware: 316 Stainless Steel

#### **Electrical Specifications:**

Operating voltage:

Standard models: 100-277 VAC / 120-250 VDC

Battery backup models: 230/240 VAC

Operating temperature:

Standard models:  $-40^{\circ}\text{C}$  to  $+65^{\circ}\text{C}$  ( $-40^{\circ}\text{F}$  to  $+149^{\circ}\text{F}$ ) Battery backup models:  $-20^{\circ}\text{C}$  to  $+55^{\circ}\text{C}$  ( $-4^{\circ}\text{F}$  to  $+131^{\circ}\text{F}$ )

**Surge protection:** Tested to IEC 61000-4-5

6kV/3kA, 1.2/50, 8/20us Combination Wave Line-line and line-ground

**THD:** < 18% **Power factor:** > 0.9

**Dimming:** DALI 1.0 and 2.0

0-10 VDC continuous dimming to <10%

#### **Battery Backup Models: (integral battery)**

Battery duration\* (circular optic, clear lens):

6.5k lumen outputs: 180 mins ~ 900 lm

90 mins ~ 1100 lm 60 mins ~ 1140 lm

180 mins ~ 800 lm 90 mins ~ 1100 lm

60 mins ~ 1140 lm

Expected battery life: 4 years

#### **Photometric Information:**

Lumen output\*: 3,000 & 6,500 lm (white light)

**CRI:** > 80 (white light) **CCT:** 5000K (cool white)
4000K (neutral white)

All values typical unless otherwise stated (tolerance +/- 10%)

\* @ 25°C ambient

3k lumen outputs:

WARNING - INSTALLATION & SECONDARY RETENTION. Use of any Dialight products without proper installation (including secondary retention / netting) and periodic inspections could cause severe injury or death. Dialight recommends that all installations should use secondary retention / netting (appropriate to the installation environment) where applicable. It is the exclusive responsibility of the contractor, installer and/or end-user to: (a) determine the suitability of the product for its intended application; and, (b) ensure that the product is safely installed (with secondary retention / netting where appropriate) and in compliance with all applicable laws and regulations. To the extent permissible under applicable laws, Dialight disclaims all liability for personal injury and/or other damage resulting from any dislodgment or other dislocation of its products.

# Vigilant® LED Bulkhead - CE/RCM

## **Australia & Asia Order Codes**

#### **Australia**

Part Number	Fixture Lumens	Wattage	lm/W	Voltage CCT		Lens	Beam Distribution			
Standard Models with Flush Bracket										
BHE-4BN2-3NFN-VGN	3,200	22	149	100-277 VAC / 120-250 VDC	4000K (neutral white)	Clear Polycarbonate	Circular			
BHE-4BN2-6NFN-VGN	6,700	45	149	100-277 VAC / 120-250 VDC	4000K (neutral white)	Clear Polycarbonate	Circular			
BHE-4UN2-3NFN-VGN	3,100	22	144	100-277 VAC / 120-250 VDC	4000K (neutral white)	Clear Polycarbonate	Ultra-Wide (Type 1)			
BHE-4UN2-6NFN-VGN	6,400	45	142	100-277 VAC / 120-250 VDC	4000K (neutral white)	Clear Polycarbonate	Ultra-Wide (Type 1)			
			Battery	Backup Models wi	th Flush Bracket					
BHE-4BNG-3NFN-VGF	3,200	25	128	230/240 VAC	4000K (neutral white)	Clear Polycarbonate	Circular			
BHE-4BNG-6NFN-VGF	6,700	48	140	230/240 VAC	4000K (neutral white)	Clear Polycarbonate	Circular			
BHE-4UNG-3NFN-VGF	3,100	25	124	230/240 VAC	4000K (neutral white)	Clear Polycarbonate	Ultra-Wide (Type 1)			
BHE-4UNG-6NFN-VGF	6,400	48	133	230/240 VAC	4000K (neutral white)	Clear Polycarbonate	Ultra-Wide (Type 1)			

All values typical unless otherwise stated (tolerance +/- 10%).

Part numbers listed in **bold** are typically available in stock.

#### **Asia**

Part Number	Fixture Lumens	Wattage	lm/W	Voltage CCT		Lens	Beam Distribution			
Standard Models with Flush Bracket										
BHE-4BC2-3NFN-VGN	3,200	22	149	100-277 VAC / 120-250 VDC	5000K (cool white)	Clear Polycarbonate	Circular			
BHE-4BC2-6NFN-VGN	6,700	45	149	100-277 VAC / 120-250 VDC	5000K (cool white)	Clear Polycarbonate	Circular			
BHE-4UC2-3NFN-VGN	3,100	22	144	100-277 VAC / 120-250 VDC	5000K (cool white)	Clear Polycarbonate	Ultra-Wide (Type 1)			
BHE-4UC2-6NFN-VGN	6,400	45	142	100-277 VAC / 120-250 VDC	5000K (cool white)	Clear Polycarbonate	Ultra-Wide (Type 1)			
			Battery	/ Backup Models w	ith Flush Bracket					
BHE-4BCG-3NFN-VGG	3,200	25	128	230/240 VAC	5000K (cool white)	Clear Polycarbonate	Circular			
BHE-4BCG-6NFN-VGG	6,700	48	140	230/240 VAC	5000K (cool white)	Clear Polycarbonate	Circular			
BHE-4UCG-3NFN-VGG	3,100	25	124	230/240 VAC	5000K (cool white)	Clear Polycarbonate	Ultra-Wide (Type 1)			
BHE-4UCG-6NFN-VGG	6,400	48	133	230/240 VAC	5000K (cool white)	Clear Polycarbonate	Ultra-Wide (Type 1)			

All values typical unless otherwise stated (tolerance +/- 10%).

DISCLAIMER. All product information provided is, to the best of Dialight's knowledge, accurate as of the date of publication. When ordering, refer to <a href="https://www.dialight.com">www.dialight.com</a> for current versions of: (a) relevant product data sheets); (b) Dialight terms and conditions of sale; and, (c) the relevant product warranty. To the extent that any contract is deemed formed between Dialight and the purchaser of Dialight products and/or an end-user, versions of documents available at <a href="https://www.dialight.com">www.dialight.com</a> as at the date of sale shall be the versions incorporated therein. In the event of any discrepancy between this document or information provided at <a href="https://www.dialight.com">www.dialight.com</a>, the latter shall prevall.

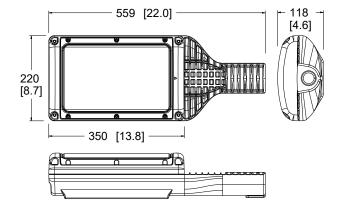
# Vigilant® LED Bulkhead - Pole Mount Model - CE/RCM

## **Technical Specifications**



#### **Certifications & Ratings**

- 10 year warranty
- CE/RCM
- IP66/67
- IK10
- L70 > 150,00 hours @ 65°C (149°F) ambient



Dimensions in mm (inches)

#### **Mechanical Information:**

Fixture weights:

Standard models: 8.1 kg (17.9 lb)

Battery backup models: 9 kg (19.7 lb)

Shipping weights:

Standard models: 8.8 kg (19.4 lb)

Battery backup models: 9.7 kg (20.4 lb)

Cable entry: (1) M25 Spigot entry size: 35mm ID

**Materials:** 

Housing: A360 Die-cast aluminium

Finish: Superior dual coat finish
- Sealed polyester topcoat

- Epoxy primer

Lens: Polycarbonate clear

Polycarbonate diffused (optional)

Hardware: 316 Stainless Steel

#### **Electrical Specifications:**

Operating voltage:

Standard models: 100-277 VAC / 120-250 VDC

Battery backup models: 230/240 VAC

Operating temperature:

 $\begin{array}{ll} \mbox{Standard models:} & -40\mbox{°C to } +65\mbox{°C (-}40\mbox{°F to } +149\mbox{°F)} \\ \mbox{Battery backup models:} & -20\mbox{°C to } +55\mbox{°C (-}4\mbox{°F to } +131\mbox{°F)} \\ \end{array}$ 

**Surge protection:** Tested to IEC 61000-4-5

6kV/3kA, 1.2/50, 8/20us Combination Wave Line-line and line-ground

**THD:** < 18% **Power factor:** > 0.9

**Dimming:** DALI 1.0 and 2.0

0-10 VDC continuous dimming to <10%

#### **Battery Backup Models: (integral battery)**

**Battery duration\* (circular optic, clear lens):** 6.5k lumen outputs: 180 mins ~ 900 lm

180 mins ~ 900 lm 90 mins ~ 1100 lm

60 mins ~ 1140 lm 3k lumen outputs: 180 mins ~ 800 lm

90 mins ~ 1100 lm 60 mins ~ 1140 lm

Expected battery life: 4 years

#### **Photometric Information:**

Lumen output\*: 3,000 & 6,500 lm (white light)

**CRI:** > 80 (white light) **CCT:** 5000K (cool white)
4000K (neutral white)

All values typical unless otherwise stated (tolerance +/- 10%)

\* @ 25°C ambient

WARNING - INSTALLATION & SECONDARY RETENTION. Use of any Dialight products without proper installation (including secondary retention / netting) and periodic inspections could cause severe injury or death. Dialight recommends that all installations should use secondary retention / netting (appropriate to the installation environment) where applicable. It is the exclusive responsibility of the contractor, installer and/or end-user to: (a) determine the suitability of the product for its intended application; and, (b) ensure that the product is safely installed (with secondary retention / netting where appropriate) and in compliance with all applicable laws and regulations. To the extent permissible under applicable laws, Dialight disclaims all liability for personal injury and/or other damage resulting from any dislodgment or other dislocation of its products.

# Vigilant® LED Bulkhead - Pole Mount Model - CE/RCM

## **Australia & Asia Order Codes**

#### **Australia**

Part Number	Fixture Lumens	Wattage	lm/W	Voltage CCT		Lens	Beam Distribution			
Pole Mount Models										
BPE-4BN2-3NNN-VGN	3,200	22	149	100-277 VAC / 120-250 VDC	4000K (neutral white)	Clear Polycarbonate	Circular			
BPE-4BN2-6NNN-VGN	6,700	45	149	100-277 VAC / 120-250 VDC	4000K (neutral white)	Clear Polycarbonate	Circular			
BPE-4UN2-3NNN-VGN	3,100	22	144	100-277 VAC / 120-250 VDC	4000K (neutral white)	Clear Polycarbonate	Ultra-Wide (Type 1)			
BPE-4UN2-6NNN-VGN	6,400	45	142	100-277 VAC / 120-250 VDC	4000K (neutral white)	Clear Polycarbonate	Ultra-Wide (Type 1)			
			Pol	e Mount Battery Ba	ackup Models					
BPE-4BNG-3NNN-VGF	3,200	25	128	230/240 VAC	4000K (neutral white)	Clear Polycarbonate	Circular			
BPE-4BNG-6NNN-VGF	6,700	48	140	230/240 VAC	4000K (neutral white)	Clear Polycarbonate	Circular			
BPE-4UNG-3NNN-VGF	3,100	25	124	230/240 VAC	4000K (neutral white)	Clear Polycarbonate	Ultra-Wide (Type 1)			
BPE-4UNG-6NNN-VGF	6,400	48	133	230/240 VAC	4000K (neutral white)	Clear Polycarbonate	Ultra-Wide (Type 1)			

All values typical unless otherwise stated (tolerance +/- 10%). Part numbers listed in **bold** are typically available in stock.

### Asia

Part Number	Fixture Lumens	Wattage	lm/W	Voltage CCT		Lens	Beam Distribution			
Pole Mount Models										
BPE-4BC2-3NNN-VGN	3,200	22	149	100-277 VAC / 120-250 VDC	5000K (cool white)	Clear Polycarbonate	Circular			
BPE-4BC2-6NNN-VGN	6,700	45	149	100-277 VAC / 120-250 VDC	5000K (cool white)	Clear Polycarbonate	Circular			
BPE-4UC2-3NNN-VGN	3,100	22	144	100-277 VAC / 120-250 VDC	5000K (cool white)	Clear Polycarbonate	Ultra-Wide (Type 1)			
BPE-4UC2-6NNN-VGN	6,400	45	142	100-277 VAC / 120-250 VDC	5000K (cool white)	Clear Polycarbonate	Ultra-Wide (Type 1)			
			Po	le Mount Battery B	ackup Models					
BPE-4BCG-3NNN-VGG	3,200	25	128	230/240 VAC	5000K (cool white)	Clear Polycarbonate	Circular			
BPE-4BCG-6NNN-VGG	6,700	48	140	230/240 VAC	5000K (cool white)	Clear Polycarbonate	Circular			
BPE-4UCG-3NNN-VGG	3,100	25	124	230/240 VAC	5000K (cool white)	Clear Polycarbonate	Ultra-Wide (Type 1)			
BPE-4UCG-6NNN-VGG	6,400	48	133	230/240 VAC	5000K (cool white)	Clear Polycarbonate	Ultra-Wide (Type 1)			

All values typical unless otherwise stated (tolerance +/- 10%).

DISCLAIMER. All product information provided is, to the best of Dialight's knowledge, accurate as of the date of publication. When ordering, refer to <a href="www.dialight.com">www.dialight.com</a> for current versions of: (a) relevant product data sheets); (b) Dialight terms and conditions of sale; and, (c) the relevant product warranty. To the extent that any contract is deemed formed between Dialight and the purchaser of Dialight products and/or an end-user, versions of documents available at <a href="www.dialight.com">www.dialight.com</a> as at the date of sale shall be the versions incorporated therein. In the event of any discrepancy between this document or information provided at <a href="www.dialight.com">www.dialight.com</a>, the latter shall prevail.

# **DuroSite® LED Floodlight - CE/UL**

## **Technical Specifications**

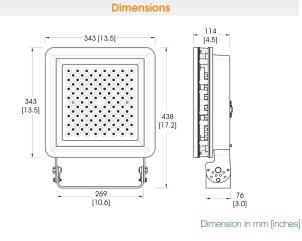


Mechanical Information								
Fixture weight:	13.6 kg (30 lb)							
Shipping weight:	15.4 kg (34 lb)							
Mounting:	304 stainless steel trunnion mounting bracket included							
Woulding.	Secondary retention standard							
Cable Entries:	(2) M20 x 1.5mm							
Terminals:	0.5-4mm <sup>2</sup> x 3 via integrated junction box							

Ratings and Certifications
• 10 year warranty
• L70 >150,000 hours @ 25°C ambient
• CE/RCM/UL
• IP66 / 67
• IK07 (glass lens)

\*All features not available on every model. Please refer to product part number pages for model specifics.

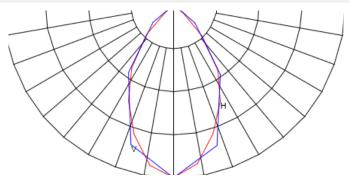
Specifications									
Voltage options:	100-277 VAC, 50/60Hz	Housing:	Die cast aluminium						
		Lens:	Tempered glass						
		Lens.	Polycarbonate						
Operating temp:	Operating temp: -40°C to +65°C	Finish:	Superior dual coat finish - Sealed polyester topcoat - Chemical-resistant epoxy primer						
Power factor:	>0.9	CRI:	70						
TUD.	<20%	CCT:	5000K (cool white)						
THD:	<20%	001.	4000K (neutral white)						
Surge protection:	6kV line-to-line, 6kV line-to-	6kV line-to-line, 6kV line-to-ground							



Lumens	Wattage	lm/W	Mounting Heights
15,000	135	111	15m
14,750	135	109	
14,500	140	104	
13,500	140	96	
11,500	106	108	
11,250	106	106	
11,000	106	104	
10,750	106	101	Ţ
10,500	106	99	▼

	Comparison	
	Warranty	L70
Dialight LED Floodlight	10yr	>150,000
Metal Halide	1	15,000
High Pressure Sodium	1	20,000

#### **Beam Distribution**



Field Angle = 115°

WARNING - INSTALLATION & SECONDARY RETENTION. Use of any Dialight products without proper installation (including secondary retention / netting) and periodic inspections could cause severe injury or death. Dialight recommends that all installations should use secondary retention / netting (appropriate to the installation environment) where applicable. It is the exclusive responsibility of the contractor, installer and/or end-user to: (a) determine the suitability of the product for its intended application; and, (b) ensure that the product is safely installed (with secondary retention / netting where appropriate) and in compliance with all applicable laws and regulations. To the extent permissible under applicable laws, Dialight disclaims all liability for personal injury and/or other damage resulting from any dislodgment or other dislocation of its products.

# **DuroSite® LED Floodlight - CE/UL**

## **Australia & Asia Order Codes**

Current Part Number	Historic Part Number	Fixture Lumens	Wattage	lm/W	Voltage	Colour Temperature (CCT)	Lens	Beam Distribution
FLE76B2BNTNNGN	FLE466MC4NG	15,000	135	111	100-277 VAC	5000K (cool white)	Tempered Glass	NEMA 6
FLE76N2BNTNNGN	FLE466MN4NG	14,250	135	105	100-277 VAC	4000K (neutral white)	Tempered Glass	NEMA 6
FLE46B2BNTNNGN	FLE466MC4NP	14,000	135	104	100-277 VAC	5000K (cool white)	Polycarbonate	NEMA 6
FLE46N2BNTNNGN	FLE466MN4NP	13,250	135	98	100-277 VAC	4000K (neutral white)	Polycarbonate	NEMA 6

#### All values typical unless otherwise stated (tolerance +/- 10%).

Part numbers listed in **bold** are typically available in stock.

Part numbers listed in the table above are neutral white. For cool white models, replace the 8th character with a  $\underline{\mathbf{c}}$ .

Historical part number provided for reference only. For performance characteristics of historical product, please contact your local representative.



DISCLAIMER. All product information provided is, to the best of Dialight's knowledge, accurate as of the date of publication. When ordering, refer to <a href="www.dialight.com">www.dialight.com</a> for current versions of: (a) relevant product data sheets); (b) Dialight terms and conditions of sale; and, (c) the relevant product warranty. To the extent that any contract is deemed formed between Dialight and the purchaser of Dialight products and/or an end-user, versions of documents available at <a href="www.dialight.com">www.dialight.com</a> as at the date of sale shall be the versions incorporated therein. In the event of any discrepancy between this document or information provided at <a href="www.dialight.com">www.dialight.com</a>, the latter shall prevail.

# **DuroSite® LED Linear - CE/UL**

## **Technical Specifications**



Mechanical Information					
Fixture weight:					
1.22m:	5.9 kg (13 lb)				
0.61m:	4.5 kg (10 lb)				
Shipping weight:					
1.22m:	8.2 kg (18 lb)				
0.61m:	6.8 kg (15 lb)				
Mounting:	(4) M25 openings Factory-installed 316 stainless steel swivel bracket - LPXW4				
	Secondary retention option available				
Cable Entries:	(4) M25 x 1.5				
Terminals:	0.5-4mm <sup>2</sup> x 3 via integrated junction box				

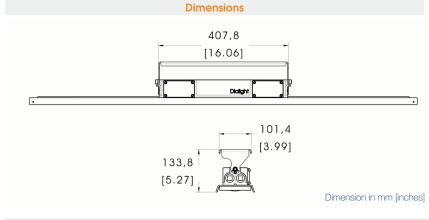
Ratings and Certifications
• 5 year warranty
• L70 >100,000 hours @ 25°C ambient
• CE / ENEC / ROM / UL
• IP66 / 67

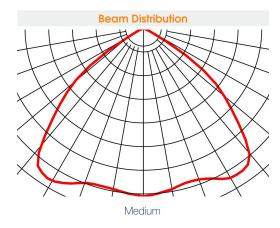
 $^*\!\text{All}$  features not available on every model. Please refer to product part number pages for model specifics.

Specifications						
Voltage options:	100-277 VAC	Housing:	Copper-free aluminium			
	Lens:		Polycarbonate diffused			
Operating temp:	-40°C to +65°C	Finish:	Superior dual coat finish - Sealed polyester topcoat - Chemical-resistant epoxy primer			
Power factor:	>0.9	CRI:	80			
THD:	<20%	CCT	5000K (cool white)			
Surge protection:	EN 61000-4-5 4 kV line-to-line, 4 kV line-to-ground	CCT:	4000K (neutral white)			

Comparison					
	Warranty	L70			
Dialight LED Linear	5yr	>100,000			
Fluorescent	1	24,000			

Lumens	Wattage	Lm/W	Mounting Heights
6,700	66	102	6m
			<b>‡</b>
3,300	33	100	3m






#### **Mounting Options**







Top Mount - LPXW4 (included)

WARNING - INSTALLATION & SECONDARY RETENTION. Use of any Dialight products without proper installation (including secondary retention / netting) and periodic inspections could cause severe injury or death. Dialight recommends that all installations should use secondary retention / netting (appropriate to the installation environment) where applicable. It is the exclusive responsibility of the contractor, installer and/or end-user to: (a) determine the suitability of the product for its intended application; and, (b) ensure that the product is safely installed (with secondary retention / netting where appropriate) and in compliance with all applicable laws and regulations. To the extent permissible under applicable laws, Dialight disclaims all liability for personal injury and/or other damage resulting from any dislodgment or other dislocation of its products.

# **DuroSite® LED Linear - CE/UL**

## **Australia & Asia Order Codes**

Current Part Number	Historic Part Number	Fixture Lumens	Wattage	lm/W	Voltage	Colour Temperature (CCT)	Lens	Beam Distribution
LPE3N4B2W	LPE3C4D2P	3,300	33	100	100-277 VAC	4000K (neutral white)	Diffused polycarbonate	Medium
LPE3N4H2W	LPE3C4M2P	6,700	66	102	100-277 VAC	4000K (neutral white)	Diffused polycarbonate	Medium

#### All values typical unless otherwise stated (tolerance +/- 10%).

Part numbers listed in **bold** are typically available in stock.

Part numbers listed in the table above are neutral white. For cool white models, replace the 5th character with a  $\underline{\mathbf{c}}$ .

Historical part number provided for reference only. For performance characteristics of historical product, please contact your local representative.



#### LPXW4LP

 316 stainless steel low profile mounting bracket, can be angled at 0° and 15°



#### LPXW4 (included)

 316 stainless steel mounting bracket, can be angled at 0°, 30°, 45°, 60°, & 90°



#### **LTXENDCAPKIT**

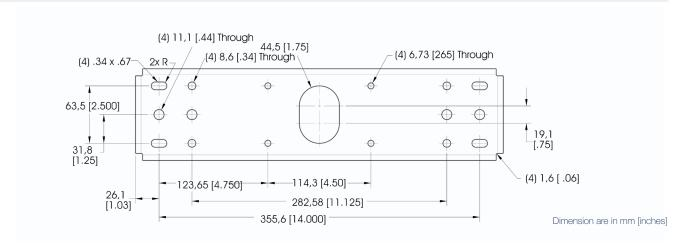
 304 stainless steel chain mount and secondary retention bracket



#### **LTXSAFEKIT**

 Stainless steel safety cable kit for secondary retention

#### LPXW4 Mounting Bracket Dimensions



DISCLAIMER. All product information provided is, to the best of Dialight's knowledge, accurate as of the date of publication. When ordering, refer to <a href="www.dialight.com">www.dialight.com</a> for current versions of: (a) relevant product data sheets); (b) Dialight terms and conditions of sale; and, (c) the relevant product warranty. To the extent that any contract is deemed formed between Dialight and the purchaser of Dialight products and/or an end-user, versions of documents available at <a href="www.dialight.com">www.dialight.com</a> as at the date of sale shall be the versions incorporated therein. In the event of any discrepancy between this document or information provided at <a href="www.dialight.com">www.dialight.com</a>, the latter shall prevail.



## **Technical Specifications**





Ratings and Certifications					
• 5 year warranty					
• CE / RCM / UL					
• IP66 / 67					
Amber or green models available					
Emergency models available					

\*All features not available on every model. Please refer to product part number pages for model specifics.

#### **Mechanical Information** Fixture weight: 22W/34W: 4.5 kg (10 lb) 24W/36W: 5.4 kg (12 lb) All cable entries are drilled and tapped Cable Entries: M20 (standard) Secondary Mounting: retention not available 0.5-4mm<sup>2</sup> x 3 Terminals: via integrated junction box

<b>Specifications</b>					
Voltage options:		Housing:	Copper-free aluminium		
Standard & A	mber Models	Power factor:	>0.9		
22W:	100-277 VAC or 24-48 VDC	THD:	<20%		
34W:	100-277 VAC	Lens:	High impact resistant clear glass or frosted glass		
Emergency M	Models	Finish:	Superior dual coat finish - Sealed polyester topcoat - Chemical-resistant epoxy primer		
24W:	90-132 VAC or 207-264 VAC	CRI:	70		
36W:	207-264 VAC		5650K (cool white)		
Operating to	amp:	CCT:	4300K (neutral white)		
Operating to	anp.		Green		
Standard & A	mbar Madale		Amber		
Stariuaru & A	TIDE MODES	Emergency Models			
22W:	-40°C to +60°C	Battery			
34W:	-40°C to +50°C	24W:	3.6V 4Ah NiMH		
Emergency Models		34W:	3.6V 10Ah NiMH		
24W:	-0°C to +50°C (-20°C options available)	Expected Battery Life:	4 years		
34W:	-0°C to +40°C (-20°C options available)	Battery Duration:	@ 25°C ambient - est. >3 hours		
Surge protection: EN 61000-4-5 1kV line to line, 2kV line to ground					

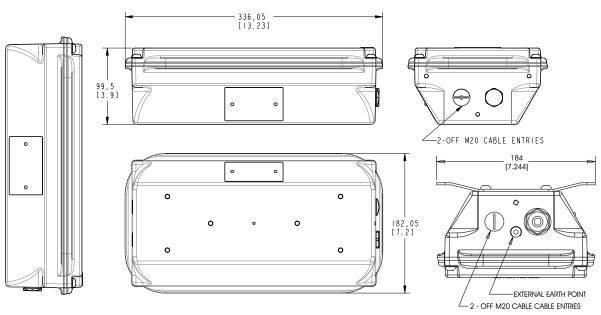
Comparison						
	Warranty	L70				
Dialight LED Bulkhead	5yr	>100,000				
Metal Halide	1	15,000				
High Pressure Sodium	1	20,000				
Fluorescent	1	24,000				

Standard Models						
Lumens	Wattage	lm/W	Mounting Heights			
2,250	34	66	6m			
1,200	22	55	3m			

WARNING - INSTALLATION & SECONDARY RETENTION. Use of any Dialight products without proper installation (including secondary retention / netting) and periodic inspections could cause severe injury or death. Dialight recommends that all installations should use secondary retention / netting (appropriate to the installation environment) where applicable. It is the exclusive responsibility of the contractor, installer and/or end-user to: (a) determine the suitability of the product for its intended application; and, (b) ensure that the product is safely installed (with secondary retention / netting where appropriate) and in compliance with all applicable laws and regulations. To the extent permissible under applicable laws, Dialight disclaims all liability for personal injury and/or other damage resulting from any dislodgment or other dislocation of its products.

## **Dimensional Drawings**

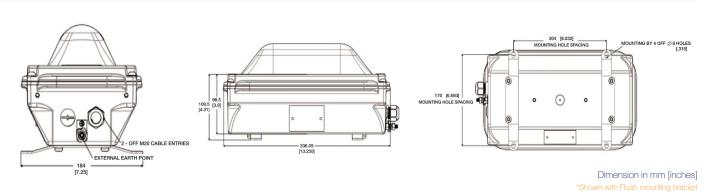
#### **Dimensions - Standard**



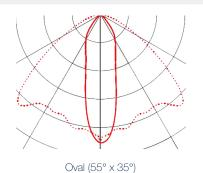
Dimension in mm [inches]

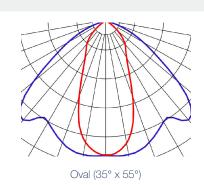
\*2-off cable entries on shower models

#### **Dimensions - Emergency Shower Safe Model**



#### **Beam Distribution**

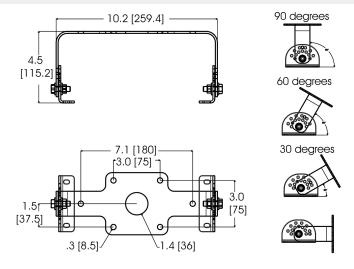




DISCLAIMER. All product information provided is, to the best of Dialight's knowledge, accurate as of the date of publication. When ordering, refer to <a href="www.dialight.com">www.dialight.com</a> for current versions of: (a) relevant product data sheets); (b) Dialight terms and conditions of sale; and, (c) the relevant product warranty. To the extent that any contract is deemed formed between Dialight and the purchaser of Dialight products and/or an end-user, versions of documents available at <a href="www.dialight.com">www.dialight.com</a> as at the date of sale shall be the versions incorporated therein. In the event of any discrepancy between this document or information provided at <a href="www.dialight.com">www.dialight.com</a>, the latter shall prevail.

## **Dimensional Drawings**

#### WP-BRKT-SS-ADJ



WP-STMB-LG00-XX





Standard Option

Remove last "E" from part code

Option "R"

Option "H"



2 Entries One Side, 1 Entry Opposite Side.

2 Entries One Side

code and replace with R

Remove last E in the part 2 Entries One Side, 2 Entries Opposite Side and 1 Entry in the Rear. Replace last  $\underline{\mathbf{E}}$  in the part code with an  $\underline{\mathbf{H}}$ .

DISCLAIMER. All product information provided is, to the best of Dialight's knowledge, accurate as of the date of publication. When ordering, refer to <a href="www.dialight.com">www.dialight.com</a> for current versions of: (a) relevant product data sheets); (b) Dialight terms and conditions of sale; and, (c) the relevant product warranty. To the extent that any contract is deemed formed between Dialight and the purchaser of Dialight products and/or an end-user, versions of documents available at <a href="www.dialight.com">www.dialight.com</a> as at the date of sale shall be the versions incorporated therein. In the event of any discrepancy between this document or information provided at <a href="www.dialight.com">www.dialight.com</a>, the latter shall prevail.

## **Australia & Asia Order Codes**

Current Part Number	Historic Part Number	Fixture Lumens	Wattage	lm/W	Voltage	Colour Temperature (CCT)	Lens	Beam Distribution
			Stand	lard Mod	lels - 100-277 V	AC		
WP-4N3H-FLGCE	WP-4N3H-FLGC	1,150	22	52	100-277 VAC	4300K (neutral white)	Tempered glass	Oval (35° x 55°)
WP-5N3H-NLGCE	WP-5N3H-NLGC	1,150	22	52	100-277 VAC	4300K (neutral white)	Tempered glass	Oval (55° x 35°)
WP-4N3L-FLGCE	WP-4N3L-FLGC	2,125	34	63	100-277 VAC	4300K (neutral white)	Tempered glass	Oval (35° x 55°)
WP-4N3L-FLGFE	WP-4N3L-FLGC	2,000	34	60	100-277 VAC	4300K (neutral white)	Frosted glass	Diffused
WP-5N3L-NLGCE	WP-5N3L-NLGC	2,025	34	60	100-277 VAC	4300K (neutral white)	Tempered glass	Oval (55° x 35°)
	Emergency Models - 207-264 VAC							
WE-4N4H-FLGCE	WE-4N4H-FLGC	1,150	24	48	207-264 VAC	4300K (neutral white)	Tempered glass	Oval (35° x 55°)
WE-5N4H-NLGCE	WE-5N4H-NLGC	1,150	24	48	207-264 VAC	4300K (neutral white)	Tempered glass	Oval (55° x 35°)
WE-4N4L-FLGCE	WE-4N4L-FLGC	2,125	36	59	207-264 VAC	4300K (neutral white)	Tempered glass	Oval (35° x 55°)
WE-5N4L-NLGCE	WE-5N4L-NLGC	2,025	36	56	207-264 VAC	4300K (neutral white)	Tempered glass	Oval (55° x 35°)
		En	nergency S	hower S	afe Models - 23	0/240 VAC		
WE-0G4H-FLGDE	WE-0G4H-FLGD		24		230/240 VAC	Green	Polycarbonate dome	Diffused
Amber Models								
WP-5A3H-NLGCE	WP-5A3H-NLGC		24		100-277 VAC	Amber	Tempered glass	Oval (55° x 35°)
WE-5A4H-NLGCE	WE-5A4H-NLGC		24		207-264 VAC	Amber	Tempered glass	Oval (55° x 35°)

#### All values typical unless otherwise stated (tolerance +/- 10%).

Part numbers listed in **bold** are typically available in stock.

Part numbers listed in the table above are neutral white. For cool white models, replace the 4th character with a C.

Historical part number provided for reference only. For performance characteristics of historical product, please contact your local representative.



#### WP-BRKT-SS-ADJ

- 316 stainless steel adjustable bracket
- Includes self-tapping screws



#### WP-STMB-LG00-10

 Non-threaded 50mm bore straight stanchion mounting bracket



#### WPX-000799-BATT

- 4Ah 3.6V battery module for 22W
- · Replacement battery kit
- Battery Backup models

#### WPX-001500-BATT

- 10Ah 3.6V battery module for 34W
- Battery Backup models



#### WP-BRKT-LG-PF

- · Pipe and flush bracket
- Includes self-tapping screws



#### WP-STMB-LG25

 Non-threaded 50mm 25° stanchion mounting bracket



#### WP-STMB-LG85-50

 Non-threaded bore 34mm diameter

#### Also available:

#### WP-BRKT-F-KIT

- Flush mounting brackets
- Bracket to fixture hardware
- Includes (2) brackets in 304 stainless steel and stainless mounting hardware

#### WP-BRKT-SS-30

- 30° angle mounting brackets
- Bracket to fixture hardware
- Includes (2) brackets in 304 stainless steel and stainless mounting hardware

DISCLAIMER. All product information provided is, to the best of Dialight's knowledge, accurate as of the date of publication. When ordering, refer to <a href="www.dialight.com">www.dialight.com</a> for current versions of: (a) relevant product data sheets); (b) Dialight terms and conditions of sale; and, (c) the relevant product warranty. To the extent that any contract is deemed formed between Dialight the purchaser of Dialight products and/or an end-user, versions of documents available at <a href="www.dialight.com">www.dialight.com</a> as at the date of sale shall be the versions incorporated therein. In the event of any discrepancy between this document or information provided at <a href="www.dialight.com">www.dialight.com</a>, the latter shall prevail.

# SafeSite® LED High Bay - IECEx/ATEX

## **Technical Specifications**











Ratings and Certifications				
• 10 year warranty	• CE / ENEC / RCM			
• IP66 • IECEx / ATEX Zone 1, 21				
• RoHS compliant • IECEx / ATEX Zone 2, 22				
• L70 >150,000 hours @ 25°C ambient				

<sup>\*</sup>All features not available on every model. Please refer to product part number pages for model specifics.

Mechanical Information						
Fixture	14.1 kg (31 lb) w/ 3m SWB fixed cable					
weight:	15.4 kg (34 lb) w/ junction box					
Mountings	Aluminum or stainless steel stirrup mounting bracket (included)					
Mounting:	Secondary retention option available					
Wiring options:	Factory fitted junction terminal box with 2 off M25 x 1.5mm or M20 x 1.5 mm cable entries or 3m SWB cable					
Terminals:	0,5-4mm <sup>2</sup> x 6 on junction box models					

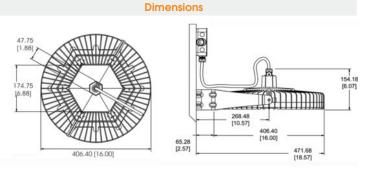
	Specifications							
Voltage options:	100-277 VAC, 120-250 VDC	Housing:	Copper-free aluminium					
Operating temp:	-40°C to +60°C	Lens:	Tempered glass (optional fragment retention available)					
Power factor:	>0.9	Finish:	Superior dual coat finish - Sealed polyester topcoat - Chemical-resistant epoxy primer					
THD:	<20%	CRI:	80 typical					
Surge protection:	Protection devices capable of handling up to 6kV. Tested for 6kV/2 ohm combination wave, as per IEEE C62.41,	CCT:	5000K (cool white) 4000K (neutral white)					
line-line and line-ground	2700K (warm white)							

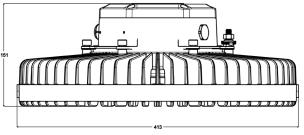
Comparison							
	Warranty	L70	T-Rating				
Dialight LED High Bay	10yr	>150,000	T4				
Metal Halide	1	15,000	T2				
High Pressure Sodium	1	20,000	T2A				

**Beam Distribution** 

Lumens	Wattage	lm/W	Mounting Heights
20,810	148	141	12m
			<b>†</b>
7,870	58	136	5m

Medium





Dimension in mm [inches]

WARNING - INSTALLATION & SECONDARY RETENTION. Use of any Dialight products without proper installation (including secondary retention / netting) and periodic inspections could cause severe injury or death. Dialight recommends that all installations should use secondary retention / netting (appropriate to the installation environment) where applicable. It is the exclusive responsibility of the contractor, installer and/or end-user to: (a) determine the suitability of the product for its intended application; and, (b) ensure that the product is safely installed (with secondary retention / netting where appropriate) and in compliance with all applicable laws and regulations. To the extent permissible under applicable laws, Dialight disclaims all liability for personal injury and/or other damage resulting from any dislodgment or other dislocation of its products.

# SafeSite® LED High Bay - IECEx/ATEX

## **Australia & Asia Order Codes**

Current Part Number	Historic Part Number	Fixture Lumens	Wattage	lm/W	Voltage	Colour Temperature (CCT)	Lens	Beam Distribution
	IECEx Standard Cabled Models							
HEA7MN2ADA-WNGN	HEA9MN4DN-BCG	7,870	58	136	100-277 VAC, 120-250 VDC	Neutral White 4000K	Clear Tempered Glass	Medium
HEA7MN2BDA-WNGN	HEA9MN4GN-BCG	10,570	77	137	100-277 VAC, 120-250 VDC	Neutral White 4000K	Clear Tempered Glass	Medium
HEA7MN2CDA-WNGN	HEA9MN4KN-BCG	15,890	113	141	100-277 VAC, 120-250 VDC	Neutral White 4000K	Clear Tempered Glass	Medium
HEA7MN2EDA-WNGN	HEA9MN4PN-BCG	20,810	148	141	100-277 VAC, 120-250 VDC	Neutral White 4000K	Clear Tempered Glass	Medium
			IECEx Sta	ndard Ju	nction Box Mod	dels		
HWA7MN2ADA-NNGN	HEA9MN4DN-KCG	7,870	58	136	100-277 VAC, 120-250 VDC	Neutral White 4000K	Clear Tempered Glass	Medium
HWA7MN2BDA-NNGN	HEA9MN4GN-KCG	10,570	77	137	100-277 VAC, 120-250 VDC	Neutral White 4000K	Clear Tempered Glass	Medium
HWA7MN2CDA-NNGN	HEA9MN4KN-KCG	15,890	113	141	100-277 VAC, 120-250 VDC	Neutral White 4000K	Clear Tempered Glass	Medium
HWA7MN2EDA-NNGN	HEA9MN4PN-KCG	20,810	148	141	100-277 VAC, 120-250 VDC	Neutral White 4000K	Clear Tempered Glass	Medium
		IE	CEx Hydro	gen Area	Junction Box N	Models		
HEH9MN4KN-KCG	HEH9MC4PN-JNG	16,000	144	111	100-277 VAC, 120-250 VDC	Neutral White 4000K	Clear Tempered Glass	Medium
HEH9MN4PN-KCG	HEH9MC4PN-JNG	23,500	212	111	100-277 VAC, 120-250 VDC	Neutral White 4000K	Clear Tempered Glass	Medium
			CID2 S	Standard	Cabled Models			
HED7MN2ADN-WNGN	HEDGMC4DN-SNG	11,000	80	138	100-277 VAC, 120-250 VDC	Neutral White 4000K	Clear Tempered Glass	Medium
HED7MN2BDN-WNGN	HEDGMC4GN-SNG	13,750	102	135	100-277 VAC, 120-250 VDC	Neutral White 4000K	Clear Tempered Glass	Medium
HED7MN2CDN-WNGN	HEDGMC4KN-SNG	18,750	129	145	100-277 VAC, 120-250 VDC	Neutral White 4000K	Clear Tempered Glass	Medium
HED7MN2EDN-WNGN	HEDGMC4PN-SNG	26,000	186	140	100-277 VAC, 120-250 VDC	Neutral White 4000K	Clear Tempered Glass	Medium

#### All values typical unless otherwise stated (tolerance +/- 10%).

Part numbers listed in **bold** are typically available in stock.

Part numbers listed in the table above are neutral white. For cool white models, replace the 6th character with a  $\underline{\mathbf{C}}$ .

Part numbers listed in the table above are neutral white. For warm white models, replace the 6th character with a W.

Historical part number provided for reference only. For performance characteristics of historical product, please contact your local representative.



#### HBXW3-SSL-316M

• 316 stainless steel bracket



#### HBXW3

• Aluminium swivel bracket (included with fixture)



#### HBXSBDK

Sand blast kit (dome lens)
 HBXSBDL

Sacrificial dome lens



#### **HBXSBK**

Sand blast kit (flat lens)

**HBXSBL** 

Sacrificial flat lens

DISCLAIMER. All product information provided is, to the best of Dialight's knowledge, accurate as of the date of publication. When ordering, refer to <a href="www.dialight.com">www.dialight.com</a> for current versions of: (a) relevant product data sheets); (b) Dialight terms and conditions of sale; and, (c) the relevant product warranty. To the extent that any contract is deemed formed between Dialight and the purchaser of Dialight products and/or an end-user, versions of documents available at <a href="www.dialight.com">www.dialight.com</a> as at the date of sale shall be the versions incorporated therein. In the event of any discrepancy between this document or information provided at <a href="www.dialight.com">www.dialight.com</a>, the latter shall prevail.

# SafeSite® LED Floodlight - IECEx/ATEX - CE [EG] [68] (8









## **Technical Specifications**



Ratings and Certifications						
• 10 year warranty	• CE / ENEC / RCM					
• IP66	• IECEx / ATEX Zone 1, 21					
• RoHS compliant • IECEx / ATEX Zone 2, 22						
• L70 >150,000 hours @ 25°C ambient						

<sup>\*</sup>All features not available on every model. Please refer to product part number pages for model specifics.

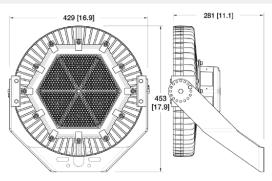
Mechanical Information					
Fixture weight:	15.4 kg (34 lb)				
Mounting:	316 stainless steel mounting bracket (included)				
	Secondary retention option available				
Cable Entries:	(2) M25 x 1.5mm				
Terminals:	0,5-4mm <sup>2</sup> x 6				

	Specifications							
Valtage entioner	100-277 VAC, 120-250 VDC	Housing:	Copper-free aluminum					
Voltage options:	100-277 VAC, 120-230 VDC	Lens:	Tempered glass (optional fragment retention available)					
Operating temp:	-40°C to +60°C	Finish:	Superior dual coat finish - Sealed polyester topcoat - Chemical-resistant epoxy primer					
Power factor:	>0.9	CRI:	80 typical					
THD:	<20%		5000K (cool white)					
Surge protection:	Protection devices capable of handling up to 6kV. Tested for 6kV/2 ohm combination wave	CCT:	4000K (neutral white)					
ourge protection.	urge protection: 6kV/2 ohm combination wave, as per IEEE C62.41, line-line and line-ground		2700K (warm white)					

Comparison							
	Warranty	L70	T-Rating				
Dialight LED Floodlight	10yr	>150,000	T4				
Metal Halide	1	15,000	T2				
High Pressure Sodium	1	20,000	T2A				

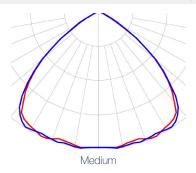
Lumens	Wattage	lm/W	Mounting Heights
20,810	148	141	12m
15,890	113	141	<b>∀</b> 5m

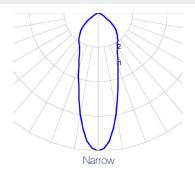
#### **Dimensions**



Dimension in mm (inches)

#### **Beam Distribution**





WARNING - INSTALLATION & SECONDARY RETENTION. Use of any Dialight products without proper installation (including secondary retention / netting) and periodic inspections could cause severe injury or death. Dialight recommends that all installations should use secondary retention / netting (appropriate to the installation environment) where applicable. It is the exclusive responsibility of the contractor, installer and/or end-user to: (a) determine the suitability of the product for its intended application; and, (b) ensure that the product is safely installed (with secondary retention / netting where appropriate) and in compliance with all applicable laws and regulations. To the extent permissible under applicable laws, Dialight disclaims all liability for personal injury and/or other damage resulting from any dislodgment or other dislocation of its products.

# SafeSite® LED Floodlight - IECEx/ATEX - CE

## **Australia & Asia Order Codes**

Current Part Number	Historic Part Number	Fixture Lumens	Wattage	lm/W	Voltage	Colour Temperature (CCT)	Lens	Beam Distribution
				Standa	ard Models			
FSA7MN2CDV-NNGN	FLA9MN4KN-KNG	15,890	113	141	100-277 VAC, 120-250 VDC	Neutral White 4000K	Clear Tempered Glass	Medium
FSA7NN2CDV-NNGN	FLA9NN4KN-KNG	15,890	113	141	100-277 VAC, 120-250 VDC	Neutral White 4000K	Clear Tempered Glass	Narrow
FSA7MN2EDV-NNGN	FLA9MN4PN-KNG	20,810	148	141	100-277 VAC, 120-250 VDC	Neutral White 4000K	Clear Tempered Glass	Medium
FSA7NN2EDV-NNGN	FLA9NN4PN-KNG	20,810	148	141	100-277 VAC, 120-250 VDC	Neutral White 4000K	Clear Tempered Glass	Narrow
				Hydrog	gen Models			
FLH9MN4KN-KNG	FLH9MC4KN-KNG	16,000	144	111	100-277 VAC	Neutral White 4000K	Clear Tempered Glass	Medium
FLH9NN4KN-KNG	FLH9NC4KN-KNG	16,000	144	111	100-277 VAC	Neutral White 4000K	Clear Tempered Glass	Narrow
FLH9MN4PN-KNG	FLH9MC4PN-KNG	23,500	212	111	100-277 VAC	Neutral White 4000K	Clear Tempered Glass	Medium
FLH9NN4PN-KNG	FLH9NC4PN-KNG	23,500	212	111	100-277 VAC	Neutral White 4000K	Clear Tempered Glass	Narrow

#### All values typical unless otherwise stated (tolerance +/- 10%).

Part numbers listed in **bold** are typically available in stock.

Part numbers listed in the table above are neutral white. For cool white models, replace the 6th character with a Q.

Historical part number provided for reference only. For performance characteristics of historical product, please contact your local representative.



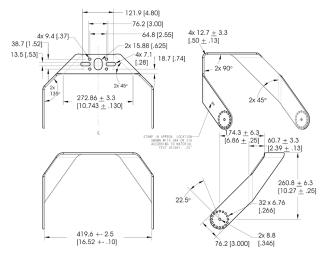
#### HBXW3-SSL-316FT

• 316 stainless steel forward throw bracket



#### HZXCBL2

• Stainless steel safety cable kit



Dimension in mm (inches)



#### HBXSBDK

- Sand blast kit (dome lens) **HBXSBDL**
- Sacrificial dome lens



#### **HBXSBK**

- Sand blast kit (flat lens)
- **HBXSBL**

Sacrificial flat lens

DISCLAIMER. All product information provided is, to the best of Dialight's knowledge, accurate as of the date of publication. When ordering, refer to <a href="www.dialight.com">www.dialight.com</a> for current versions of: (a) relevant product data sheets); (b) Dialight terms and conditions of sale; and, (c) the relevant product warranty. To the extent that any contract is deemed formed between Dialight and the purchaser of Dialight products and/or an end-user, versions of documents available at <a href="www.dialight.com">www.dialight.com</a> as at the date of sale shall be the versions incorporated therein. In the event of any discrepancy between this document or information provided at <a href="www.dialight.com">www.dialight.com</a>, the latter shall prevall.

# SafeSite® LED Floodlight - UL

## **Technical Specifications**



Ratings and Certifications							
• UL 844	• CID2 A,B,C,D	• IK07 (glass) / IK10 (polycarbonate)					
• UL 1598/A	• CIID1 E,F,G	10 year warranty					
• CSA C22.2 No.137-M81	• CIID2 F,G	• L70 rated for >100,000 hours					
• IP66/67	• CIII						

<sup>\*</sup>All features not available on every model. Please refer to product part number pages for model specifics.

Temperature Ratings						
Ambient Temperature Range T4A Temperature Code	Ambient Temperature Range T5 Temperature Code					
15,000 - 13,500lm models	11,500 - 10,750lm models					
-40°F to +149°F (-40°C to +65°C)	-40°F to +149°F (-40°C to +65°C)					

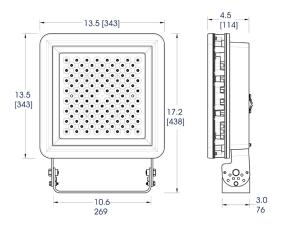
Mechanical	Information
Fixture weight:	30 lb (13.6 kg)
Shipping weight:	34 lb (15.4 kg)
Mounting:	304 Stainless steel trunnion mounting bracket included Secondary retention standard
EPA (Sq. ft)	1.66 sq. ft.
Entry:	(2) 3/4" NPT cable entries

<b>Specifications</b>								
		Housing:	Copper-free aluminum					
Voltage options:	100-277 VAC	Lens:	Tempered glass					
		Lens.	Polycarbonate					
Operating temp:	-40°F to +149°F (-40°C to +65°C)	CRI:	75					
Power factor:	>0.9	CCT:	5000K (cool white)					
THD:	<20%	CCI.	4000K (neutral white)					
Surge protection:	IEC 61000-4-5 6kV line-to-line , 6kV line-to-ground							

Comparison								
Warranty L70 T-Rating								
Dialight LED Floodlight	10yr	>100,000	T5					
Metal Halide	1	6,000	T2					
High Pressure Sodium	1	20,000	T2A					

Lumens	Wattage	lm/W	<b>Mounting Heights</b>
15,000	135	111	9m
14,750	135	109	<b>A</b>
13,500	140	96	
11,500	106	108	
11,250	106	106	
11,000	106	104	
10,750	106	101	<b>Y</b>
10.500	106	99	4.5m

#### **Dimensions**



Dimension in inches [mm]

WARNING - INSTALLATION & SECONDARY RETENTION. Use of any Dialight products without proper installation (including secondary retention / netting) and periodic inspections could cause severe injury or death. Dialight recommends that all installations should use secondary retention / netting (appropriate to the installation environment) where applicable. It is the exclusive responsibility of the contractor, installer and/or end-user to: (a) determine the suitability of the product for its intended application; and, (b) ensure that the product is safely installed (with secondary retention / netting where appropriate) and in compliance with all applicable laws and regulations. To the extent permissible under applicable laws, Dialight disclaims all liability for personal injury and/or other damage resulting from any dislodgment or other dislocation of its products.

# SafeSite® LED Floodlight - UL

#### **Asia Order Codes**

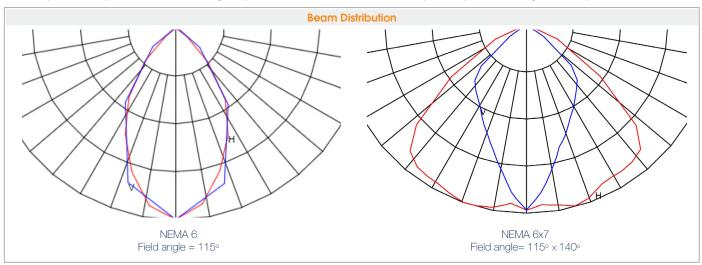
Current Part Number	Historic Part Number	Fixture Lumens	Wattage	lm/W	Voltage	Colour Temperature (CCT)	Lens	Beam Distribution
Class I, Div. 2 Models								
FLD466NN4NG	FLD444NC4NG	15,000	135	111	100-277 VAC	4000K (neutral white)	Tempered glass	NEMA 6 (115°)
FLD467NN4NG	FLD466NC4NG	14,750	135	109	100-277 VAC	4000K (neutral white)	Tempered glass	NEMA 6x7 (115° x 140°)

#### All values typical unless otherwise stated (tolerance +/- 10%).

Part numbers listed in **bold** are typically available in stock.

Part numbers listed in the table above are neutral white. For cool white models, replace the 8th character with a C.

Historical part number provided for reference only. For performance characteristics of historical product, please contact your local representative.





#### FLX-3RPA-20DB

 Reducer for 3" OD round pole top to 2-3/8" light mount

#### FLX-4RPA-20DB

 Reducer for 4" OD round pole top to 2-3/8" light mount



#### HZXCBL2

 Stainless steel safety cable kit



#### FLX-4SPA-20DB

 Internal tenon adapter for 4" square pole top to 2-3/8" light mount

#### FLX-5SPA-20DB

 5" square pole top to 2-3/8" light mount

#### FLX-6SPA-20DB

• 6" square pole top to 2-3/8" light mount



#### FLX-1TPT-20DB

 Tenon pole topper, 2-3/8" mount



#### FLX-1RAB-20DB

• Tenon pole topper, 2-3/8" mount



#### FLX-2RSR-20DB

 Round square round bracket for 2 lights, 2-3/8" mount, 21" spacing



#### FLX-2LBH-20DB

• Bull horn for 2 lights, 2-3/8" mount, 21" spacing



#### FLX-3LBH-20DB

• Bull horn for 3 lights, 2-3/8" mount, 21" spacing



#### FLX-3RSR-20DB

 Round square round bracket for 3 lights, 2-3/8" mount, 21" spacing



#### FLX-4LBH-20DB

 Bull horn for 4 lights, 2-3/8" mount, 21" spacing



#### FLX-4RBH-20DB

 Bull horn for 4 lights in star configuration, 2-3/8" mount, 21" spacing



#### FLX-4RSR-20DB

 Round square round bracket for 4 lights, 2-3/8" mount, 21" spacing

DISCLAIMER. All product information provided is, to the best of Dialight's knowledge, accurate as of the date of publication. When ordering, refer to <a href="https://www.dialight.com">www.dialight.com</a> for current versions of: (a) relevant product documentation (including the relevant product data sheets); (b) Dialight terms and conditions of sale; and, (c) the relevant product warranty. To the extent that any contract is deemed formed between Dialight the purchaser of Dialight products and/or an end-user, versions of documents available at <a href="https://www.dialight.com">www.dialight.com</a> as at the date of sale shall be the versions incorporated therein. In the event of any discrepancy between this document or information provided at <a href="https://www.dialight.com">www.dialight.com</a>, the latter shall prevail.

# SafeSite® LED Area Light - IECEx/ATEX









## **Technical Specifications**



Ratings and Certifications	
• CE (EN61547:2009, EN55015:2006)	• ATEX / IECEx Zones 1, 21
• Ex II 2GD Ex d IIC T4 Gb (Ta= -40°C to +65°C)	• ATEX / IECEx Zones 2, 22
• Ex t IIIC T135°C Db IP 6X (Ta = -40°C to +65°C)	• IP66
• Ex II 2GD Ex d IIC T5 Gb (Ta= -40°C to +42°C)	• IK08
• Ex t IIIC T100°C Db IP 6X (Ta = -40°C to +42°C)	• 5 year warranty
• L70 rated for 150,000+ hours @ 25°C ambient	
ABS Design Assessed #13-HS1043210C-PDA	

\*All features not available on every model. Please refer to product part number pages for model specifics.

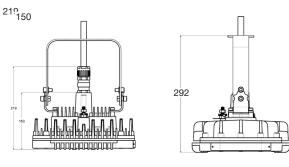
Mech	anical Information			
Eivtura waighti	<b>Zone 1, 21 -</b> 9.53 kg (21 lbs)			
Fixture weight:	Junction Box - 9.07 kg (20 lbs)			
Chinning weights	<b>Zone 1, 21 -</b> 10.43 kg (23 lbs)			
Shipping weight:	<b>Junction Box -</b> 9.98 kg (22 lbs)			
Mounting:	Supplied with stirrup mounting bracket			
Mounting.	Secondary retention standard			
Cabling	Zone 1, 21 - Factory installed 3 meter SWB cable			
Cabling:	<b>Junction Box -</b> Factory installed junction box			

Specifications Specification								
Voltage options:	100 - 277V AC, 50/60 Hz	Housing:	Copper free aluminium					
Operating temp:	-40°C to +65°C	Lens:	Toughened glass					
Power factor:	>0.9	CRI:	75					
THD:	<20%	CCT:	5000K (cool white)					
Surge protection:	1 kV line to line, 2 kV line to ground		4000K (neutral white)					

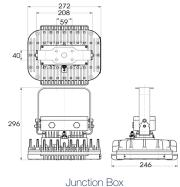
Comparison							
Warranty L70 T-Rati							
Dialight Area Light	5yr	>150,000	T5				
Metal Halide	1	15,000	T3				
High Pressure Sodium	1	20,000	T2A				

Lumens	Wattage	Lm/W	Mounting Heights
6,000	58	103	6m
			<b>‡</b>
2,000	22	91	3m

#### **Dimensions**







Dimension are in mm

WARNING - INSTALLATION & SECONDARY RETENTION. Use of any Dialight products without proper installation (including secondary retention / netting) and periodic inspections could cause severe injury or death. Dialight recommends that all installations should use secondary retention / netting (appropriate to the installation environment) where applicable. It is the exclusive responsibility of the contractor, installer and/or end-user to: (a) determine the suitability of the product for its intended application; and, (b) ensure that the product is safely installed (with secondary retention / netting where appropriate) and in compliance with all applicable laws and regulations. To the extent permissible under applicable laws, Dialight disclaims all liability for personal injury and/or other damage resulting from any dislodgment or other dislocation of its products.

# SafeSite® LED Area Light - IECEx/ATEX

## **Australia & Asia Order Codes**

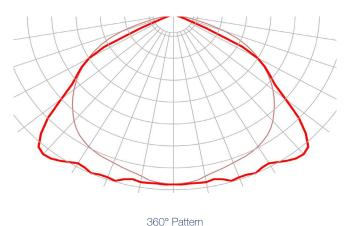
Current Part Number	Historic Part Number	Fixture Lumens	Wattage	lm/W	Voltage	Colour Temperature (CCT)	Lens	Beam Distribution	Mounting Options
	IECEx / ATEX Zone 1, 21								
HZA9C	2N	6,000	57	105	100-277 VAC	5000K (cool white)	Toughened glass	360°	Stirrup bracket
	IECEx / ATEX Zone 1, 21 with Junction Box								
HZJA5C	02N	5,100	47	109	100-277 VAC	5000K (cool white)	Toughened glass	360°	Junction box
HZJA9C	02N	6,000	57	105	100-277 VAC	5000K (cool white)	Tempered glass	360°	Junction box

All values typical unless otherwise stated (tolerance +/- 10%).

Part numbers listed in **bold** are typically available in stock.

Historical part number provided for reference only. For performance characteristics of historical product, please contact your local representative.

#### **Beam Distribution**



DISCLAIMER. All product information provided is, to the best of Dialight's knowledge, accurate as of the date of publication. When ordering, refer to <a href="www.dialight.com">www.dialight.com</a> for current versions of: (a) relevant product data sheets); (b) Dialight terms and conditions of sale; and, (c) the relevant product warranty. To the extent that any contract is deemed formed between Dialight and the purchaser of Dialight products and/or an end-user, versions of documents available at <a href="www.dialight.com">www.dialight.com</a> as at the date of sale shall be the versions incorporated therein. In the event of any discrepancy between this document or information provided at <a href="www.dialight.com">www.dialight.com</a>, the latter shall prevail.

# SafeSite® LED Area Light - UL 844 Class I, Div 2

## **Technical Specifications**





Ratings and Certifications
• 10 year warranty
• L70 >300,000 hours @ 65°C ambient
• UL
• IP66 / 67 / 69
• IK07 (glass lens) / IK10 (polycarbonate lens)
0-10 V dimming as standard

\*All features not available on every model. Please refer to product part number pages for model specifics.

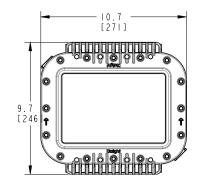
# Mechanical Information Fixture weight: Glass: 5.4 kg (12 lb) Polycarbonate: 4.5 kg (10 lb) Shipping weight: Glass: 6.3 kg (14 lb) Polycarbonate: 5.4 kg (12 lb) Stainless steel, wall and pole mounting bracket options Mounting: Secondary retention standard

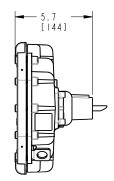
Specifications Specification Specifi						
		Housing:	Copper-free aluminium			
Voltage options:	100-277 VAC 50/60Hz, 120-250 VDC	Lens:	Hard-coated polycarbonate			
		Lens.	Tempered glass			
Operating temp:	-40°C to +65°C	Finish:	Superior dual coat finish - Sealed polyester topcoat			
Power factor:	>0.9	CRI:	80			
THD:	<20%		5000K (cool white)			
Surge protection:	614/ 2 Ohm line line and line ground	CCT:	4000K (neutral white)			
	6kV, 2 Ohm line-line and line-ground		2700K (warm white)			

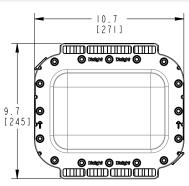
Comparison						
	Warranty	L70				
Dialight LED Area Light	10yr	>300,000				
Metal Halide	1	15,000				
High Pressure Sodium	1	20,000				

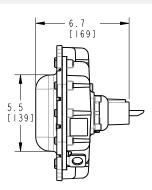
Lumens	Wattage	lm/W	<b>Mounting Heights</b>
9,000	66	136	10m
5,700	40	143	<b>‡</b>
4,200	30	140	3m

#### **Dimensions**

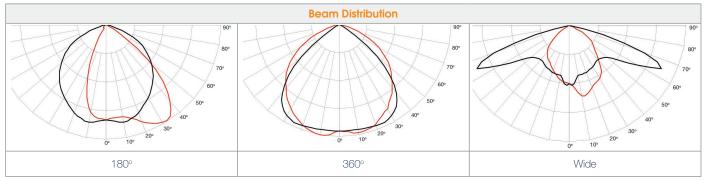








Dimension in inches [mm]



WARNING - INSTALLATION & SECONDARY RETENTION. Use of any Dialight products without proper installation (including secondary retention / netting) and periodic inspections could cause severe injury or death. Dialight recommends that all installations should use secondary retention / netting (appropriate to the installation environment) where applicable. It is the exclusive responsibility of the contractor, installer and/or end-user to: (a) determine the suitability of the product for its intended application; and, (b) ensure that the product is safely installed (with secondary retention / netting where appropriate) and in compliance with all applicable laws and regulations. To the extent permissible under applicable laws, Dialight disclaims all liability for personal injury and/or other damage resulting from any dislodgment or other dislocation of its products.

# SafeSite® LED Area Light - UL 844 Class I, Div 2

#### **Asia Order Codes**

Current Part Number	Historic Part Number	Fixture Lumens	Wattage	lm/W	Voltage	Colour Temperature (CCT)	Lens	Beam Distribution	Mounting Options
					Class I, Div. 1				
ALC7BN26DBWNGN	HZC9N2NDR	5,300	40	133	100-277 VAC, 120-250 VDC	4000K (neutral white)	Tempered glass	360°	316 stainless steel adjustable bracket
ALC7BC26DBWNGN	HZC9N2NDR	5,400	40	135	100-277 VAC, 120-250 VDC	5000K (cool white)	Tempered glass	360°	316 stainless steel adjustable bracket
	Class I, Div. 2								
ALD5BN26DNWNGN	HZD9N2N	5,100	40	127	100-277 VAC, 120-250 VDC	4000K (neutral white)	Polycarbonate	360°	3/4" NPT
ALD7WC27D	NWNGN	7,300	64	114	100-277 VAC, 120-250 VDC	5000K (cool white)	Tempered glass	Wide	3/4" NPT
ALD7BC29D	NWNGN	9,000	66	136	100-277 VAC, 120-250 VDC	5000K (cool white)	Tempered glass	360°	3/4" NPT
ALD5AN26DCNNGN	HZD8N2NC	4,900	40	122	100-277 VAC, 120-250 VDC	4000K (neutral white)	Tempered glass	180°	Crous Hinds - Champ adapter
Class 2, Div. 1									
ALF5BN26DANNGN	HZF5C2NA, HZF9C2NA	5,100	40	127	100-277 VAC, 120-250 VDC	5000K (cool white)	Polycarbonate	360°	Appleton Mercmaster III adapter

#### All values typical unless otherwise stated (tolerance +/- 10%).

Part numbers listed in **bold** are typically available in stock.

Part numbers listed in the table above are neutral white. For cool white models, replace the 6th character with a C.

Historical part number provided for reference only. For performance characteristics of historical product, please contact your local representative.



#### Certified to: UL 50E • CSA C22.2 No. 94.2-07

#### HZXSTAN100S

• 1.00" (1.315" Pole OD) slip-fit stanchion mount

#### HZXSTAN125S

• 1.25" (1.660" Pole OD) slip-fit stanchion mount

#### HZXSTAN052S

• 52mm slip-fit stanchion mount

#### **HZXSTAN200S**

• 2.00" (2.375" Pole OD) slip-fit stanchion mount

#### **HZXSTAN100T**

• 1.00" (1.315" Pole OD) NPT-threaded stanchion mount

#### HZXSTAN125T

• 1.25" (1.660" Pole OD) NPT-threaded stanchion mount

#### **HZXSTAN150T**

• 1.50" (1.900" Pole OD) NPT-threaded stanchion mount

#### **HZXSTAN200T**

• 2.00" (2.375" Pole OD) NPT-threaded stanchion mount



#### HZXW3

• 316 stainless steel bracket

#### H7XW7

· Aluminum bracket



#### **HZXSAFECBLS**

Safety cable kit



#### HZXW4

• 316 stainless steel bracket with 1.5" pipe clamp

#### HZXW8

• Aluminum bracket with 1.5" pipe clamp

DISCLAIMER. All product information provided is, to the best of Dialight's knowledge, accurate as of the date of publication. When ordering, refer to <a href="www.dialight.com">www.dialight.com</a> for current versions of: (a) relevant product data sheets); (b) Dialight terms and conditions of sale; and, (c) the relevant product warranty. To the extent that any contract is deemed formed between Dialight and the purchaser of Dialight products and/or an end-user, versions of documents available at <a href="www.dialight.com">www.dialight.com</a> as at the date of sale shall be the versions incorporated therein. In the event of any discrepancy between this document or information provided at <a href="www.dialight.com">www.dialight.com</a>, the latter shall prevail.

## SafeSite® LED GRP Linear







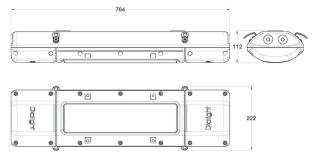
#### **IECE**x




#### **Certifications & Ratings**

- 10 year warranty
- CE
- RCM
- IP66/67
- IECEx Zone 1, 2, 21 & 22 IECEx Zones 2, 21 & 22
  - Ex II 2 GD
    - Ex eb mb op is IIC T4 Gb
    - Ex tb op is IIIC T130°C Db
    - Certification numbers:
      - Sira 19ATEX4226X
    - IECEx SIR 19.0068X
- Ex II 3 GD
  - Ex ec IIC T4 Gc
  - Ex to IIIC T130°C Do
  - IECEx SIR 19.0069X
- $-Ex \parallel 2D$ 
  - Ex tb op is IIIC T130°C Db
  - IECEx SIR 19.0069X
- DALI 1.0/2.0 as standard
- Up to 2,875 & 5,750 (nominal) lumen outputs

#### 764 mm Model



#### 1244 mm Model



Dimensions in mm

#### **Mechanical Information:**

Fixture weights:

Standard models: 764 mm: 7.7 kg

1244 mm: 10.9 kg

Emergency models: 764 mm: 8.6 kg

1244 mm: 11.8 kg

Mounting: (2) M8 fixing points

Other mounting options available,

see page 5 for details

Cable entry: (2) M25 cable entries at both ends,

through wired as standard

Safety Retention: (4) 316 Stainless steel tabs as standard

#### **Electrical Specifications:**

Operating voltage: Standard:

100-277 VAC, 50/60Hz

120-250 VDC

Emergency: 230/240 VAC, 50Hz

110/120 VAC, 60Hz (Zone 1 only)

Operating temperature:

Standard models: -40°C to +65°C Emergency models: -20°C to +50°C

Harmonics & emissions: IEC 55015 (conducted & radiated)

IEC 61000-3-2 IEC 61000-3-3 IEC 61547

Transient protection: IEC 61000-4-5

6kV line-to-line & line-to-ground

Power factor: > 0.9

#### **Emergency Models:**

Lumen output in EM mode: 10-25% of initial light output

(depending on selected duration and

length of fitting)

Expected battery life\*: 4 years

**Battery duration\*:** 90 min. (standard)

60/180 min. (optional, field-configurable)

**Materials:** 

Housing: Glass-reinforced polyester

Lens: - Textured polycarbonate convex lens (standard)

- Textured flat glass lens (optional)

#### **Photometric Information:**

CRI: 80 minimum

CCT: 5000K (cool white) 4000K (neutral white)

Green (Shower-Safe/Eye-Wash station

model)

Amber (Wildlife-Friendly)

All values typical unless otherwise stated (tolerance +/- 10%)

\* @ 25°C ambient

WARNING - INSTALLATION & SECONDARY RETENTION. Use of any Dialight products without proper installation (including secondary retention / netting) and periodic inspections could cause severe injury or death. Dialight recommends that all installations should use secondary retention / netting (appropriate to the installation environment) where applicable. It is the exclusive responsibility of the contractor, installer and/or end-user to: (a) determine the suitability of the product for its intended application; and, (b) ensure that the product is safely installed (with secondary retention / netting where appropriate) and in compliance with all applicable laws and regulations. To the extent permissible under applicable laws, Dialight disclaims all liability for personal injury and/or other damage resulting from any dislodgment or other dislocation of its products.

# **Ordering Information**

SafeSite® LED GRP Linear - IECEx



Part Number	Fixture Lumens (Nominal)	Wattage	lm/W	Voltage	CCT	Lens		
Zone 1, 2, 21 & 22 Models (Standard)								
P2ABMC23A54WGN	2,875	25	115	100-277 VAC/120-250 VDC	5000K (cool white)	Textured Polycarbonate		
P4ABMC26A54WGN	5,750	47	123	100-277 VAC/120-250 VDC	5000K (cool white)	Textured Polycarbonate		
P2ABMN23A54WGN	2,785	25	111	100-277 VAC/120-250 VDC	4000K (neutral white)	Textured Polycarbonate		
P4ABMN26A54WGN	5,575	47	119	100-277 VAC/120-250 VDC	4000K (neutral white)	Textured Polycarbonate		
		Zone 1,	2, 21 & 22	2 Models (Emergency Backup)				
P2ABMCG3A54WGF	2,875	29	99	230/240 VAC	5000K (cool white)	Textured Polycarbonate		
P4ABMCG6A54WGF	5,750	51	113	230/240 VAC	5000K (cool white)	Textured Polycarbonate		
P2ABMC13A54WGF	2,875	29	99	110/120 VAC	5000K (cool white)	Textured Polycarbonate		
P4ABMC16A54WGF	5,750	51	113	110/120 VAC	5000K (cool white)	Textured Polycarbonate		
P2ABMNG3A54WGF	2,785	29	96	230/240 VAC	4000K (neutral white)	Textured Polycarbonate		
P4ABMNG6A54WGF	5,575	51	109	230/240 VAC	4000K (neutral white)	Textured Polycarbonate		
P2ABMN13A54WGF	2,785	29	96	110/120 VAC	4000K (neutral white)	Textured Polycarbonate		
P4ABMN16A54WGF	5,575	51	109	110/120 VAC	4000K (neutral white)	Textured Polycarbonate		
		Z	one 2, 21	& 22 Models (Standard)				
P2BBMC23A5NWGN	2,875	25	115	100-277 VAC/120-250 VDC	5000K (cool white)	Textured Polycarbonate		
P4BBMC26A5NWGN	5,750	47	123	100-277 VAC/120-250 VDC	5000K (cool white)	Textured Polycarbonate		
P2BBMN23A5NWGN	2,785	25	111	100-277 VAC/120-250 VDC	4000K (neutral white)	Textured Polycarbonate		
P4BBMN26A5NWGN	5,575	47	119	100-277 VAC/120-250 VDC	4000K (neutral white)	Textured Polycarbonate		
		Zone 2	2, 21 & 22	Models (Emergency Backup)				
P2BBMC23A5NWGF	2,875	29	99	230/240 VAC	5000K (cool white)	Textured Polycarbonate		
P4BBMC26A5NWGF	5,750	51	113	230/240 VAC	5000K (cool white)	Textured Polycarbonate		
P2BBMN23A5NWGF	2,785	29	96	230/240 VAC	4000K (neutral white)	Textured Polycarbonate		
P4BBMN26A5NWGF	5,575	51	109	230/240 VAC	4000K (neutral white)	Textured Polycarbonate		

All values typical unless otherwise stated (tolerance +/- 10%).

DISCLAIMER. All product information provided is, to the best of Dialight's knowledge, accurate as of the date of publication. When ordering, refer to <a href="www.dialight.com">www.dialight.com</a> for current versions of: (a) relevant product data sheets); (b) Dialight terms and conditions of sale; and, (c) the relevant product warranty. To the extent that any contract is deemed formed between Dialight and the purchaser of Dialight products and/or an end-user, versions of documents available at <a href="www.dialight.com">www.dialight.com</a> as at the date of sale shall be the versions incorporated therein. In the event of any discrepancy between this document or information provided at <a href="www.dialight.com">www.dialight.com</a>, the latter shall prevail.

# **Ordering Information**

SafeSite® LED GRP Linear - IECEx



Part Number	Fixture Lumens (Nominal)	Wattage	lm/W	Voltage	ССТ	Lens
	Shower-Safe	/Eye-Wash S	Station Ver	sion - Zone 1, 2, 21 & 22 (Emer	gency Backup)	
P2ABMGG3A54WGF		29		230/240 VAC	Green	Textured Polycarbonate
P4ABMGG6A54WGF		51		230/240 VAC	Green	Textured Polycarbonate
P2ABMG13A54WGF		29		110/120 VAC	Green	Textured Polycarbonate
P4ABMG16A54WGF		51		110/120 VAC	Green	Textured Polycarbonate
	Shower-Sa	fe/Eye-Wash	Station Ve	ersion - Zone 2, 21 & 22 (Emerg	ency Backup)	
P2BBMG23A5NWGF		29		230/240 VAC	Green	Textured Polycarbonate
P4BBMG26A5NWGF		51		230/240 VAC	Green	Textured Polycarbonate
		Wildlife	Friendly - 2	Zone 1, 2, 21 & 22 (Standard)		
P2ABMA23A54WGN		25		100-277 VAC/120-250 VDC	Amber	Textured Polycarbonate
P4ABMA26A54WGN		47		100-277 VAC/120-250 VDC	Amber	Textured Polycarbonate
	١	Vildlife Frien	dly - Zone	1, 2, 21 & 22 (Emergency Back	nb)	
P2ABMAG3A54WGF		29		230/240 VAC	Amber	Textured Polycarbonate
P4ABMAG6A54WGF		51		230/240 VAC	Amber	Textured Polycarbonate
P2ABMA13A54WGF		29		110/120 VAC	Amber	Textured Polycarbonate
P4ABMA16A54WGF		51		110/120 VAC	Amber	Textured Polycarbonate
		Wildlife	Friendly -	Zone 2, 21 & 22 (Standard)		
P2BBMA23A5NWGN		25		100-277 VAC/120-250 VDC	Amber	Textured Polycarbonate
P4BBMA26A5NWGN		47		100-277 VAC/120-250 VDC	Amber	Textured Polycarbonate
		Wildlife Frie	ndly - Zone	e 2, 21 & 22 (Emergency Backu	p)	
P2BBMA23A5NWGF		29		230/240 VAC	Amber	Textured Polycarbonate
P4BBMA26A5NWGF		51		230/240 VAC	Amber	Textured Polycarbonate

All values typical unless otherwise stated (tolerance +/- 10%).

DISCLAIMER. All product information provided is, to the best of Dialight's knowledge, accurate as of the date of publication. When ordering, refer to <a href="www.dialight.com">www.dialight.com</a> for current versions of: (a) relevant product documentation (including the relevant product data sheets); (b) Dialight terms and conditions of sale; and, (c) the relevant product warranty. To the extent that any contract is deemed formed between Dialight and the purchaser of Dialight products and/or an end-user, versions of documents available at <a href="www.dialight.com">www.dialight.com</a> as at the date of sale shall be the versions incorporated therein. In the event of any discrepancy between this document or information provided at <a href="www.dialight.com">www.dialight.com</a>, the latter shall prevail.

## **Accessories**



#### **ELX-CMB-SS**

 316 Marine Grade stainless steel ceiling mount kit



#### ELX-PC-SS-42

ELX-PC-SS-47

• 37-44mm Ø 316 Marine Grade stainless steel pole clamp

44-50mm Ø 316 Marine

Grade stainless steel



#### **ELX-WMB-SS-45**

 45° 316 Marine Grade stainless steel wall mount kit

#### **ELX-WMB-SS-60**

 60° 316 Marine Grade stainless steel wall mount kit



#### HBXCAB48

 1.2m (48") long stainless steel safety rope (for use with safety bracket)

#### ELX-PC-SS-54

pole clamp

 50-58mm Ø 316 Marine Grade stainless steel pole clamp

#### ELX-PC-SS-59

 58-68mm Ø 316 Marine Grade stainless steel pole clamp



#### **ELX-EYE-SS**

 316 Marine Grade stainless steel eyelet kit



#### **RLX-WG-2**

Wire guard for 764mm model

#### RLX-WG-4

• Wire guard for 1244mm model



#### **RLX-BATT-KIT-2**

 764mm replacement battery kit

#### **RLX-BATT-KIT-4**

• 1244mm replacement battery kit



#### **RL-WIRELESS-2\***

 Wireless controls kit for 764mm models (Zone 2 only)

#### **RL-WIRELESS-4\***

• Wireless controls kit for 1244mm models (Zone 2 only)

DISCLAIMER. All product information provided is, to the best of Dialight's knowledge, accurate as of the date of publication. When ordering, refer to <a href="www.dialight.com">www.dialight.com</a> for current versions of: (a) relevant product data sheets); (b) Dialight terms and conditions of sale; and, (c) the relevant product warranty. To the extent that any contract is deemed formed between Dialight and the purchaser of Dialight products and/or an end-user, versions of documents available at <a href="www.dialight.com">www.dialight.com</a> as at the date of sale shall be the versions incorporated therein. In the event of any discrepancy between this document or information provided at <a href="www.dialight.com">www.dialight.com</a>, the latter shall prevall.

<sup>\*</sup>Must be fitted to GRP Linear by authorized Dialight personnel prior to delivery

# SafeSite® LED Linear - UL

## **Technical Specifications**



Ratings and Certifications						
• UL 1598/A	• CSA C22.2 No. 137-M81					
• UL 844	<ul> <li>CID2 A,B,C,D</li> </ul>					
• IP66/67	• CIID1 E,F,G					
• NEMA 4X	• CIID2 F,G					
• 5 year warranty						
<ul> <li>L70 rated for &gt;100,000 hours</li> </ul>						
*All features not available on every model. Please refer to product part number pages for model specifics.						

Mechanical Information				
Fixture weight:				
4' model:	10 lb (4.5 kg)			
2' model:	7 lb (3.2 kg)			
Shipping weight:				
4' model:	11 lb (5.0 kg)			
2' model:	8 lb (3.6 kg)			
	(4) 3/4" NPT openings			
	Optional swivel bracket - LPXW4			
Mounting:	Optional low profile bracket - LPXW4LP			
	Secondary retention option available			

Temperature Ratings						
Ambient Temperature Range T4A Temperature Code	Ambient Temperature Range T5 Temperature Code					
-40°F to +149°F (-40°C to +65°C)	-40°F to +113°F (-40°C to +45°C)					

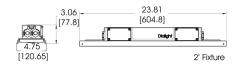
Specifications						
Voltage:	100-277 VAC	Housing:	Copper-free aluminum			
Operating temp:	-40°F to +149°F (-40°C to +65°C)	Lens:	Polycarbonate			
Power factor:	>0.9	CRI:	75 / 80			
THD:	<20%	CCT:	5000K (cool white)			
Surge protection:	4kV line-to-line, 4kV line-to-ground	001:	4000K (neutral white)			

Comparison						
	Warranty	L70	T-Rating			
Dialight LED Linear	5yr	>100,000	T5			
Metal Halide	1	6,000	T2			
High Pressure Sodium	1	20,000	T2A			
Fluorescent	1	24,000	T3			

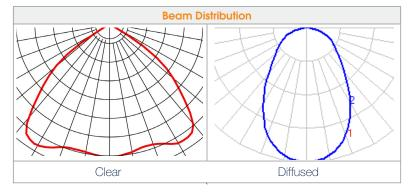
Lumens	Wattage	lm/W	Mounting Heights
7,250	66	110	6m
6,700	66	102	<b>^</b>
3,600	33	109	₩
3,300	33	100	3m

#### **Dimensions**





Dimension in inches [mm]



WARNING - INSTALLATION & SECONDARY RETENTION. Use of any Dialight products without proper installation (including secondary retention / netting) and periodic inspections could cause severe injury or death. Dialight recommends that all installations should use secondary retention / netting (appropriate to the installation environment) where applicable. It is the exclusive responsibility of the contractor, installer and/or end-user to: (a) determine the suitability of the product for its intended application; and, (b) ensure that the product is safely installed (with secondary retention / netting where appropriate) and in compliance with all applicable laws and regulations. To the extent permissible under applicable laws, Dialight disclaims all liability for personal injury and/or other damage resulting from any dislodgment or other dislocation of its products.

# SafeSite® LED Linear - UL

## **Australia & Asia Order Codes**

Current Part Number	Historic Part Number	Fixture Lumens	Wattage	lm/W	Voltage	Colour Temperature (CCT)	Lens	Beam Distribution
LPD3N4B2W	LPD3C4B2W	3,300	33	100	100-277 VAC	4000K (neutral white)	Diffused polycarbonate	Diffused
LPD3N4H2W	LPD3C4H2W	6,700	66	102	100-277 VAC	4000K (neutral white)	Diffused polycarbonate	Diffused

#### All values typical unless otherwise stated (tolerance +/- 10%).

Part numbers listed in **bold** are typically available in stock.

Part numbers listed in the table above are neutral white. For cool white models, replace the 6th character with a C.

Historical part number provided for reference only. For performance characteristics of historical product, please contact your local representative.



#### LPXW4

- 316 Stainless steel mounting bracket
- Can be angled at 0°, 30°, 45°, 60° & 90°



#### LPXW4LP

- 316 Stainless steel low profile mounting bracket
- Can be angled at 0° and 15°



#### LTXSAFEKIT

 Stainless steel safety cable kit for secondary retention



#### **LTXENDCAPKIT**

• 304 Stainless steel chain mount and secondary retention bracket

DISCLAIMER. All product information provided is, to the best of Dialight's knowledge, accurate as of the date of publication. When ordering, refer to <a href="www.dialight.com">www.dialight.com</a> for current versions of: (a) relevant product data sheets); (b) Dialight terms and conditions of sale; and, (c) the relevant product warranty. To the extent that any contract is deemed formed between Dialight and the purchaser of Dialight products and/or an end-user, versions of documents available at <a href="www.dialight.com">www.dialight.com</a> as at the date of sale shall be the versions incorporated therein. In the event of any discrepancy between this document or information provided at <a href="www.dialight.com">www.dialight.com</a>, the latter shall prevail.

# SafeSite® LED Stainless Steel Linear - CE










## **Technical Specifications**





Ratings and Certifications				
• 5 year warranty				
• IECEx / ATEX Zones 1, 21				
• IECEx / ATEX Zones 2, 22				
• IP66 / 67				
• IK09				
RoHS compliant				

\*All features not available on every model. Please refer to product part number pages for model specifics.

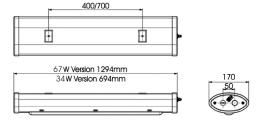
#### **Mechanical Information** 1308mm - 11.3 kg (25 lb) 708mm - 6.8 kg (15 lb) Fixture weight: 1308mm - 14.1 kg (31 lb) 708mm - 9.1 kg (20 lb) 1308mm - 14.1 kg (31 lb) 708mm - 9.1 kg (20 lb) Shipping weight: 1308mm - 17.2 kg (38 lb) 708mm - 11.3 kg (25 lb) (2) M8 fixing points Mounting: Secondary retention not available 2 x M25 cable entries at both ends, through wired as standard. Consult factory for other options Cable Entries: 0.5-4mm<sup>2</sup> via integrated junction box Terminals:

Specifications				
Voltage options:	Standard: 110-250 VAC	Housing:	316 Marine grade stainless steel	
	Emergency: 230/240 VAC	Lens:	High impact resistant polycarbonate	
	Standard: -20°C to +60°C	CRI:	70	
Operating temp:	Emergency: -20°C to +60°C	CCT:	5000K (cool white)	
			4000K (neutral white)	
			Green	
Power factor:	>0.9	Surge protection:	EN 61000-4-5 1kV line to line, 2 kV line to ground	
Emergency Models				
Battery:	3.6V 10Ah NiMH	Duration:	@ 25°C ambient - est. >3 hours	
Expected battery life:	4 years at lowest rated ambient temperature			


Comparison					
	Warranty	L70	T-Rating		
Dialight LED Linear	5yr	>150,000	T5		
Fluorescent	1	24,000	T3		

Lumens	Wattage	lm/W	Mounting Heights
5,100	64	81	6m
			<b>‡</b>
2,600	32	81	3m

#### **Standard Model Dimensions**

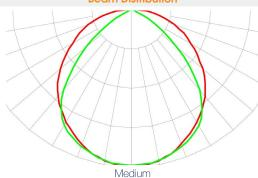






Dimension in mm

#### **Beam Distribution**



WARNING - INSTALLATION & SECONDARY RETENTION. Use of any Dialight products without proper installation (including secondary retention / netting) and periodic inspections could cause severe injury or death. Dialight recommends that all installations should use secondary retention / netting (appropriate to the installation environment) where applicable. It is the exclusive responsibility of the contractor, installer and/or end-user to: (a) determine the suitability of the product for its intended application; and, (b) ensure that the product is safely installed (with secondary retention / netting where appropriate) and in compliance with all applicable laws and regulations. To the extent permissible under applicable laws, Dialight disclaims all liability for personal injury and/or other damage resulting from any dislodgment or other dislocation of its products.

## SafeSite® LED Stainless Steel Linear - CE

## **Australia & Asia Order Codes**

Current Part Number	Historic Part Number	Fixture Lumens	Wattage	lm/W	Voltage	Colour Temperature (CCT)	Lens	Beam Distribution
			N	on-Emer	gency Models			
ELA-1N6M-SSCB4	ELA-1C3M-SSCB	2,450	34	72	110-277 VAC	4000K (neutral white)	Polycarbonate	Medium
ELA-1N6R-SSCB4	ELA-1C3R-SSCB	4,800	67	71	110-277 VAC	4000K (neutral white)	Polycarbonate	Medium
	Emergency Models							
ELEA-2N7M-SSCB4	ELEA-2C4M-SSCB	2,450	35	70	230/240 VAC	4000K (neutral white)	Polycarbonate	Medium
ELEA-2N7R-SSCB4	ELEA-2C4R-SSCB	4,800	70	68	230/240 VAC	4000K (neutral white)	Polycarbonate	Medium
Shower Light Models								
ELEA-2G7M-SSCB4	ELEA-2G4M-SSCB		35		230/240 VAC	Green	Polycarbonate	Medium
ELEA-2G7R-SSCB4	ELEA-2G4R-SSCB		70		230/240 VAC	Green	Polycarbonate	Medium

#### All values typical unless otherwise stated (tolerance +/- 10%).

Part numbers listed in **bold** are typically available in stock.

Part numbers listed in the table above are neutral white. For cool white models, replace the 5th (non-emergency) or 6th (emergency) character with a <u>C</u>. Historical part number provided for reference only. For performance characteristics of historical product, please contact your local representative.



#### **ELXCMBSS**

 316 Marine grade stainless steel ceiling mount kit



#### **ELXEYESS**

 316 Marine grade stainless steel eyelet kit



#### **ELX-BATT-KIT**

- Emergency model
- 3.6V 10Ah NiMH battery kit



#### **ELXPCSS42**

 37 Ø - 44mm range 316 Marine grade stainless steel pole clamp

#### **ELXPCSS47**

 44Ø - 50mm range 316 Marine grade stainless steel pole clamp

### ELXPCSS54

• 50Ø - 58mm range 316 Marine grade stainless steel pole clamp

#### **ELXPCSS59**

 58Ø - 68mm range 316 Marine grade stainless steel pole clamp



#### **ELXWMBSS30**

 30° 316 Marine grade stainless steel wall mount kit

#### **ELXWMBSS60**

 60° 316 Marine grade stainless steel wall mount kit

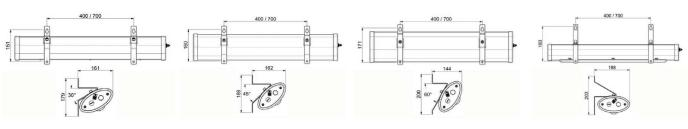
#### **ELXWMBSS45**

 45° 316 Marine Grade stainless steel wall mount kit

#### **ELXWMBSS90**

 90° 316 Marine grade stainless steel wall mount kit

#### **Mounting Options**

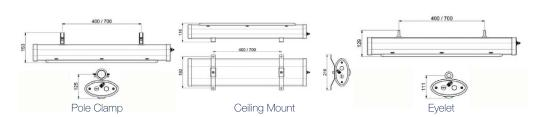


Wall Mount Bracket 30°

Wall Mount Bracket 45°

Wall Mount Bracket 60°

Wall Mount Bracket 90°



DISCLAIMER. All product information provided is, to the best of Dialight's knowledge, accurate as of the date of publication. When ordering, refer to <a href="www.dialight.com">www.dialight.com</a> for current versions of: (a) relevant product documentation (including the relevant product data sheets); (b) Dialight terms and conditions of sale; and, (c) the relevant product warranty. To the extent that any contract is deemed formed between Dialight and the purchaser of Dialight products and/or an end-user, versions of documents available at <a href="www.dialight.com">www.dialight.com</a> as at the date of sale shall be the versions incorporated therein. In the event of any discrepancy between this document or information provided at <a href="www.dialight.com">www.dialight.com</a>, the latter shall prevail.







## **Technical Specifications**



Ratings and Certifications				
• 5 year warranty	• IECEx / ATEX Zones 1, 21			
• IP66 / 67	• IECEx / ATEX Zones 2, 22			
• IK09	• ABS			
Amber models available	• CE			
Emergency models available				

<sup>\*</sup>All features not available on every model. Please refer to product part number pages for model specifics.

Mechanical Information				
Fixture weight	:			
Standard & Amb	oer Models			
22W/34W:	4.5 kg (10 lb)			
Emergency Mod	dels			
24W/36W:	5.4 kg (12 lb)			
Cable Entries:	All cable entries are drilled and tapped			
Cubic Emilion	M20 (standard)			
Mounting:	Secondary retention not available			
Terminals:	0.5-4mm <sup>2</sup> x 3 via integrated junction box			

specifications					
Voltage option	ons:	Housing:	Copper-free aluminium		
Standard & Amber Models		Power factor:	>0.9		
22W:	100-277 VAC or 24-48 VDC	THD:	<20%		
34W:	100-277 VAC	Lens (High impact	Clear glass		
Emergency M	odels	resistant glass):	Frosted glass		
24W:	90-132 VAC or 207-264 VAC	CRI:	70		
36W:	207-264 VAC		5650K (cool white)		
O constitution to the		CCT:	4300K (neutral white)		
Operating te	mp.		Amber		
Standard & Ar	mber Models	Emergency Models			
22W:	-40°C to +60°C	Battery			
34W:	-40°C to +50°C	24W:	3.6V 4Ah NiMH		
Emergency M	odels	34W:	3.6V 10Ah NiMH		
24W:	-0°C to +50°C (-20°C options available)	Expected Battery Life:	4 years		
34W:	-0°C to +40°C (-20°C options available)	Battery Duration:	@ 25°C ambient - est. >3 hours		
Surge protection:	EN 61000-4-5 1kV line to line, 2kV line to ground				

Specifications

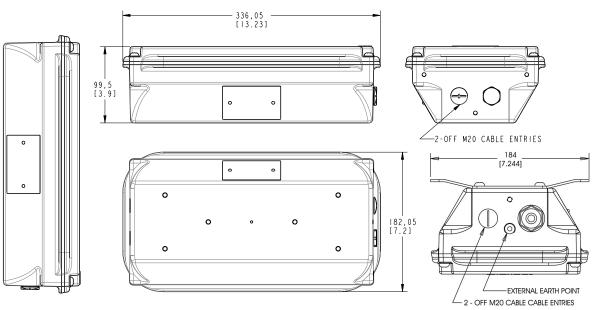
Comparison				
	Warranty	L70		
Dialight LED Bulkhead	5yr	>100,000		
Metal Halide	1	15,000		
High Pressure Sodium	1	20,000		
Fluorescent	1	24,000		

Standard Models					
Lumens	Wattage	lm/W	Mounting Heights		
2,150	34	63	6m		
1,200	22	55	3m		

WARNING - INSTALLATION & SECONDARY RETENTION. Use of any Dialight products without proper installation (including secondary retention / netting) and periodic inspections could cause severe injury or death. Dialight recommends that all installations should use secondary retention / netting (appropriate to the installation environment) where applicable. It is the exclusive responsibility of the contractor, installer and/or end-user to: (a) determine the suitability of the product for its intended application; and, (b) ensure that the product is safely installed (with secondary retention / netting where appropriate) and in compliance with all applicable laws and regulations. To the extent permissible under applicable laws, Dialight disclaims all liability for personal injury and/or other damage resulting from any dislodgment or other dislocation of its products.

## **Dimensional Drawings**

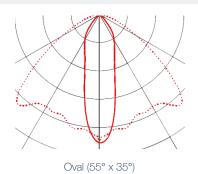
#### **Dimensions - Standard**

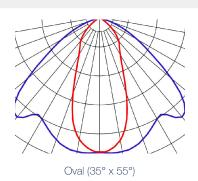


Dimension in mm [inches]

2-off cable entries on shower models

#### **Beam Distribution**



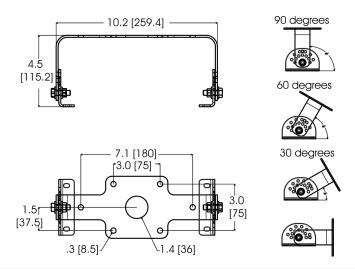


75

DISCLAIMER. All product information provided is, to the best of Dialight's knowledge, accurate as of the date of publication. When ordering, refer to <a href="www.dialight.com">www.dialight.com</a> for current versions of: (a) relevant product data sheets); (b) Dialight terms and conditions of sale; and, (c) the relevant product warranty. To the extent that any contract is deemed formed between Dialight and the purchaser of Dialight products and/or an end-user, versions of documents available at <a href="www.dialight.com">www.dialight.com</a> as at the date of sale shall be the versions incorporated therein. In the event of any discrepancy between this document or information provided at <a href="www.dialight.com">www.dialight.com</a>, the latter shall prevail.

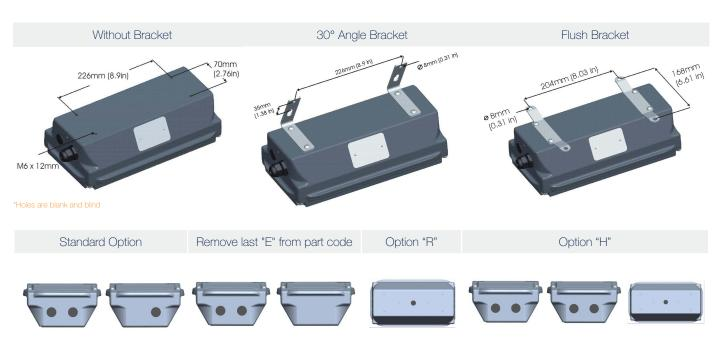
## **Dimensional Drawings**

#### WP-BRKT-SS-ADJ



WP-STMB-LG00-XX





2 Entries One Side, 1 Entry Opposite Side

2 Entries One Side

Remove last  $\underline{\mathbf{E}}$  in the part 2 Entries One Side, 2 Entries Opposite Side and 1 Entry in the code and replace with  $\underline{\mathbf{R}}$  Rear. Replace last  $\underline{\mathbf{E}}$  in the part code with an  $\underline{\mathbf{H}}$ .

DISCLAIMER. All product information provided is, to the best of Dialight's knowledge, accurate as of the date of publication. When ordering, refer to <a href="www.dialight.com">www.dialight.com</a> for current versions of: (a) relevant product documentation (including the relevant product data sheets); (b) Dialight terms and conditions of sale; and, (c) the relevant product warranty. To the extent that any contract is deemed formed between Dialight and the purchaser of Dialight products and/or an end-user, versions of documents available at <a href="www.dialight.com">www.dialight.com</a> as at the date of sale shall be the versions incorporated therein. In the event of any discrepancy between this document or information provided at <a href="www.dialight.com">www.dialight.com</a>, the latter shall prevail.

### **Australia & Asia Order Codes**

Current Part Number	Historic Part Number	Fixture Lumens	Wattage	lm/W	Voltage	Colour Temperature (CCT)	Lens	Beam Distribution
			Stanc	lard Mod	lels - 100-277 V	AC		
WPA-4N3H-FLGCE	WPA-4N3H-FLGC	1,150	22	52	100-277 VAC	4300K (neutral white)	Tempered glass	Oval (35° x 55°)
WPA-4N3L-FLGCE	WPA-4N3L-FLGC	2,125	34	63	100-277 VAC	4300K (neutral white)	Tempered glass	Oval (35° x 55°)
WPA-5N3L-NLGCE	WPA-5N3L-NLGC	2,025	34	60	100-277 VAC	4300K (neutral white)	Tempered glass	Oval (55° x 35°)
	Emergency Models - 110-120 VAC							
WEA-4N5H-FLGCE	WEA-4N5H-FLGCE	1,200	24	50	110-120 VAC	4300K (neutral white)	Tempered glass	Oval (35° x 55°)
			Emerg	ency Mo	dels - 207-264 \	VAC		
WEA-4N4H-FLGCE	WEA-4N4H-FLGC	1,150	24	48	207-264 VAC	4300K (neutral white)	Tempered glass	Oval (35° x 55°)
WEA-5N4H-NLGCE	WEA-5N4H-NLGC	1,150	24	48	207-264 VAC	4300K (neutral white)	Tempered glass	Oval (55° x 35°)
WEA-4N4L-FLGCE	WEA-4N4L-FLGC	2,125	36	59	207-264 VAC	4300K (neutral white)	Tempered glass	Oval (35° x 55°)
WEA-5N4L-NLGCE	WEA-5N4L-NLGC	2,025	36	56	207-264 VAC	4300K (neutral white)	Tempered glass	Oval (55° x 35°)
	Amber Models							
WPA-5A3H-NLGCE	WPA-5A3H-NLGC		24		100-277 VAC	Amber	Tempered glass	Oval (55° x 35°)
WEA-5A4H-NLGCE	WEA-5A4H-NLGC		24		207-264 VAC	Amber	Tempered glass	Oval (55° x 35°)

#### All values typical unless otherwise stated (tolerance +/- 10%).

Part numbers listed in  $\ensuremath{\textbf{bold}}$  are typically available in stock.

Part numbers listed in the table above are neutral white. For cool white models, replace the 5th character with a Q.

Historical part number provided for reference only. For performance characteristics of historical product, please contact your local representative.



### WP-BRKT-SS-ADJ

- 316 stainless steel adjustable bracket
- Includes self-tapping screws



#### WP-STMB-LG00- 10

 Non-threaded 50mm bore straight stanchion mounting bracket



#### WPX-000799-BATT

- 4Ah 3.6V battery module for 22W model
- · Replacement battery kit
- Battery backup models

#### WPX-001500-BATT

- 10Ah 3.6V battery module for 34W model
- Battery backup models



#### WP-BRKT-LG-PF

- Pipe and flush bracket
- Includes self-tapping screws



#### WP-STMB-LG25

 Non-threaded 50mm 25° stanchion mounting bracket



#### WP-STMB-LG85-50

 Non-threaded bore 34mm diameter

#### Also available:

#### WP-BRKT-F-KIT

- · Flush mounting brackets
- Bracket to fixture hardware
- Includes (2) brackets in 304 stainless steel and stainless mounting hardware

#### WP-BRKT-SS-30

- 30° angle mounting brackets
- Bracket to fixture hardware
- Includes (2) brackets in 304 stainless steel and stainless mounting hardware

DISCLAIMER. All product information provided is, to the best of Dialight's knowledge, accurate as of the date of publication. When ordering, refer to <a href="www.dialight.com">www.dialight.com</a> for current versions of: (a) relevant product data sheets); (b) Dialight terms and conditions of sale; and, (c) the relevant product warranty. To the extent that any contract is deemed formed between Dialight the purchaser of Dialight products and/or an end-user, versions of documents available at <a href="www.dialight.com">www.dialight.com</a> as at the date of sale shall be the versions incorporated therein. In the event of any discrepancy between this document or information provided at <a href="www.dialight.com">www.dialight.com</a>, the latter shall prevail.

# StreetSense® LED Street Light - CE/UL

## **Technical Specifications**



Ratings and Certifications				
• 7 year warranty				
• CE / UL 1598				

\*All features not available on every model. Please refer to product part number pages for model specifics.

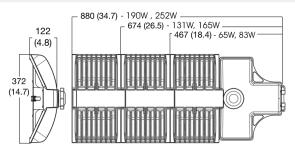
Mech	anical Information			
Fixture weight:	1 light engine: 7.3 kg (16 lb) 2 light engines: 11.3 kg (25 lb) 3 light engines: 15.4 kg (34 lb)			
Shipping weight:	1 light engine: 9.5 kg (21 lb) 2 light engines: 13.6 kg (30 lb) 3 light engines: 17.7 kg (39 lb)			
Mounting:	Accommodates 31.75mm (42.16mm OD) - 50.8mm (60.32mm OD) pipe. Provision for adjustment of +/- 5° at 2.5° increments			
	Secondary retention standard			
Terminals:	3x 2.08mm <sup>2</sup> to 13.3mm <sup>2</sup> with two conductors per pole			

Specifications						
Voltage options:	100-277 VAC, 50/60 Hz	Housing:	Copper-free aluminium			
Operating temp:	-40°C to +74°C	Lens:	Optically optimized tempered glass			
Power factor:	>0.9	CRI:	>70			
THD:	<20%	CCT:	5000K (cool white)			
mb.	\Z070	001.	4300K (neutral white)			
Surge protection:	Open circuit surge protection 6kV standard per ANSI/IEEE C62.41. 2.2002 cat C low or Open circuit surge protection 10kV standard per ANSI/IEEE C62.41. 2.2002 cat C high					

Comparison					
	Warranty	L70			
Dialight LED Street Light	7yr	>100,000			
Metal Halide	1	15,000			
High Pressure Sodium	1	20,000			

Lumens	Wattage	lm/W	Mounting Heights
20,250	252	80	17m
16,000	190	84	<u>†</u>
10,900	131	83	
6,800	83	82	<b>\</b>
5,500	65	85	5m

#### **Dimensions**



Dimension in mm [inches]

WARNING - INSTALLATION & SECONDARY RETENTION. Use of any Dialight products without proper installation (including secondary retention / netting) and periodic inspections could cause severe injury or death. Dialight recommends that all installations should use secondary retention / netting (appropriate to the installation environment) where applicable. It is the exclusive responsibility of the contractor, installer and/or end-user to: (a) determine the suitability of the product for its intended application; and, (b) ensure that the product is safely installed (with secondary retention / netting where appropriate) and in compliance with all applicable laws and regulations. To the extent permissible under applicable laws, Dialight disclaims all liability for personal injury and/or other damage resulting from any dislodgment or other dislocation of its products.

# StreetSense® LED Street Light - CE/UL

### **Australia & Asia Order Codes**

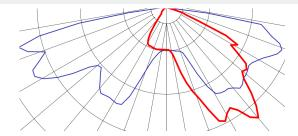
Part Number	Fixture Lumens	Wattage	lm/W	Voltage	Colour Temperature (CCT)	Lens	Light Engines
Standard Models - Type III							
SL3N5CLGGEU	5,500	65	85	100-277 VAC	4300K (neutral white)	Tempered glass	1
SL3N5DLGGEU	6,750	83	81	100-277 VAC	4300K (neutral white)	Tempered glass	1
SL3N5HLGGEU	10,900	131	83	100-277 VAC	4300K (neutral white)	Tempered glass	2
SL3N5ILGGEU	13,250	165	80	100-277 VAC	4300K (neutral white)	Tempered glass	2
SL3N5RLGGEU	16,000	190	84	100-277 VAC	4300K (neutral white)	Tempered glass	3
SL3N5SLGGEU	20,250	252	80	100-277 VAC	4300K (neutral white)	Tempered glass	3

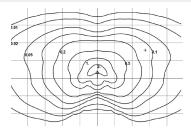
All values typical unless otherwise stated (tolerance +/- 10%).

Part numbers listed in **bold** are typically available in stock.

Part numbers listed in the table above are neutral white. For cool white models, replace the 4th character with a C.

#### **Beam Distribution**





Type III

DISCLAIMER. All product information provided is, to the best of Dialight's knowledge, accurate as of the date of publication. When ordering, refer to <a href="www.dialight.com">www.dialight.com</a> for current versions of: (a) relevant product data sheets); (b) Dialight terms and conditions of sale; and, (c) the relevant product warranty. To the extent that any contract is deemed formed between Dialight and the purchaser of Dialight products and/or an end-user, versions of documents available at <a href="www.dialight.com">www.dialight.com</a> as at the date of sale shall be the versions incorporated therein. In the event of any discrepancy between this document or information provided at <a href="www.dialight.com">www.dialight.com</a>, the latter shall prevail.

# StreetSense® LED Street Light - IECEx/ATEX

## **Technical Specifications**









Ratings and Certifications
• 7 year warranty
• CE
• IECEx / ATEX Zone 2

\*All features not available on every model. Please refer to product part number pages for model specifics.

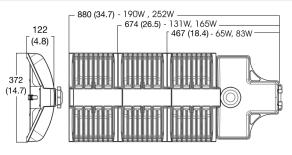
Mechanical Information				
Fixture weight:	1 light engine: 7.3 kg (16 lb) 2 light engines: 11.3 kg (25 lb) 3 light engines: 15.4 kg (34 lb)			
Shipping weight:	1 light engine: 9.5 kg (21 lb) 2 light engines: 13.6 kg (30 lb) 3 light engines: 17.7 kg (39 lb)			
Mounting:	Accommodates 31.75mm (42.16mm OD) - 50.8mm (60.32mm OD) pipe. Provision for adjustment of +/- 5° at 2.5° increments			
	Secondary retention standard			
Terminals:	3x 2.08mm² to 13.3mm² with two conductors per pole			

Specifications					
Voltage options:	100-277 VAC, 50/60 Hz	Housing:	Aluminum alloy A360		
Operating temp:	-40°C to +74°C	Lens:	Optically optimized tempered glass		
Power factor:	>0.9	CRI:	70		
THD:	<20%	CCT:	5000K (cool white)		
	\Z070	001.	4300K (neutral white)		
Open circuit surge protection 6kV standard per ANSI/IEEE C62.41. 2.2002 cat C low or Open circuit surge protection 10kV standard per ANSI/IEEE C62.41. 2.2002 cat C high					

Comparison					
	Warranty	L70			
Dialight LED Street Light	7yr	>100,000			
Metal Halide	1	15,000			
High Pressure Sodium	1	20,000			

Lumens	Wattage	lm/W	<b>Mounting Heights</b>
20,250	252	80	17m
10,900	131	83	<b>1</b>
5,500	65	85	5m

#### **Dimensions**



Dimension in mm [inches]

WARNING - INSTALLATION & SECONDARY RETENTION. Use of any Dialight products without proper installation (including secondary retention / netting) and periodic inspections could cause severe injury or death. Dialight recommends that all installations should use secondary retention / netting (appropriate to the installation environment) where applicable. It is the exclusive responsibility of the contractor, installer and/or end-user to: (a) determine the suitability of the product for its intended application; and, (b) ensure that the product is safely installed (with secondary retention / netting where appropriate) and in compliance with all applicable laws and regulations. To the extent permissible under applicable laws, Dialight disclaims all liability for personal injury and/or other damage resulting from any dislodgment or other dislocation of its products.

# StreetSense® LED Street Light - IECEx/ATEX

### **Australia & Asia Order Codes**







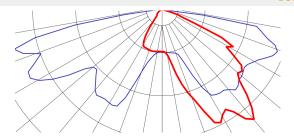
Part Number	Fixture Lumens	Wattage	lm/W	Voltage	Colour Temperature (CCT)	Lens	Light Engines
	Standard Models - Type III						
SLA3N4CG	5,500	65	85	100-277 VAC	4300K (neutral white)	Tempered glass	1
SLA3N4HG	10,900	131	83	100-277 VAC	4300K (neutral white)	Tempered glass	2
SLA3N4SG	20,250	252	80	100-277 VAC	4300K (neutral white)	Tempered glass	3

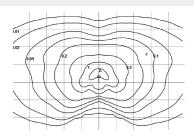
All values typical unless otherwise stated (tolerance +/- 10%).

Part numbers listed in **bold** are typically available in stock.

Part numbers listed in the table above are neutral white. For cool white models, replace the 4th character with a C.

#### **Beam Distribution**





Type III

DISCLAIMER. All product information provided is, to the best of Dialight's knowledge, accurate as of the date of publication. When ordering, refer to <a href="www.dialight.com">www.dialight.com</a> for current versions of: (a) relevant product data sheets); (b) Dialight terms and conditions of sale; and, (c) the relevant product warranty. To the extent that any contract is deemed formed between Dialight and the purchaser of Dialight products and/or an end-user, versions of documents available at <a href="www.dialight.com">www.dialight.com</a> as at the date of sale shall be the versions incorporated therein. In the event of any discrepancy between this document or information provided at <a href="www.dialight.com">www.dialight.com</a>, the latter shall prevail.

# **Obstruction LED Lighting**

#### **ICAO**



## Red LED Systems: Medium Intensity ICAO Type B/Type C

#### Features & Benefits

- Integrated controller
- 5 year warranty
- Universal 120-240 VAC input
- Controller can be mounted at the base of the structure
- Wide temperature range: -40°C to +55°C
- Configurable flash rates (20, 30, or 40 flashes per min)
- · Ability to operate lights in steady or flashing mode
- Optional infrared light fixtures
- · Light weight design
- Low power consumption
- IP66 rated light fixtures
- Impact and vibration resistant

- Provision for padlock on the enclosure
- · Dry contacts for alarm monitoring/status
  - Photocell alarm
  - Light alarms
  - Operation mode (day/night)
- Largest Controller can control and monitor maximums of:
  - Twelve (12) Medium Intensity ICAO Type B/Type C and
  - Twenty Four (24) Low Intensity ICAO Type B/ Type E
- Verified to meet CASA requirements under Manual of Standards Part 139 - Aerodromes



# Dual (Red/White) LED Systems: Medium Intensity ICAO Type A/Type B

#### Features & Benefits

- Infrared (IR) version available for improved visibility to Night Vision Goggles
- Optional Ethernet/Cellular based remote monitoring/ control system available
- Ability to flash side markers
- Integrated controller with LCD back-lit display
- 5 year warranty
- Universal 120-240 VAC input or +/- 48 VDC input
- Controller can be mounted at the base of the structure
- Wide temperature range: -40°C to +55°C
- Light weight design
- Low power consumption

- IP66 rated light fixtures
- Impact and vibration resistant
- Provisions for padlock on the enclosure
- Dry contacts for alarm monitoring/status
  - Photocell alarm
  - White mode alarm
  - Power fail
  - Light alarms
  - Red mode alarm
  - Communication
  - Operation mode (day/night)
  - Sync alarm



## White LED Systems: Medium Intensity ICAO Type A

#### Features & Benefits

- Integrated controller with LCD back-lit display
- Optional Ethernet/Cellular based remote monitoring/ control system available
- 5 year warranty
- Universal 120-240 VAC input or 48 VDC input
- Controller can be mounted at the base of the structure
- Wide temperature range: -40°C to +55°C
- · Light weight design
- Low power consumption
- IP66 rated light fixtures

- Impact and vibration resistant
- Provisions for padlock on the enclosure
- Dry contacts for alarm monitoring/status
  - Photocell alarm
  - White mode alarm
  - Power fail
  - Light alarms
  - Communication
  - Operation mode (day/night)
  - Sync alarm



## High Intensity LED Systems: ICAO Type A

#### **Features & Benefits**

- Integrated controller
- 5 year warranty
- Universal 208-277 VAC input
- Controller can be mounted at the base of the structure
- Wide temperature range: -40°C to +55°C
- Low power consumption
- IP66 rated light fixtures
- Impact and vibration resistant
- Provision for padlock on the enclosure

- Dry contacts for alarm monitoring/status
  - Photocell alarm
  - White mode alarm
  - Power fail
  - Red mode alarm
  - Communication
  - Operation mode (day/night)
  - Sync alarm

DISCLAIMER. All product information provided is, to the best of Dialight's knowledge, accurate as of the date of publication. When ordering, refer to <a href="https://www.dialight.com">www.dialight.com</a> for current versions of: (a) relevant product documentation (including the relevant product data sheets); (b) Dialight terms and conditions of sale; and, (c) the relevant product warranty. To the extent that any contract is deemed formed between Dialight and the purchaser of Dialight products and/or an end-user, versions of documents available at <a href="https://www.dialight.com">www.dialight.com</a> as at the date of sale shall be the versions incorporated therein. In the event of any discrepancy between this document or information provided at <a href="https://www.dialight.com">www.dialight.com</a>, the latter shall prevail.

83

# **Obstruction LED Lighting**

### **ICAO**



## Vigilant LED Based ICAO Type A

High Intensity (White / Red) Strobe

**Effective Intensity:** White Day – 200,000 cd

White Twilight- 20,000 cd White or Red Night- 2,000 cd

Wattage: White day - 160W

White twilight - 30W White Night - 23W Red Night - 30W

Input Voltage: 208-277 VAC



## Vigilant LED Based ICAO Type A/Type B

Medium Intensity (White/Red) Strobe - Infrared (IR) available

**Effective Intensity:** White Day- 20,000 cd

White Night- 2,000 cd Red Night- 2,000 cd

Wattage: White Day- 36W (system = 75W)

White Night- 4W (system = 10W) Red Night- 12W (system = 25W)

Input Voltage: 120-240 VAC or +/- 48 VDC



## Vigilant LED Based ICAO Type B/Type C

Medium Intensity (Red) Beacon - Infrared (IR) available

Verified to meet CASA requirements under Manual of Standards Part 139 - Aerodromes

**Effective Intensity:** 2,000 cd

Wattage: 3.3W (16.7% duty circle) - standard

7.0W (16.7% duty circle) - IR model

20 flashes per minute with 0.5 sec. on time

**Input Voltage:** 120-240 VAC or 24-48 VDC



## Vigilant LED Based ICAO Type B/Type E

Low Intensity (Red) RTO Side Light - Infrared (IR) available

**Effective Intensity:** 32.5 cd

Wattage Range: 1.5-9.0W

Input Voltage: 12-48 VDC, 120-240 VAC, 277 VAC



## Vigilant LED Based ICAO Type B/Type E

Low Intensity (Red) Side Light

**Effective Intensity:** 32.5 cd, 50 cd, 10 cd

Wattage Range: 13-24W

Input Voltage: 12-48 VDC, 120 VAC, 230 VAC

DISCLAIMER. All product information provided is, to the best of Dialight's knowledge, accurate as of the date of publication. When ordering, refer to <a href="www.dialight.com">www.dialight.com</a> for current versions of: (a) relevant product data sheets); (b) Dialight terms and conditions of sale; and, (c) the relevant product warranty. To the extent that any contract is deemed formed between Dialight and the purchaser of Dialight products and/or an end-user, versions of documents available at <a href="www.dialight.com">www.dialight.com</a> as at the date of sale shall be the versions incorporated therein. In the event of any discrepancy between this document or information provided at <a href="www.dialight.com">www.dialight.com</a>, the latter shall prevail.

Notes	

DISCLAIMER. All product information provided is, to the best of Dialight's knowledge, accurate as of the date of publication. When ordering, refer to <a href="www.dialight.com">www.dialight.com</a> for current versions of: (a) relevant product documentation (including the relevant product data sheets); (b) Dialight terms and conditions of sale; and, (c) the relevant product warranty. To the extent that any contract is deemed formed between Dialight and the purchaser of Dialight products and/or an end-user, versions of documents available at <a href="www.dialight.com">www.dialight.com</a> as at the date of sale shall be the versions incorporated therein. In the event of any discrepancy between this document or information provided at <a href="www.dialight.com">www.dialight.com</a>, the latter shall prevail.

Notes	
	_

DISCLAIMER. All product information provided is, to the best of Dialight's knowledge, accurate as of the date of publication. When ordering, refer to <a href="https://www.dialight.com">www.dialight.com</a> for current versions of: (a) relevant product documentation (including the relevant product data sheets); (b) Dialight terms and conditions of sale; and, (c) the relevant product warranty. To the extent that any contract is deemed formed between Dialight and the purchaser of Dialight products and/or an end-user, versions of documents available at <a href="https://www.dialight.com">www.dialight.com</a> as at the date of sale shall be the versions incorporated therein. In the event of any discrepancy between this document or information provided at <a href="https://www.dialight.com">www.dialight.com</a>, the latter shall prevail.

85



#### Australia

#### **Southeast Asia**

#### **EMEA Technical Centre**

#### Middle East

#### **North American HQ**

#### Brazil

WARNING / DISCLAIMERS:
Installation & secondary retention. The use of this product without proper installation (including secondary retention / netting) and periodic inspections, could cause severe injury or death. Dialight recommends that all installations should use secondary retention / netting (appropriate to the installation environment) as applicable. Dialight products are intended for ultimate purchase, installation and operation by knowledgeable persons trained in the functional assessment, installation, use and maintenance of such products and all customers (including but not limited to end customers) are responsible for assessing the suitability of Dialight products for any given installation requirement. It is the exclusive responsibility of the contractor, installer and/or end-user to: (a) determine the suitability of the product is safely installed (with secondary retention / netting as appropriate) and in compliance with all applicable laws and regulations.

\*\*Product specifications & warranties.\*\* All product information provided is, to the best of Dialight's knowledge, accurate as of the date of publication. All values and performance data herein are design or typical values when measured under laboratory conditions. The information herein is subject to change without notice. The products / software detailed herein are subject to applicable warranties and conditions of use/purchase. Unless agreed otherwise in writing by an authorized representative of Dialight, Dialight does not represent that its products are fit for any particular purpose and accepts no liability for the installation and/or unauthorised use of its products. When ordering, refer to \*www.dialight.com\* for current versions of: (a) relevant product documentation (including relevant product data sheets); (b) The explant that any contract is deemed formed between Dialight the purchaser of Dialight products and/or an end-user, versions of documents available at \*www.dialight.com\* as at the date of sale shall be the versions incorpora