

SOLO

Lighting Control and Automation





Switch sorted? Dim it down with SOLO.

Modern rotary dimmer for optimum dimming control. The SOLO LED Dimmer features advanced phase-cut dimming technology and an optimised dimming range for reliable, smooth and precise control of Haneco's dimmable luminaires.

Features

- Suitable for compatible Haneco LED fittings
- Load correction capacitor included for loads < 10W
- Simple 2-wire design for easy installation
- Compatible with standard wall plates & apertures

Product Overview



MAX LOAD WATTAGE	DIMMING METHOD	SAP CODE	PRODUCT CODE
350W	Phase-Cut Dimming	2002358	SOLO350W

SPECIFICATIONS		
Dimming Method:	Phase-Cut Dimming (TE)	
Supply Voltage:	220-240 V, 50 / 60 Hz	
Max. Load Wattage:	350W	
Dimming Range :	2 % to 100 %	
Operating Ambient Temp. :	0 to 40 °C	
Thermal Derating:	-20 to 70 °C	
Weight:	25 g	

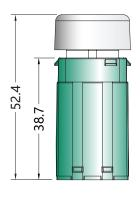
Overcurrent Protection:	Yes
Overvoltage Protection:	Yes
Overtemperature Protection:	Yes
Noise Immunity:	Yes
Retain Dimmer Setting:	Yes
Mechanical Stop:	Yes
Connection Type:	110mm Flying Leads

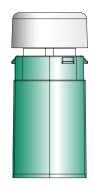
Housing:	Acrylic
Connection Insulation:	PVC
Warranty:	3 yrs

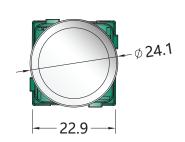
QUICK FACTS

- Trailing edge dimmer suitable for compatible Haneco fittings
- Maximum load 350W (e.g. over twenty LED downlights)
- Compatible with standard wall plates and apertures
- Simple 2 wire design for easy installation

DIMENSIONS (mm)







ACCESSORIES

SOLO-KNOB-WH

White Dimmer Knob For LED **SOLO** Dimmer



SOLO-KNOB-BK Black Dimmer Knob For LED **SOLO Dimmer**



LCC25UF

Load Correction Capacitor 0.33uF/305Vac Capacitance Value



