The SF1EL is a 26 mm wide, surface mounted earth leakage circuit breaker with a switched neutral and an additional 50 cm neutral cable attached. It is applied in commercial and industrial applications.



SF1EL Surface Mount

#### **Features**

- Hydraulic-magnetic technology
- 100% rating capability, independent of ambient temperature
- AS/NZS 3111 and AS/NZS 3190 compliant
- Compact width 26 mm
- Operating voltage 240 V AC single pole
- Immune to pulsating DC load current
- Ratings 6 to 40 A
- Earth leakage sensitivity 10 mA or 30 mA
- Single pole plus switched neutral earth leakage protection
- Additional neutral wire
- Precision tripping characteristics
- Trip indication with mid-trip position
- Reset immediately after overload
- Suitable to use for electrical isolation
- Shell design permits easier installation onto busbar

#### **Applications**

 Mining, heavy industrial and commercial applications requiring high sensitivity earth leakage protection from electrical shock and fire hazards

[H]electric

low voltage

- Telecom / datacom equipment
- Lighting control
- UPS equipment
- Alternative energy equipment
- Mobile power generation equipment
- Railway signalling and infrastructure









## **Technical Data**

Product Type	SF1EL
Approvals	AS/NZS 3111,AS/NZS 3190
Number of Poles	1+N
Standard Ampere Ratings	6, 10, 16, 20, 25, 32, 40 A
Sensitivity	10 mA / 30 mA
Rated Voltage	240 V
Operating Voltage	240 V AC
Rated Interrupting	6 kA

Product Type	SF1EL			
Operating Temperature Range	-40 °C to +85 °C			
Mounting Options	Surface mount			
Time Delay Curves	1, 2, 3			
Endurance	1500 electrical operations (AS/NZS 3111,AS/NZS 3190)			
Dielectric Strength	1480 V (single pole), 50 Hz for one minute after testing			
Weight	400 g per pole (unpacked)			
Humidity	35 to 85% relative			
Altitude	Certification tests done at altitude ≈ 2000 metres.			
Allitude	Will operate at higher altitudes.			
Shock	16 G (IEC 600068-2-27)			
Vibration	2 G (IEC 600068-2-27) (sinusoidal wave)			
Flammability	13 - Ignition does not persist at 850 °C after			
	glow wire is withdrawn with an oxygen index of $\geq 28$			
Toxicity	F1 - Smoke index of $\leq$ 20 which determines the fume class			
Pollution Degree	PD2 - Normally only non-conductive pollution occurs.			
	Temporary conductivity caused by condensation is to be expected.			

Earth Leakage	Wire Size mm <sup>2</sup> (IEC)	Torque (IEC)	Comments
1 <b>+N</b>	0.75 - 35 mm²	2.5 Nm	Pozidriv #2
	0.75 - 55 11111	2.3 19/11	Combi head + Flat

SFI-SERIES-DAT JAN 2017



### **Ordering Information**

#### Example Code: SF1EL-2-40-A---30mA-240V--

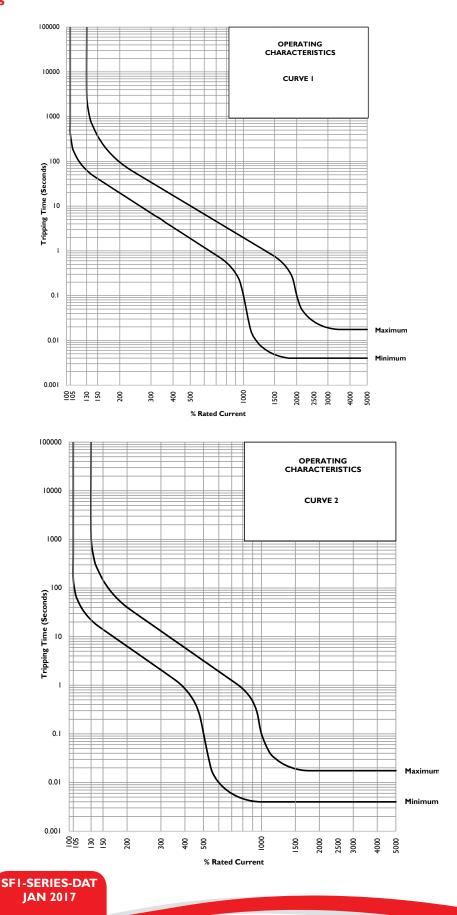
Group	1	2	3	4	5	6	7	8	9	10
Requirement	S Frame	Туре F	1 pole + N	Overload	No auxiliary	Medium delay curve 2	Current rating 40 A	Sensitivity 30 mA	Voltage 240 V AC	No special termination
Long Code	S	F	1	EL	-	2	40A	30mA	240V	-

Group 1:	Code	Description	Comments				
Frame Type	S	26 mm wide earth leakage					
Group 2:	Code	Description	Comments				
Product Type	F	240 V AC, 6 kA					
Group 3:	Code	Description	Comments				
No of Poles	1	Single pole plus switched neutral (1+N)	SF1EL				
Group 4:	Code	Description	Comments				
E-L Type	EL	Overload (auto tripping)	White and green handle C / Orange				
Group 5:	Code	Description	Comments				
Auxiliary / Additional	-	Not applicable	Use this code if no auxiliary used				
Pole	Α	Auxiliary switch					
Group 6: Time Delays	Code	Description					
	1	Long time delay					
	2	Medium time delay					
	3	Short time delay					
Group 7:		Code / Description	Comments				
Current Ratings	6, 10, 16, 20, 25, 32, 40 A		SF1EL Ratings available vary depending on certification * Other ratings are available as special orders. Check availability.				
Group 8:	Code	Description	Comments				
Sensitivity	10mA	10 mA					
	30mA	30 mA					
Group 9: Voltage	Code	Description	Comments				
	240 V	240 V AC					
Group 10:	Code	Description	Comments				
Special Termination	-	No special termination					

## For options not listed, please contact CBI



## **Time Delay Curves**

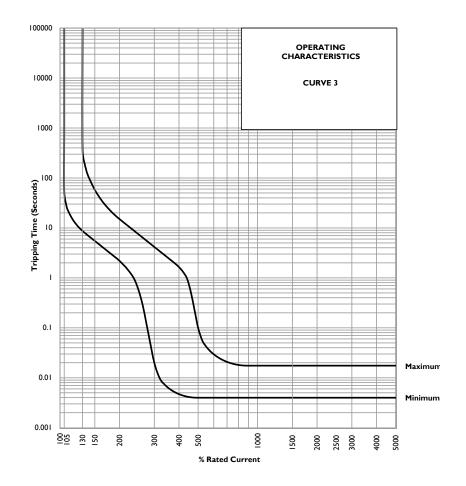


Data Sheet Page 4 of 6

# Hi electric

# SFIEL - Series Earth Leakages

#### **Time Delay Curves**



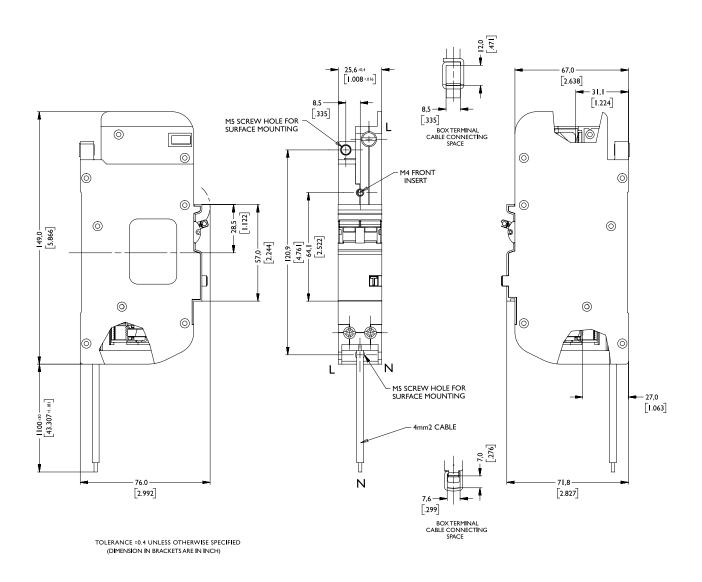
\* The published time delay curves are generated at 30°C ambient temperature with the Circuit Breaker mounted in the up-right position. The "must hold", "must trip" and "instantaneous trip" current values are not affected by temperature, although delay time for the other operating current values may have to be adjusted using the temperature compensation curve which is available on request.

SFI-SERIES-DAT JAN 2017



## QF36 - Series Earth Leakages

#### **Outline Dimensions: Surface Mount**



Please review our Customer Terms and Conditions on www.cbi-lowvoltage.co.za

SFI-SERIES-DAT

JAN 2017

All rights reserved. Unless otherwise indicated, all materials on these pages are copyrighted by CBI (Pty) Ltd. No part of these pages, either text or image may be used for any purpose other than personal use. Therefore, reproduction, modification, storage in a retrieval system or retransmission, in any form or by any means, electronic, mechanical or otherwise, for reasons other than personal use, is strictly prohibited without prior written permission. CBI (Pty) Ltd reserves the right to alter any details of this document without notice and while every effort is made to ensure the accuracy of the content, no warranty is given as to accuracy of this document and no responsibility will be accepted for error or misinterpretation and any resulting loss.

#### **AUSTRALIA**

**CBI-electric: Australia** 27 Wedgewood Rd, Hallam Victoria 3803 Australia Tel: +61 3 8752 9300 Fax: +61 3 9796 5407 Email: <u>sales@cbi-electric.com.au</u> Website: <u>www.cbi-electric.com.au</u>

Data Sheet

Page 6 of 6

#### **SOUTH AFRICA**

**CBI-electric: low voltage** Tripswitch Drive Elandsfontein Gauteng South Africa Tel: +27 11 928 2000 Fax: + 27 11 392 2354 Email: cbi@cbi-electric.com internationalsales@cbi-electric.com Website: www.cbi-lowvoltage.co.za

#### USA

**CBI-electric: North America** 35 E. Uwchlan Ave Suite 328 Exton PA 19341 USA Tel: +1 610 524 9949 Fax: +1 610 524 9945 E-mail: info@cbibreakers.com Website: www.cbibreakers.com

A member of the REUNERT Group