

year warranty

melec.com.au



NOX / 4 Floodlight Range



10-50W with Plug

Product information

NOX V4 small powerful range of utility floodlights
Featuring offset bracket that makes for ease of installation
High efficacy that leads the way in floodlight efficiency.
Generous 7 Year warranty with an M-World 3 Year OSW[†]





OUR MINI-5 RANGE Available in Warm White and White Models with plugs











NOX MINI, 10W

IOX1. 15W

NOX2, 20W

NOX3, 30W

NOX5, 50W

TECHNICAL INFORMATION

| | ML-NOXMINI-V4-WW ML-NOXMINI-V4-W | ML-NOX1-V4-WW ML-NOX1-V4-W | ML-NOX2-V4-WW ML-NOX2-V4-W | ML-NOX3-V4-WW ML-NOX3-V4-W | ML-NOX5-V4-WW ML-NOX5-V4-W |
|-----------------------------|--|--|--|---|--|
| Total Power: | 10W* | 15W* | 20W* | 30W* | 50W* |
| Lumen Output: | WW 1203lm W 1206lm | WW 1823lm W 1910lm | WW 2572lm W 2645lm | WW 4102lm W 4110lm | WW 6400lm W 6484lm |
| Colour Temp: | WW 3000K W 5700K | WW 3000K W 5700K | WW 3000K W 5700K | WW 3000K W 5700K | ww 3000K w 5700K |
| IP Rating: | IP65 | IP65 | IP65 | IP65 | IP65 |
| Impact Rating: | IK10 | IK10 | IK10 | IK10 | IK10 |
| Efficacy: | WW 120lm/W W 120lm/W | WW 122lm/W W 127lm/W | WW 121lm/W W 125lm/W | WW 135lm/W W 136lm/W | WW 131lm/W W 133lm/W |
| CRI: | 70+ | 70+ | 70+ | 70+ | 70+ |
| Beam Angle: | 120° × 90 | 120° × 90 | 120° × 90 | 120° × 90 | 120° × 90 |
| Temp Range: | -20° to +40° | -20° to +40° | -20° to +40° | -20° to +40° | -20° to +40° |
| Dimmable: | No | No | Yes (1-10V min 30%) | Yes (1-10V min 30%) | Yes (1-10V min 30%) |
| Power Supply: | 100 - 277V AC Towin Driver | 100 - 277V AC Towin Driver | 100 - 277V AC Towin Driver | 100-277V AC Towin Dimmable Driver 100-277V AC Towin Dimmable Driver | |
| Average Life: | 50,000 hrs** | 50,000 hrs** | 50,000 hrs** | 50,000 hrs** 50,000 hrs** | |
| Input / Inrush Current : | 0.04A/0.2A | 0.06A/0.25A | 0.08A/0.3A | 0.12A/0.4A | |
| Power Factor | >0.9 | >0.9 | >0.9 | >0.9 | |
| Dimensions: W×H×D: | 148x128x45mm | 148x128x45mm | 216x190x50mm | 216x190x50mm 247x238x52mm | |
| Weight: | 0.56kg | 0.58kg | 1.15kg | 1.16kg | 1.63kg |
| Construction: | ADC12 Aluminium heat sink with Akzo Nobel powder coating & PC lens | ADC12 Aluminium heat sink with Akzo Nobel powder coating & PC lens | ADC12 Aluminium heat sink with Akzo Nobel powder coating & PC lens | ADC12 Aluminium heat sink with Akzo Nobel powder coating & PC lens | ADC12 Aluminium heat sink with Akzo Nobel powder coating & PC lens |
| Kit Includes: | 1 × LED Floodlight 1 × 1m flex + AU plug 1 × User Manual | 1 × LED Floodlight 1 × 1m flex + AU plug 1 × User Manual | 1 × LED Floodlight 1 × 1m flex + AU plug 1 × User Manual | 1 × LED Floodlight 1 × LED Floodlight 1 × IED Floodlight 1 m flex + AU plug 1 × User Manual 1 × User Manual | |

[†]Conditions apply

^{*}Total power consumed including driver

^{**} Average life is calculated on expected average lifespan



The NOX 80W floodlight is our latest development of this iconic LED floodlight range. Featuring an unique offset bracket that makes for ease of installation, super slim body. NOX V4 is the brightest choice by far. Supported by a generous 7 Year Warranty with an M-World 3 Year OSW.

APPLICATIONS

Commercial or industrial applications:

- General area lighting (up to 20m)
- Facade/feature signage
- Car parks













FEATURES

- Aluminum die-cast AkzoNobel performance coated body
- Offset angle bracket
- Fully gasketed lens and driver plate cover to protect against the elements
- Power consumption: 80W
- White and warm white options available
- 1-10V dimming capability
- IP65 and IK10 rated
- 90° and pole and structure right angle bracket and fully adjustable spigot bracket accessories available



COMPLIANCE

SAA, IP65, IK10, C-TICK

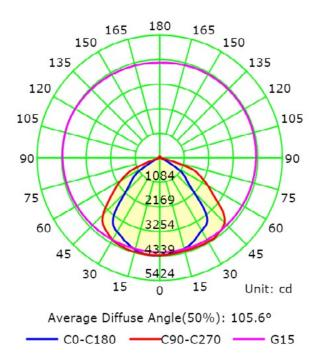
TECHNICAL INFORMATION

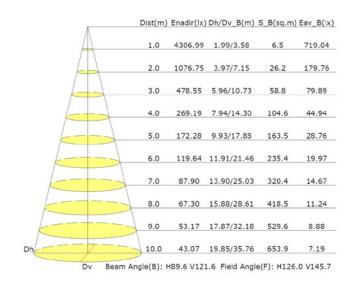
| | ML-NOX8-V4-WW | ML-NOX8-V4-W | | |
|-------------------|--|--------------|--|--|
| Total Power: | 80W | | | |
| Lumen Output: | 11,859lm 11,874lm | | | |
| Colour Temp: | 3000K 5700K | | | |
| IP Rating: | | IP65 | | |
| Efficacy: | 148lm/W | 148lm/W | | |
| CRI: | | 70+ | | |
| Beam Angle: | 12 | 20x90° | | |
| Temp Range: | -20° to +50° | | | |
| Dimmable: | Yes 1-10V | | | |
| Power Supply: | 120-277V AC Towin dimmable driver | | | |
| Average Life: | 50,000 hrs** | | | |
| Inrush Current: | 1.1A | | | |
| Current Draw: | 0.33 A | | | |
| Power Factor: | >0.9 | | | |
| IK Rating | IK10 | | | |
| LM Rating: | L70-LM80 | | | |
| Dimensions WxHxD: | 407x345x85mm | | | |
| Weight: | | 1.44kg | | |
| Warranty: | 7 | 'Years | | |
| Construction: | ADC12 Aluminium heat sink with Akzonobel power coating & PC lens | | | |

^{*}Total power consumed including driver

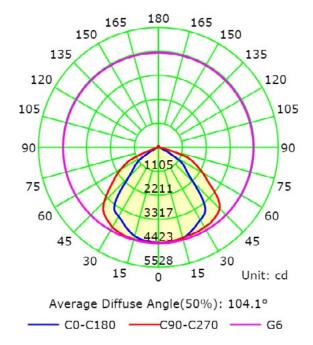
^{**} Average life is calculated on expected average lifespan

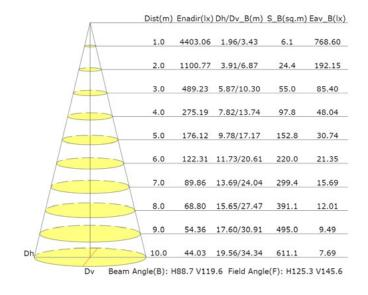
ML-NOX8-V4-W

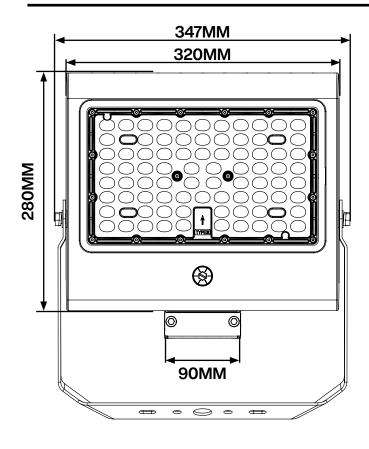


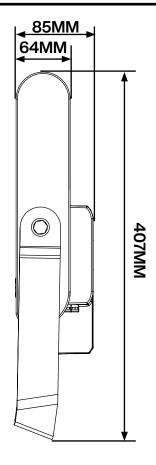


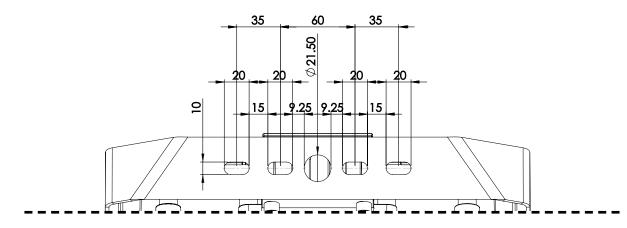
ML-NOX8-V4-WW











50-150W LED FLOODLIGHT

The NOX 50-150W Floodlight is our latest development of this iconic LED floodlight range. Featuring an ultra-efficient offset bracket that installers demand, super slim body, power and lumen output select that provides high efficacy for efficient LED floodlighting that lead the category, NOXV4 is the brightest choice by far. Supported by a generous 7 Year Warranty with an M-World 3 Year OSW

APPLICATIONS

Commercial or industrial applications:

- General area lighting (up to 20m)
- Facade/feature signage
- Car parks















FEATURES

- Aluminum die-cast AkzoNobel performance coated body
- Offset angle bracket
- Fully gasketed lens and driver plate cover to protect against the elements
- Power selectable Max 150W (50W/80W/100W/150W)
- White and warm white options available
- 1-10V dimming capability
- IP65 and IK10 rated
- 90° and pole and structure right angle bracket and fully adjustable spigot bracket accessories available

COMPLIANCE

SAA, IP65, IK10, C-TICK

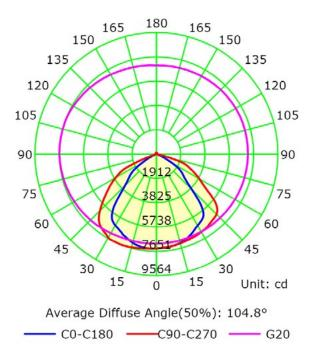
TECHNICAL INFORMATION

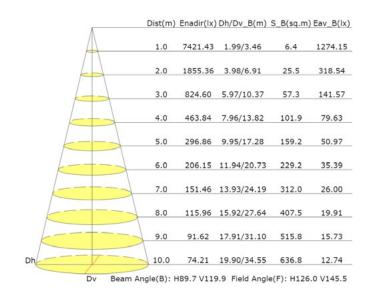
| | ML-NOX5-15-V4-WW | ML-NOX5-15-V4-W | | |
|------------------------------|--|-----------------|--|--|
| Total Power: | MAX 150W (POWER SELECTABLE 50W/80W/100W/150W)* | | | |
| Lumen Output: | 20,403lm 21,284lm | | | |
| Colour Temp: | 3000K 5700K | | | |
| IP Rating: | IP6 | 5 | | |
| Efficacy: | 136lm/W | 142lm/W | | |
| CRI: | >70 |) | | |
| Input current inrush at 240V | 1.8/ | A | | |
| Beam Angle: | 120x90° | | | |
| Temp Range: | -20° to +50° | | | |
| Dimmable: | Yes 1-10V | | | |
| Power Supply: | 120 - 277V AC Towin dimmable driver | | | |
| Average Life: | 50,000 hrs** | | | |
| Inrush Current: | 1.8A | | | |
| Current Draw: | 0.2A - 0.63A | | | |
| Power Factor : | >0.9 | | | |
| IK Rating | IK10 | | | |
| LM Rating | L70-LM80 | | | |
| Dimensions: | 407x347x85mm | | | |
| Weight: | 4.53kg | | | |
| Warranty: | 7 Years | | | |
| Construction: | ADC12 Aluminium heat sink with Akzonobel power coating & PC lens | | | |

^{*}Total power consumed including driver

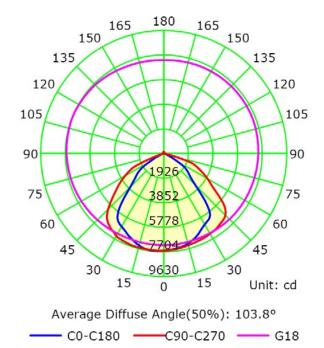
^{**} Average life is calculated on expected average lifespan

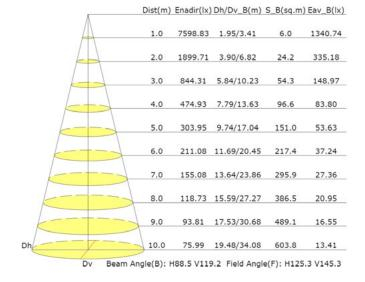
ML-NOX5-15-V4-W

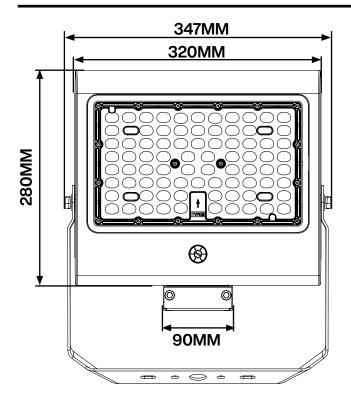


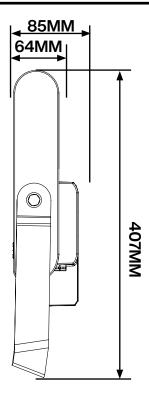


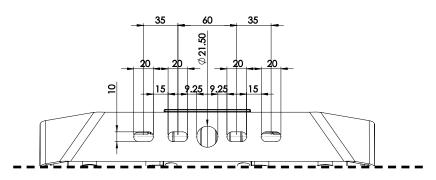
ML-NOX5-15-V4-WW











POWER OUTPUT CHART

| WATTAGE 150W | | | | |
|--------------|-----------|-------------------|--|--|
| MODEL | POWER (W) | LUMEN OUTPUT (Im) | | |
| 150W 3000K | 140 | 20403 | | |
| 150W 5700K | 142 | 21284 | | |
| 100W 3000K | 96 | 14952 | | |
| 100W 5700K | 102 | 16309 | | |
| 80W 3000K | 77 | 12381 | | |
| 80W 5700K | 82 | 13540 | | |
| 50W 3000K | 48 | 8122 | | |
| 50W 5700K | 53 | 9072 | | |

NOX 15-30

150-300W LED FLOODLIGHT

The NOX 150-300W Floodlight is our latest development of this iconic LED floodlight range. Featuring an ultra-efficient offset bracket that installers demand, super slim body, power and lumen output select that provides high efficacy for efficient LED floodlighting that lead the category, NOXV4 is the brightest choice by far. Supported by a generous 7 Year Warranty with an M-World 3 Year OSW

APPLICATIONS

Commercial or sporting & Industrial applications:

- General area lighting (up to 30m)
- Facade/feature signage
- Car parks















FEATURES

- Aluminum die-cast AkzoNobel performance coated body
- Offset angle bracket
- Fully gasketed lens and driver plate cover to protect against the
- Power selectable Max 300W (150W/200W/240W/300W)
- White and warm white options available
- 1-10V dimming capability
- IP65 and IK10 rated
- 90° and pole and structure right angle bracket and fully adjustable spigot bracket accessories available

COMPLIANCE

SAA,IP65, IK10, C-TICK

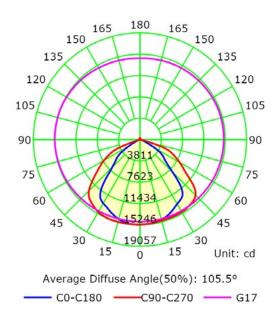
TECHNICAL INFORMATION

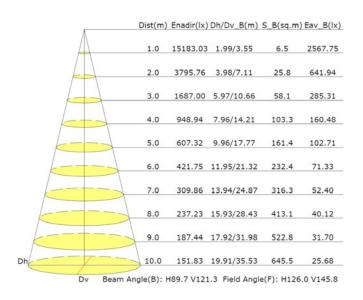
| | ML-NOX15-30-V4-WW | ML-NOX15-30-V4-W | | | |
|-----------------|--|------------------|--|--|--|
| Total Power: | MAX 300W (POWER SELECTABLE 150W/200W/240W/300W)* | | | | |
| Lumen Output: | 41,582lm 42,332lm | | | | |
| Colour Temp: | 3000K 5700K | | | | |
| IP Rating: | IP6 | 65 | | | |
| Efficacy: | 138lm/W | 141lm/W | | | |
| CRI: | >7 | 70 | | | |
| Frequency | 50/6 | OHz | | | |
| Beam Angle: | 120x | (90° | | | |
| Temp Range: | -20° to +50° | | | | |
| Dimmable: | Yes 1-10V | | | | |
| Power Supply: | 120 - 277V AC Towin dimmable driver | | | | |
| Average Life: | 50,000 hrs** | | | | |
| Inrush Current: | 3.5A | | | | |
| Current Draw: | 0.63A - 1.25A | | | | |
| Power Factor : | >0.9 | | | | |
| IK Rating | IK10 | | | | |
| LM Rating | L70-LM80 | | | | |
| Dimensions: | 594x357x95mm | | | | |
| Weight: | 7.4 | kg | | | |
| Warranty: | 7 Years | | | | |
| Construction: | ADC12 Aluminium heat sink with Akzonobel power coating & PC lens | | | | |

^{*}Total power consumed including driver

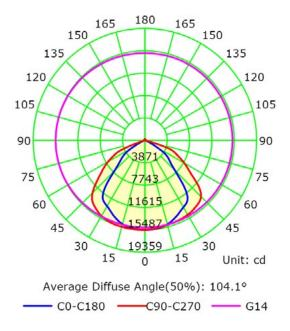
^{**} Average life is calculated on expected average lifespan

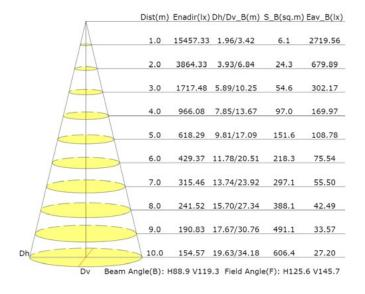
ML-NOX15-30-V4-W

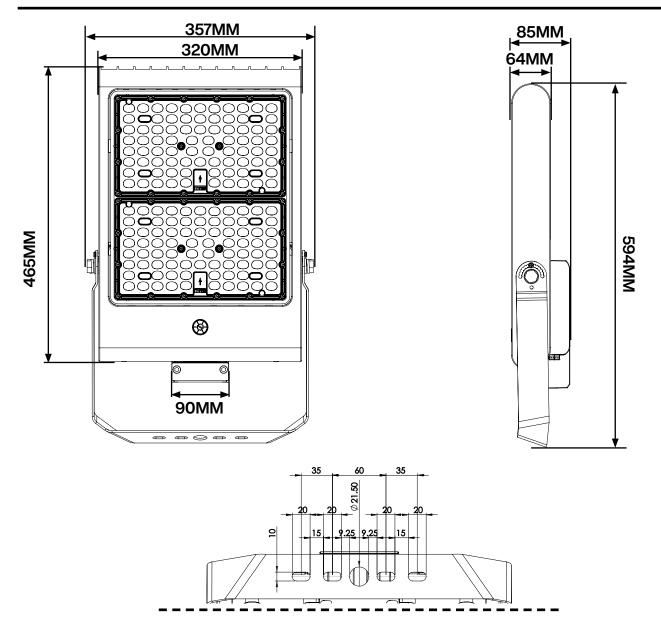




ML-NOX15-30-V4-WW







POWER OUTPUT CHART

| WATTAGE 300W | | | | |
|--------------|-----------|-------------------|--|--|
| MODEL | POWER (W) | LUMEN OUTPUT (Im) | | |
| 300W 3000K | 282 | 41582 | | |
| 300W 5700K | 282 | 42332 | | |
| 240W 3000K | 244 | 36993 | | |
| 240W 5700K | 244 | 37635 | | |
| 200W 3000K | 202 | 31600 | | |
| 200W 5700K | 202 | 32043 | | |
| 150W 3000K | 153 | 24753 | | |
| 150W 5700K | 153 | 25108 | | |

X130-6

300-600W LED FLOODLIGHT

The NOX 300-600W Floodlight is our latest development of this iconic LED floodlight range. Featuring an ultra-efficient offset bracket that installers demand, super slim body, power and lumen output select that provides high efficacy for efficient LED floodlighting that lead the category, NOX V4 is the brightest choice by far. Supported by an M-Elec 7year warranty with an M-World 3 Year OSW.

APPLICATIONS

Commercial or Sporting & Industrial applications:

- General area lighting (up to 50m)
- Sports field lighting
- Facade/feature signage
- Car parks

















FEATURES

- Aluminum die-cast AkzoNobel performance coated body
- Offset angle bracket
- Fully gasketed lens and driver plate cover to protect against the elements
- Power selectable Max 600W (300W/400W/500W/600W)
- White and warm white options available
- 1-10V dimming capability
- IP65 and IK10 rated
- 90° and pole and structure right angle bracket and fully adjustable spigot Bracket accessories available

COMPLIANCE

SAA, IP65, IK10, C-TICK

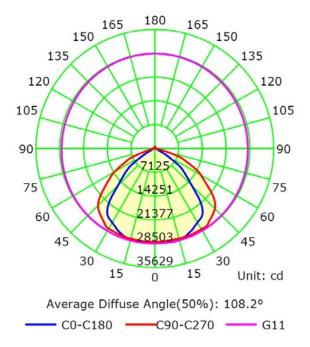
TECHNICAL INFORMATION

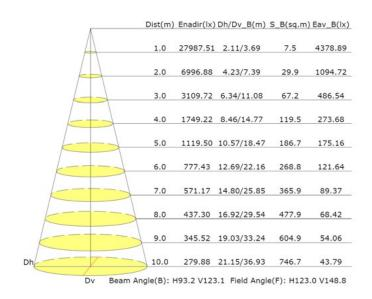
| | ML-NOX30-60-V4-WW | ML-NOX30-60-V4-W | | |
|-----------------|--|------------------|--|--|
| Total Power: | MAX 600W (POWER SELECTABLE 300W/400W/500W/600W)* | | | |
| Lumen Output: | 79,637lm 80,763lm | | | |
| Colour Temp: | 3000K 5700K | | | |
| IP Rating: | IF | P65 | | |
| Efficacy: | 133lm/W | 135lm/W | | |
| CRI: | > | -70 | | |
| Frequency | 50/ | 60Hz | | |
| Beam Angle: | 120x90° | | | |
| Temp Range: | -20° to +40° | | | |
| Dimmable: | Yes 1-10V | | | |
| Power Supply: | 120-277V AC Towin dimmable driver | | | |
| Average Life: | 50,000 hrs** | | | |
| Inrush Current: | 7.0A | | | |
| Current Draw : | 1.25A - 2.5A | | | |
| Power Factor : | >0.9 | | | |
| IK Rating | IK10 | | | |
| LM Rating | L70-LM80 | | | |
| Dimensions: | 739x357x136mm | | | |
| Weight: | 11. | 4kg | | |
| Warranty: | 7 Years | | | |
| Construction: | ADC12 Aluminium heat sink with Akzonobel power coating & PC lens | | | |

^{*}Total power consumed including driver

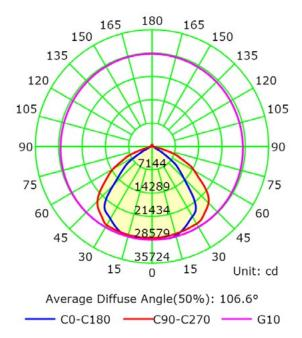
^{**} Average life is calculated on expected average lifespan

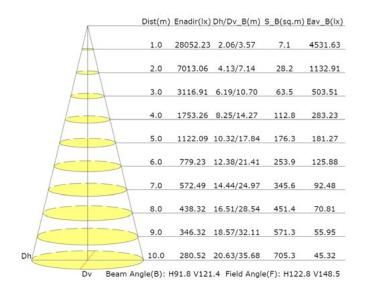
ML-NOX30-60-V4-W

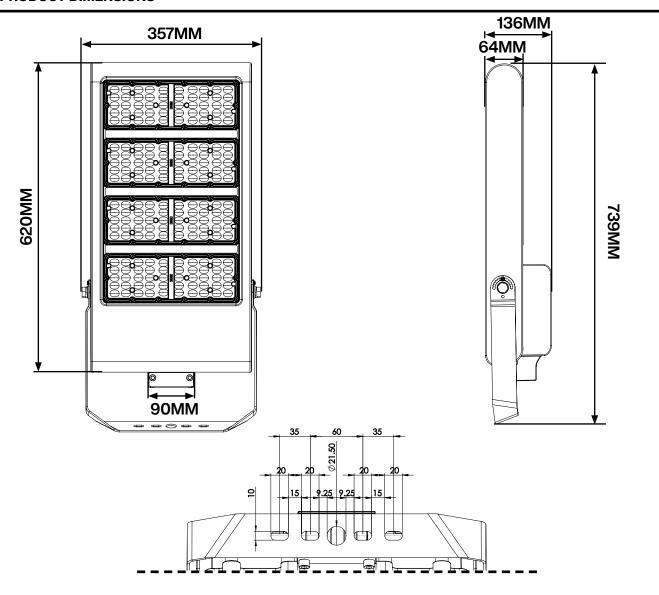




ML-NOX30-60-V4-WW







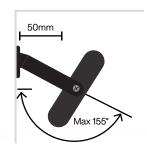
POWER OUTPUT CHART

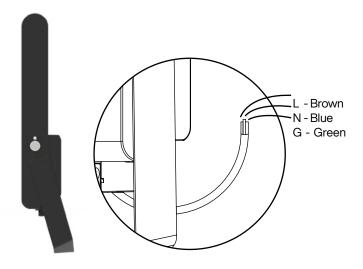
| WATTAGE 600W | | | | |
|--------------|-----------|-------------------|--|--|
| MODEL | POWER (W) | LUMEN OUTPUT (Im) | | |
| 600W 3000K | 584 | 79637 | | |
| 600W 5700K | 581 | 80763 | | |
| 500W 3000K | 498 | 70939 | | |
| 500W 5700K | 493 | 70476 | | |
| 400W 3000K | 401 | 58911 | | |
| 400W 5700K | 393 | 58070 | | |
| 300W 3000K | 303 | 46810 | | |
| 300W 5700K | 299 | 45644 | | |

INSTALLATION GUIDE

- 1. Do not remove any part of the fitting.
- Install fitting using correct equipment and components (e.g.. Expansion bolts for masonry)
- Connect wires using M-Elec's newest junction box Noxbox™ (to be purchased separately) or other suitable enclosure.





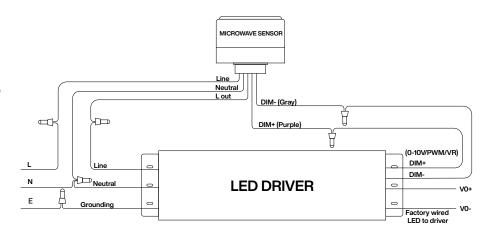


DIMMING CONNECTIONS

Please note: Do not connect anything other than a 1-10V dimmer or control system or the warranty will be void.

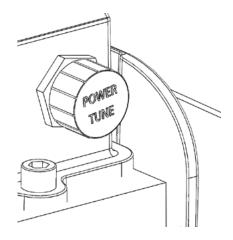
- 1. Open the back of the light fitting.
- Safely locate the purple (+) and grey (-) 1-10V dimming cables. Connect to your 1-10V dimming system.
- 3. Ensure you use suitable sealant/glands to keep the IP rating.
- Refit the back plate and ensure all seals are secure. Water penetration from a failure to seal the fitting properly will not be covered under warranty.

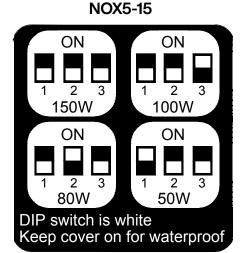
For 1-10V dimming disconnect the purple and grey leads from the DIP switch & connect to 1-10V circuit

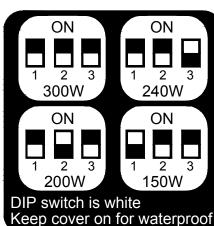


To select the power wattage ensure power is off prior to adjusting.

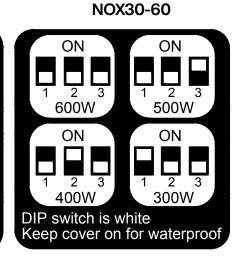
- Unscrew the knob cap before using the selectable power function.
- 2. Select the wattage by toggling the DIP switch 1, 2, 3 to select the corresponding power.
- 3. Screw the cap on after selection.







NOX15-30



PLEASE NOTE

- · Read instructions carefully before attempting to install the fitting. Retain this guide for future reference
- Disconnect power before installing or servicing
- This fitting is for outdoor use and should not be used in areas with limited ventilation or high ambient temperatures
- Do not extend low voltage cables from the output of power supply
- All components must not be mechanically stressed
- Be careful not to damage or destroy conductive paths on the circuit board
- Follow all relevant electrical and safety standards (including AS3000)
- Correct electrical polarity must be observed as the wrong polarity may destroy the product and is not covered under warranty
- Damage by corrosion will not be honoured as a material defect claim. It is the user's responsibility to provide suitable protection against corrosive agents such as moisture, condensation and other harmful elements



MOUNTING ARM ML-NOXV4BKT (SUITS NOX8, NOX5-15, NOX15-30 NOX30-60)



POLE MOUNT BRACKET ML-NOXV4-SPBKT (SUITS NOX8, NOX5-15, NOX15-30 NOX30-60)



MICROWAVE SENSOR ML-HB-MSC1 (SUITS NOX8, NOX5-15, NOX15-30 NOX30-60)





PE CELL ML-PEC-1 / ML-PEC-1-BL (SUITS NOX8, NOX5-15, NOX15-30 NOX30-60)



HALF SHROUD (REVERSIBLE) ML-NOXV4-HS-8-15 (SUITS NOX8, NOX5-15)



FULL SHROUD ML-NOXV4-FS-8-15 (SUITS NOX8, NOX5-15)



HALF SHROUD (REVERSIBLE) ML-NOXV4-HS-15-30 (SUITS NOX15-30)



FULL SHROUD ML-NOXV4-FS-15-30 (SUITS NOX15-30)



| WO. | 0 | | | (C) | () | | 000 | | |
|-----|-----|---|-----|-----|-----|-----|-----|---|-----|
| TO | (0) | 0 | 0 | (3) | 0 | 0 | 0 | 0 | (0) |
| 00 | (0) | Ö | 100 | 0 | (0) | 00 | 0 | 0 | (0) |
| (3) | (0) | 0 | 0 | (0) | 0 | (0) | O. | 0 | (0) |
| 0 | 00 | 0 | (C) | 0 | (3) | 0 | 00 | 0 | (0) |

TYPE 3 LENS
ML-NOXV4-T3-8-30
(SUITS NOX8, NOW5-15, NOX15-30)
ML-NOXV4-T3-60
(SUITS NOX30-60)
ML-NOXV4-T3-8-30
(SUITS NOX8, NOW5-15, NOX15-30)



WALL MOUNT BRACKET ML-NOXV4ADJBK-WM (SUITS NOX8, NOX5-15, NOX15-30 NOX30-60)



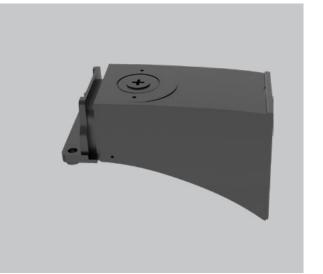
WALL MOUNT SPIGOT BRACKET ML-NOXV4SPBKT-WM (SUITS NOX8, NOX5-15, NOX15-30 NOX30-60)

Bracket Guide

ML-NOXV4BKT

Compatible with:

- NOX8
- NOX5-15
- NOX15-30
- NOX30-60

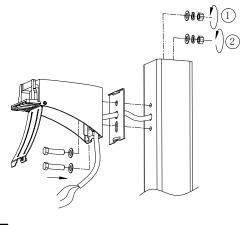


FLAT SURFACE BRACKET INSTALLATION - ML-NOXV4BKT

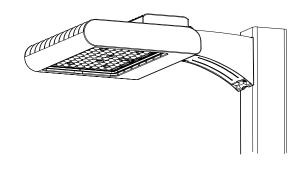
Α

(Ø76.2/101.6/127/152.4mm) 3"/4"/5"/6" 60-120mm

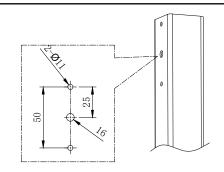
C



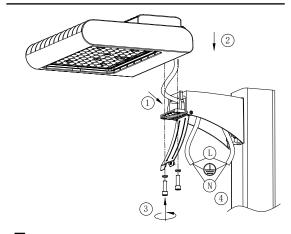
E



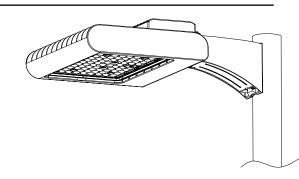
В



D



F



Bracket Guide

ML-NOXV4SPBKT

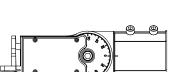
Compatible with:

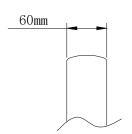
- NOX8
- NOX5-15
- NOX15-30
- NOX30-60



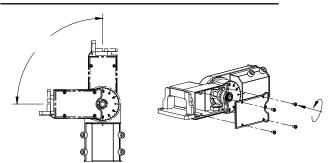
SPIGOT POLE MOUNT ADAPTER INSTALLATION - ML-NOXV4SPBKT



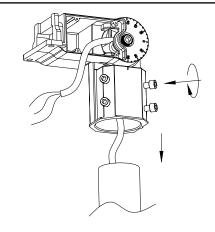




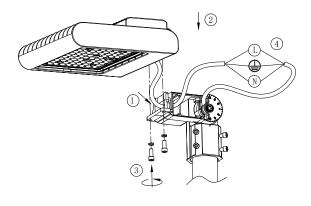




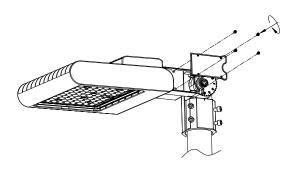
C



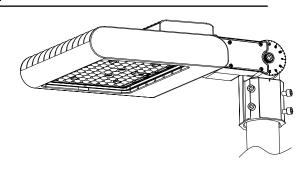
D



E



F



Bracket Guide

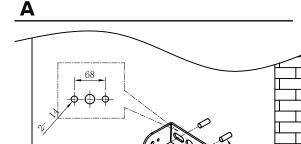
ML-NOXV4ADJBKT-WM

Compatible with:

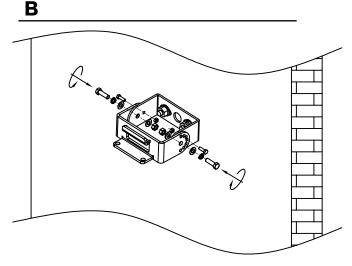
- NOX8
- NOX5-15
- NOX15-30
- NOX30-60



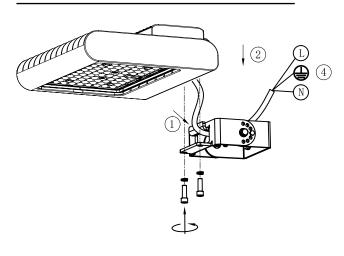
FLAT SURFACE BRACKET INSTALLATION - ML-NOXV4ADJBKT-WM

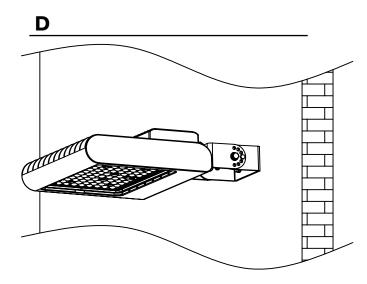












Bracket Guide

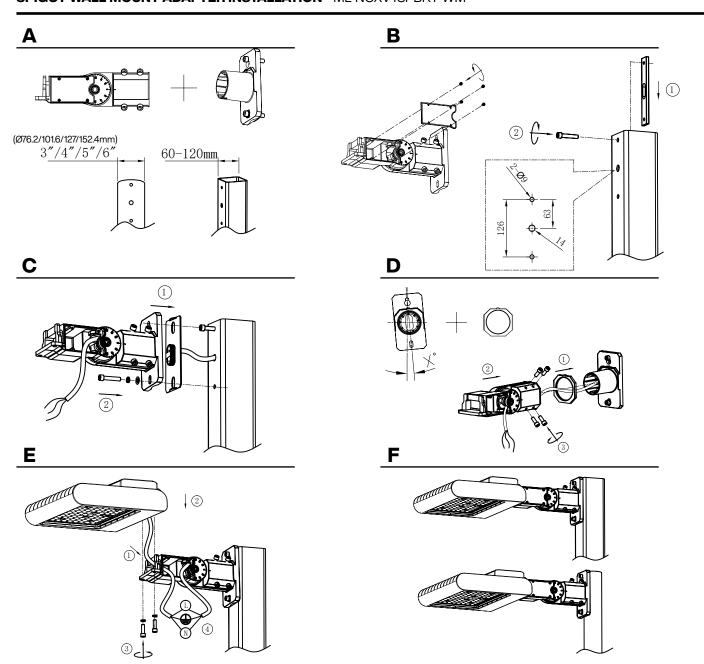
ML-NOXV4SPBKT-WM

Compatible with:

- NOX8
- NOX5-15
- NOX15-30
- NOX30-60



SPIGOT WALL MOUNT ADAPTER INSTALLATION - ML-NOXV4SPBKT-WM




Shroud Guide

ML-NOXV4-HS & FS

Compatible with:

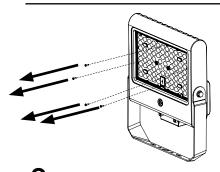
- NOX8
- NOX5-15
- NOX15-30



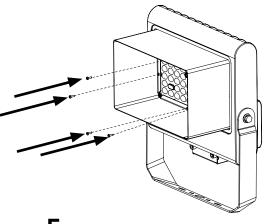


SHROUD INSTALLATION - ML-NOXV4-HS-8-15, ML-NOXV4-FS-8-15, ML-NOXV4-HS-15-30, ML-NOXV4-FS-15-30

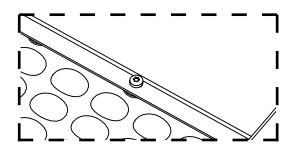




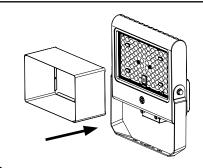
C

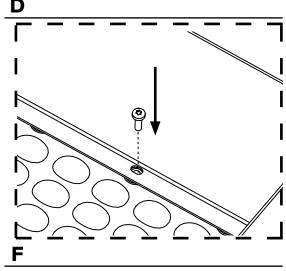


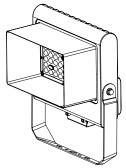
E



В









Sensor guide

ML-PEC-1 / ML-PEC-1-BL

Compatible with:

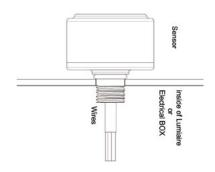
- NOX8
- NOX5-15
- NOX15-30

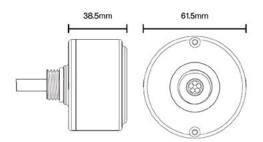


PE CELL INSTALLATION - ML-PEC-1/ML-PEC-1-BL

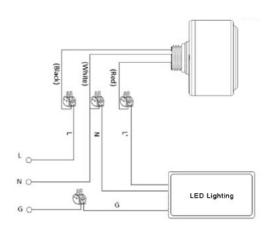
INSTALLATION GUIDE

- 1. Remove the hex screw on the bottom face of the fitting
- 2. Remove the driver box on the back of the fitting
- 3. Screw the sensor into the new exposed hole in the face ensuring that it is a tight fit to be weather proof
- 4. Wire it onto the backside according to the wiring diagram below
- 5. Ensure that the seals are all in place to ensure IP rating is maintained, fix the wiring plate back in place or reattach the driver box





WIRING DIAGRAM



SPECIFICATIONS

| Input voltage | 100-277V AC 50/60Hz 120V AC 50/60Hz 5A LED Driver 277V AC 50/60Hz 3A LED Driver |
|-----------------------|--|
| Rated load | 120V AC 50/60Hz 800w standard ballast/tungsten 277V AC 50/60 Hz 1200W standard balalst/tungsten |
| Power | 0.5W Max |
| Turn on brightness | 30-60Lux |
| Turn off brightness | 100-150Lux |
| Operating temperature | -35° to 60° |
| IP rating | IP65 |

Sensor and remote guide

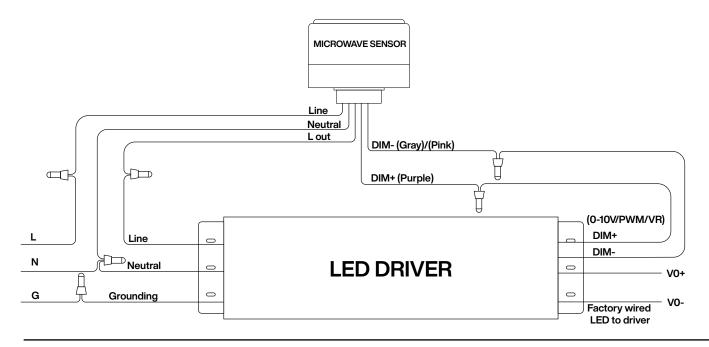
ML-HB-MSC1

Compatible with:

- NOX8
- NOX5-15
- NOX15-30
- NOX30-60



| Input voltage: | 100-277VAC 50/60Hz |
|------------------------|--|
| Detection area: | Max 10m installation heights. Max 16m coverage areas |
| Hold time: | 5s / 2min / 5min |
| Sensor principle: | Microwave motion detector |
| Microwave frequency: | 5.8G±75MHz,ISM wave band |
| Turn on brightness: | 30-60Lux (Reference value) |
| Turn off brightness: | 100-150Lux (Reference value) |
| Detection angle: | 150°(wall installation), 360°(Ceiling installation) |
| Motion detection: | 0.5~3m/s |
| Operating temperature: | -35°C~60°C |
| IP Rating: | IP65 |



50% ((A))

(A)

CC

5min

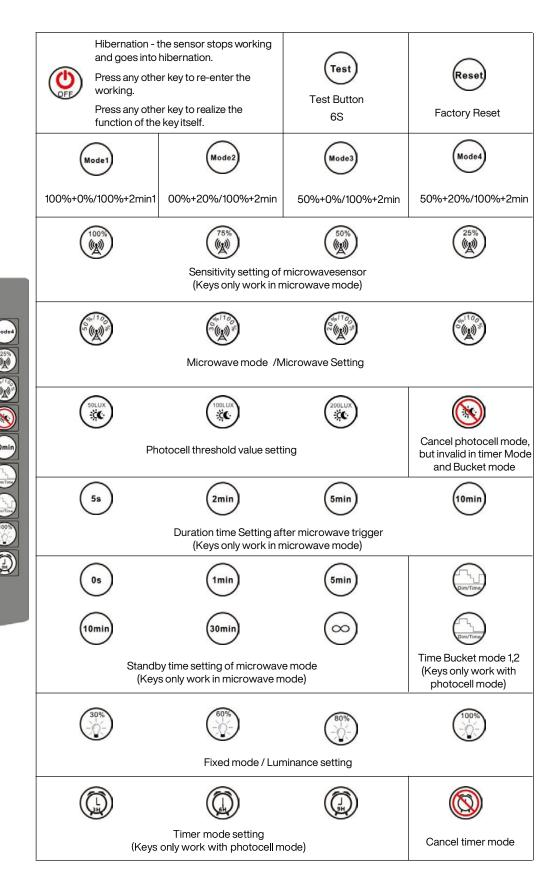
5min

 ∞

ML-HB-MSC-1

CC

2min











Sensor sensitivity:

- 1. Key- The Max detection distance of microwave sensor is 15M.
- 2. Key- The Max detection distance of microwave sensor is 11M.
- 3. Key- The Max detection distance of microwave sensor is 7M.
- 4. Key- The Max detection distance of microwave sensor is 3.5M.

Duration time:

1.5S 5S key-lasting time

2. 2min 2min key-lasting time

3.5min 5min key-lasting time

4. 10min 10min key-lasting time









Microwave mode:

1.No Motion was detected continuously, the light will turn off after the duration time(5S/2min/5min/10min), and the light will remain 100% luminance if motion is detected.

2.No motion detected continuously, the light luminance will drop to 20% after the

duration time (5S/2min/5min/10min), and the light will remain 100% luminance if motion is detected.

3.No motion detected continuously, the light luminance will drop to 30% after the

duration time (5S/2min/5min/10min), and the light will remain 100% luminance if motion is detected.

4.No motion detected continuously, the light luminance will drop to 50% after the

duration time (5S/2min/5min/10min), and the light will remain 100% luminance if motion is detected.





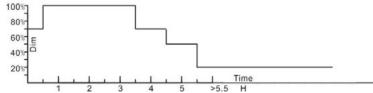






- 1.The light stays at 30% luminance
- 2. The light stays at 60% luminance
- 3. The light stays at 80% luminance
- 4. The light stays at 100% luminance





Time Bucket mode 1:

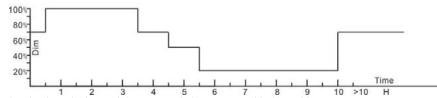
The luminance of the light changes with the time bucket. The internal timer starts timing or reset with the ambient

The luminance is 70% in 0.5H, 0.5H-3.5H is 100%, 3.5H-4.5H is 70%, 4.5H-5.5H is 50%. Then turn off the light when the luminance

is 20% until the environment is bright.

luminance under working conditions.





Time Bucket mode 2:

The luminance of the light changes with the time bucket. The internal timer starts timing or reset with the ambient

luminance under working conditions.

The luminance is 70% in 0.5H, 0.5H-3.5H is 100%, 3.5H-4.5H is 70%, 4.5H-5.5H is 50%, 5.5H-10H is 20%. Then turn off the light when the luminance is 70% until the environment is bright.







Timing mode:

- 1. The internal timer starts timing or reset with the ambient luminance under working conditions, Turn off the lights after 3H
- 2. The internal timer starts timing or reset with the ambient luminance under working conditions, Turn off the lights after 6H
- 3. The internal timer starts timing or reset with the ambient luminance under working conditions, Turn off the lights after 9H



Cancel timing mode:

Timing mode 3H / 6H / 9H Failure.



Test button:

TEST-Press the button, the red indicator light is on, keep 10% brightness for 1S then entering the induction state, after sense the movement of the object, the light brightness turn to 100%. After testing for 6S, the test mode is automatically exited, and the red indicator light is off.







Photocell mode:

- 1. Set the photocell threshold value ambient luminance is about 50Lux.
- 2. Set the photocell threshold value ambient luminance is about 100Lux.
- 3. Set the photocell threshold value ambient luminance is about 200Lux.

When ambient luminance is below the threshold, the product enters working state, and run according to the setting mode. When ambient luminance is over the threshold, infrared ray in the environment reaches the inherent threshold of the product, the product enter non-working state, the light is off.



Turn off Photocell mode:

1.Photocell mode 50Lux /100Lux /200Lux is failure, The change of ambient luminance has no effect on the working state of the controller.

Stand-by time:

1. 0S OS key-Set standby time as 0S

3. 5min 5min key-Set standby time as 5Min4. 10min 10min key- Set standby time as 10Min

5. 30min 30min key-Set standby time as 30Min

Standby mode only be activated in microwave mode with 20%-100% 30%-100% 50%-100%

For example, when the microwave mode is 20% - 100%, no motion state is detected continuously, and the holding time is up to (5S / 2min / 5min)The brightness of the light will be reduced to 20%, and no motion state is detected continuously. When the standby time is up (0s / 1min / 5min / 10min / 30min), the light will be turned off. If motion state is detected, the light will maintain 100% brightness.



6. Cancel the standby mode

For example microwave mode 20%-100% No motion detected continuously, the light luminance will drop to 20% after the duration time (5S/2min/5min), and the light will remain 100% luminance if motion is detected.



factory reset:

- 1. The operation of remote has memory function resume to default setting
- 1. Factory default mode is 2min 0%-100% 100% 50LUX Cancel timing mode Cancel the standby mode
- 2.Time Bucket mode/fixed mode/microwave mode can only be activated in one mode at the same time.
- 3.Time Bucket mode, Timer mode can only work in photocell mode and in outdoor environments with alternating light and dark.



FREE ONSITE WARRANTY FOR 3 YEARS INCLUDES PARTS & LABOUR

In conjunction with your standard product warranty

