





## **ANALOGUE DIMMER SDA450U/LED**

Multi-function analogue dimmer with soft start technology, optimised for LED loads

## **Application**

Residential and commercial lighting control requirements

# **Design Specifications**

- Multi-function trailing-edge analogue lighting load dimmer,
  with soft start technology
- 240V, maximum load up to 400W LED, minimum 2W, no neutral required, supplementary ON/OFF switch control required.
- Fits most popular switch plates, including the comprehensive range of PIXIE AMBIENCE electrical (switch plate) accessories
- Designed with over-heating protection, compliant with AS/NZS 60669 2.1
- Adjustable minimum DIM mech setting, utilizing the (manual) DIM dial rotation setting. For lighting loads with selectable half power options, always DIM using 100% selected power.
- Designed with thermal wind-back for overload and over-temperature protection

## **Performance**

- Dimmable YES
- Dimmer Type **Trailing edge**











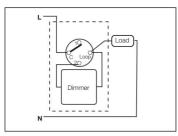
# **Technical Specification**

Product	Model No.	Input Voltage (V/AC)	Dimmable	Dim (mm)	Body Colour
R JAM	SDA450U/LED	240	YES	53(L) × 23(W) × 23(H)	GREEN

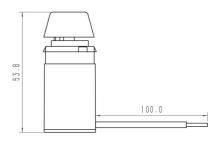
Due to continued product and technology enhancements, data sourced from sal.net.au shall not form part of any contract and or technical performance guarantee unless expressly confirmed in writing by SAL at the time of order. Products are sold in accordance with SAL Terms and Conditions of sale and all images shown are for illustration purposes only and may vary from the actual colour or finish. Unless specifically stated, all IP ratings nominated for Interior products are from "below the ceiling".

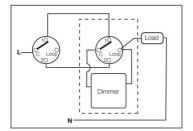
## **Dimensions**

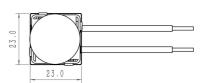
### One-way or two-way operation wiring diagram















For more information please scan me





